

PREFACE

The Nevada Department of Motor Vehicles has prepared this guide to assist the off-highway vehicle industry when conducting business with the Department. It was created as an informational and instructional reference, and attention to the detailed information and examples will ensure proper completion of forms required to register and/or title off-highway vehicles in the State of Nevada.

Familiarity by the off-highway vehicle industry with the occupational licensing information and compliance with the licensing requirements will ensure that the business records on file with the Department are accurate and that they reflect the correct status of a business license. An off-highway vehicle industry occupational license is considered a privileged license. The business principal is responsible for compliance with all requirements pertaining to the documents submitted to the Department.

Questions regarding issuance of Off-Highway Vehicle Registration or Titles may be directed to:

Nevada Department of Motor Vehicles OHV Unit 555 Wright Way Carson City, NV 89711 (775) 684-4381 (775) 684-4369 (FAX)

Most of the forms are available on the DMV website at https://dmv.nv.gov/olbl.htm.

REVISED JULY 2022 i

CONTENTS

SECTION 1 - GENERAL INFORMATION	4
Guidelines	5
Vehicle Identification Number/Product Identification Number Information	6
Notaries Public	7
Transmittals to the Department	7
Section 2 - Ownership Documents and Forms	9
Manufacturer's Certificate of Origin	10
Nevada Certificate of Title	15
Off-Highway Vehicle Erasure Affidavit	33
Duplicate Certificate of Title for an Off-Highway Vehicle	35
Off-Highway Vehicle Lost Title Affidavit	39
Off-Highway Vehicle Inspection Certificate	41
Title Fees	44
Section 3 - Completing OHV Documents	45
Off-Highway Vehicle Dealer's Report of Sale	46
Application for OHV Registration Decal	53
Application for Duplicate Off-Highway Vehicle Registration Decal	70
Application for Off-Highway Vehicle Registration Renewal	73
Lease Terminations	76
Lease Assumptions	76
Selling Governmental Agency Vehicles	77
Off-Highway Vehicle Bill of Sale	78
Lien Release/Satisfaction of Lien	81
Affidavit for Transfer for Estates Under \$25,000	83
Off-Highway Vehicle One and the Same Affidavit	86
Off-Highway Vehicle Repossession Affidavit	88
Trusts	92
Off-Highway Vehicle Power of Attorney	94
Off-Highway Vehicle Transfer on Death	97
Foreign and Gray Market Vehicles	99

Canadian Vehicles	100
U.S. Government Contact Information	101
Change of Address Notification	104
Registration Decal Fees	107
Sales Tax	107
Movement Permits and Dealer Placards	107
SECTION 4 - FINANCIAL INSTITUTION INFORMATION	108
Recording a Lien	109
Section 5 - Records Section	111
Accessing Off-Highway Vehicle Registration and Title Information	112
SECTION 6 - OCCUPATIONAL AND BUSINESS LICENSING	115
Vehicle Industry Licensing	116
Being Contacted by the Department	117
Business Information	117
Application for Business License	120
Licensing Requirements	121
Bond Requirements for Business License	133
Temporary Location License	139
Licensing of an Additional Location	144
Change of Business Principal Information	144
Adding a Business Principal	144
Removing a Business Principal	145
Change of Business Address	145
Renewal of Business License	146
Going Out of Business	147
Report of Sale Extension Form	149
Authorizing an Employee to Conduct Business with the Department	150
Occupational Salesperson Licensing	153
Fees	153
Section 7 - GLOSSARY/INDEX	158

SECTION 1 - GENERAL INFORMATION

Guidelines

- Always type or print in black or dark blue ink.
- Owner's full legal name and address information must be recorded on registration and title documents exactly as it reads on the owner's driver's license.
- Ensure the Vehicle Identification Number (VIN), year, make, registered owner and legal owner information are consistent on all documents.
- Signatures must always be handwritten, unless waived by the Department because the submittal is done by electronic means. A printed release will not be accepted unless accompanied by a notarized or witnessed statement (from the person in question) stating the signature is a legal signature.
- Do not use correction fluid or correction tape.
- Do not alter any information on the documents.
- A release should be the same as it appears on title documents, i.e., Elizabeth should sign as Elizabeth.
- All documents must be originals, unless certified to be true copies of the original documents.
- Off-highway vehicle transactions cannot be completed at Department of Motor Vehicles offices. All forms and fees (if any) must be taken to a licensed Nevada off-highway vehicle dealer or mailed to the Department of Motor Vehicles at:

Nevada Department of Motor Vehicles OHV Unit 555 Wright Way Carson City, NV 89711

• The Off-Highway Vehicle Section of the Department of Motor Vehicles can be reached by phone at (775) 684-4381 or by fax at (775) 684-4369.

Vehicle Identification Number/Product Identification Number Information

For many years, some manufacturers of off-highway vehicles sold in the United States used a Vehicle Identification Number (VIN) to identify and describe off-highway vehicles in the same manner as vehicles manufactured for use on highways. In 2005, this practice was ended because it was decided a VIN should be reserved only for vehicles manufactured for use on highways. Many manufacturers have since implemented the use of a Product Identification Number (PIN) to identify and describe OHVs. However, this practice is limited in its use and many manufacturers are not conforming to any set standard for vehicle identification.

For the purpose of this manual, the unique number assigned to an off-highway vehicle by the manufacturer or the Department shall be referred to as the Vehicle Identification Number (VIN).

Variations exist in the location of a VIN and in the systems used for a VIN; they may vary by year of manufacture and between manufacturers.

A VIN should always be verified by a physical inspection of the off-highway vehicle.

Importance of Accuracy

The Department of Motor Vehicles uses the VIN as the primary identifier for entry and retrieval of records. It is therefore critical that all documents are completed using the correct VIN.

TO AVOID ERRORS:

- Use the entire VIN at all times.
- Ensure the VIN is entered or recorded accurately. It is best to use block letters.
- If the VIN is handwritten, try to avoid the following most common errors:

Letter	May be mistaken for:
В	13 or 8
D	0
G	6 or C
J	T or I or 5
R	K
S	5
Υ	4 or H
Z	2 or 7 on a line

Notaries Public

A licensed Nevada off-highway vehicle dealer's signature is not required to be acknowledged by a Notary Public on documents the dealer must file with the Department, except in regard to deposit in lieu of a bond. Nevada Revised Statutes (NRS) 490.430.

If a document must be notarized, the provisions of NRS 240.010 through 240.150 must be followed.

A Notary Public may not perform any act authorized by NRS 240.065 if he or she:

- 1. Executed or is named in the instrument acknowledged or sworn to;
- 2. Will receive directly from a transaction relating to the instrument any commission, fee, advantage, right, title or interest, property or other consideration in excess of the authorized fees; or
- 3. Is related to the person whose signature is to be acknowledged or sworn to as a spouse, sibling, or lineal ancestor or descendant.

Transmittals to the Department

(Only applicable to Nevada Licensed Off-Highway Vehicle Dealers)

Nevada licensed off-highway vehicle dealers must include two copies of the transmittal form when mailing title documents to the Department. Both copies of the transmittal form will be date stamped upon receipt; one form will be returned to the submitting business and the second retained by the Department for its records.

The transmittal form must be completed in full and must identify the name and address of the business.

The transmittal form should also be used when resubmitting title documents that were returned by the Department for correction or because of the need for additional information. In cases where title documents are resubmitted, write "RESUBMITTAL" in red across the top of the transmittal form, and include any correspondence provided by the Department. Re-submittals will take priority in processing.

Please note the Department does not supply the transmittal form. However, the sample form details the information that must be provided when submitting title documents to the Department.

12	11	10	9	8	7	6	5	4	ω	2	_	No	Date of Transmittal:	Company Na
												Customer	nsmittal:	Company Name, Address and Telephone
												≤N		
												Year	Ву:	
												Make		
												Legal Owner		
												Owner		

SECTION 2 - OWNERSHIP DOCUMENTS AND FORMS

Manufacturer's Certificate of Origin

Manufacturer's Certificate of Origin/Statement of Origin (MCO/MSO) means a document similar to a certificate of title or certificate of ownership issued by a manufacturer that must be completed and executed by the seller of a new off-highway vehicle when the off-highway vehicle is sold or leased for a fixed period of more than 31 days for the first time.

The MCO/MSO must be assigned by the manufacturer to the dealer, and properly reassigned by the dealer to the purchaser of the off-highway vehicle.

The MCO/MSO is a secure document, which means there are security features contained on it that prevent erasing, altering, or unauthorized reproduction.

Security features may include:

- Intaglio printing: a printing process where an engraved plate meets the paper under extremely high pressure forcing the paper into the incisions below the surface of the plate.
- High-resolution printing: a printing process that achieves excellent art clarity and detail quality approaching that of the intaglio process.
- Security paper: paper containing a security watermark and/or a security thread. The paper may have been chemically treated to detect chemical alterations.
- Erasure-sensitive background inks: a process whereby the text is printed in a dark color ink over a fine line erasure-sensitive prismatic ink tint.

Manufacturer's Certificate of Origin (Front)

The MCO/MSO contains the following:

- 1. Date: The date the MCO/MSO was completed by the manufacturer.
- 2. Description of Off-Highway Vehicle: Must be completed by the manufacturer.
- 3. Dealer or Distributor: The name of the dealer or distributor the off-highway vehicle was initially delivered to.
- 4. Issuing Manufacturer's Information: The name and address of the manufacturer and the original signature of the manufacturer's authorized representative.

		ORIGIN FOR A VEH	ICLE
		- 5	່ ດ 💆 📝 ີ
	PE	3LARIS	
4		INDUSTRIES IN	
DATE			INVOICE NO.
1 05/21/10 VEHICLE IDENTII	FICATION NO.	MODEL YEAR	703905 MAKE
2 4XAZN85A3A	A011456	2 2010	2 POLARIS
2 ATV-10 SPN	1 XP 850, GRN	LENGTH 1	SHIPPING WEIGHT
H.P.(S.A.E.)	G.V.W.R. NO.C	YLS. SERIES OR MODE	. 101
ENGINE SIZE	ENGINE SERIAL NO.	2 A10ZN85AX ENGINE MODEL	
I, the undersigned author	orized representative of the co	8 2 1203751 OFF-ROAD USE ON Ompany, firm or corporation na	med below, hereby certify that
THIS ATV IS	INTENDED FOR	8 2 1203751 OFF-ROAD USE ON ompany, firm or corporation naid company, firm or corporation	LY. med below, hereby certify that n and is transferred on the abo
THIS ATV IS	orized representative of the collabove is the property of the saice Number indicated to the fo	8 2 1203751 OFF-ROAD USE ON ompany, firm or corporation naid company, firm or corporation	med below, hereby certify that
THIS ATV IS I, the undersigned authorized rescribed a date and under the Invo	orized representative of the collabove is the property of the saice Number indicated to the fo	8 2 1203751 OFF-ROAD USE ON ompany, firm or corporation naid company, firm or corporation	med below, hereby certify that
THIS ATV IS I, the undersigned authorized rescribed a date and under the Invo	orized representative of the collabove is the property of the saice Number indicated to the fo	8 2 1203751 OFF-ROAD USE ON ompany, firm or corporation naid company, firm or corporation	med below, hereby certify that
THIS ATV IS I, the undersigned authorized rescribed a date and under the Invo	orized representative of the collabove is the property of the saice Number indicated to the fo	8 2 1203751 OFF-ROAD USE ON ompany, firm or corporation naid company, firm or corporation	med below, hereby certify that
THIS ATV IS I, the undersigned authorized vehicle described a date and under the Involvament of DISTRIBUTOR,	orized representative of the collabove is the property of the saice Number indicated to the for DEALER, ETC.	8 2 1203751 OFF-ROAD USE ON ompany, firm or corporation naid company, firm or corporatio ollowing distributor or dealer.	med below, hereby certify that n and is transferred on the abo
THIS ATV IS I, the undersigned authorized vehicle described a date and under the Involvament of DISTRIBUTOR,	orized representative of the collabove is the property of the saice Number indicated to the for DEALER, ETC.	8 2 1203751 OFF-ROAD USE ON ompany, firm or corporation naid company, firm or corporatio collowing distributor or dealer.	med below, hereby certify that n and is transferred on the abo
THIS ATV IS I, the undersigned authorized vehicle described a date and under the Involvament of DISTRIBUTOR,	orized representative of the collabove is the property of the saice Number indicated to the for DEALER, ETC.	8 2 1203751 OFF-ROAD USE ON ompany, firm or corporation naid company, firm or corporatio collowing distributor or dealer.	med below, hereby certify that n and is transferred on the abo
THIS ATV IS I, the undersigned authorized vehicle described a date and under the Involvament of DISTRIBUTOR,	orized representative of the collabove is the property of the saice Number indicated to the for DEALER, ETC.	8 2 1203751 OFF-ROAD USE ON ompany, firm or corporation naid company, firm or corporation ollowing distributor or dealer. POLARIS INC.	med below, hereby certify that n and is transferred on the about t
THIS ATV IS I, the undersigned authorized vehicle described a date and under the Involvament of DISTRIBUTOR,	orized representative of the control bove is the property of the salice Number indicated to the for DEALER, ETC. this was the first transfer of salice August 1.	8 2 1203751 OFF-ROAD USE ON ompany, firm or corporation naid company, firm or corporatio collowing distributor or dealer.	med below, hereby certify that in and is transferred on the about

Manufacturer's Certificate of Origin

(Back)

- 1. Name and Address: The full legal name and address of the purchaser.
- 2. Odometer Reading: Not required for an OHV.
- 3. Name of Dealership: The name of the off-highway vehicle dealer.
- 4. Signature: The signature of the authorized off-highway vehicle dealer representative.
- 5. Notarization: Not required to be completed in Nevada.
- 6. Odometer Disclosure: Not required for an OHV.
- 7. Lienholder: The name and address of the lienholder, if applicable. If there is no lienholder, "None" must appear in this section.

Note: A Manufacturer's Certificate of Origin is invalid if it has been altered in any manner. The reassignments can only be completed between off-highway vehicle dealers. If the off-highway vehicle is sold to an individual, the ownership paperwork must be submitted to the Department of Motor Vehicles.

	Each undersigned seler certiles to the best of his knowledge, information and belief under penelty of law that the vehicle is new and has not been registered in this or any state at the time of delivery and the vehicle is not subject to any security interests other than those described herein and warrant tille to the vehicle. FOR VALUE RECEIVED I TRANSFER THE VEHICLE DESCRIBED ON THE FACE OF THIS CERTIFICATE TO
45	NAME OF PURCHASER(S)
N-DEALER NUMBER 1	ADORESS (1)
중로	I certify to the best of my knowledge that the adometer reading is
MENTIN W	DEALER NAME OF DEALERSHOP DEALER'S LICENSE HARBER Being day sworn upon onth says that the statements set
1 25 76 1	forth are true and correct, Subscribed and sworn to me
DISTRIE	State of
C &	County ofNotery Public USE NOTAREATION ONLY IF REQUIRED IN TITLING JURISDICTION
E ~	NAME OF PURCHASER(S)
N.DEALER NIMBER 2	ADDRESS
9 3	I cartify to the best of my knowledge that the adometer reading is
1 22 1	DEAL ED.
GNMENT	DEALERS NAME OF DEALERSHIP DEALERS LICENSE NAMEER Boing day sworn upon oath says that the statements set forth are true and correct. Subscribed and sworn to me
DISTRIE	County of
- 4	USE NOTARIZATION ONLY IF REQUIRED IN TITLING JURISDICTION
E 2	NAME OF PURCHASER(S)
N. OEALER NUMBER 3	ADDRESS
N-OE	I certify to the best of my knowledge that the adometer reading is
CH	DEALER BY:
THIBUTION	forth are true and correct. Subscribed and swom to me
DIST	State of
23	USE NOTARIZATION ONLY IF REQUIRED IN TITLING JURISDICTION
æ **	NAME OF PURCHASER(S)
N-DEALER NUMBER 4	ADDRESS
A P	I certify to the best of my knowledge that the adometer reading is No Tenths
SE I	DEALER BY:
DISTRIBUTION-	DEALER'S LICENSE NAMER Being diffy sworm upon cells says that the statements set forth are true and correct. Subscribed and sworm to me
100	State of
AS	County of Notary Public
	Federal law requires you to state the adometer miseage in connection with the transfer of ownership. Failure to complete or providing a failse statement may
w	result in fines and or imprisonment. I carrify to the best of my knowledge that the adometer reading is the actual mileage of the vehicle unless one of the following statements is checked, Odometer
5.	Reading No Tenths. The mileage stated is in excess of its mechanical limits. The odometer reading is not the actual mileage. WARNING COOMETER DISCREPANCY
SAL	Signature of Selects)
ER DISCLOSURE RETAIL SALE	Printed Name(s) of Seller(s) Dealer's No. Being duly sworn upon ceth says that the statements set
RET	Signature of Purchaser(s)
OBE	Printed Name(s) of Purchaser(s)Notary Public
00	Company Name (If Applicable) State of
°	Address of Purchaser(s) County of
	USE NOTARIZATION ONLY IF REQUIRED IN TITLING JURISDICTION
E .	1st len in favor of
LIENMOLDER	whose address is
Ī	2nd lien an favor of
=	whose address is

Nevada Certificate of Title

The Department previously issued Certificates of Title for off-highway vehicles; however, on August 15, 2005, the Department ceased that practice. It was determined only vehicles meeting the definition outlined in NRS 482.135 would be titled through the Department of Motor Vehicles, as no statutory authority existed for the Department to issue titles for off-highway vehicles. With the passage of SB 394 during the 2009 legislative session, statutory authority was established (NRS 490.082) that will allow the Department to issue Certificates of Title for off-highway vehicles.

There are currently several valid styles of Nevada Certificates of Title in circulation for off-highway vehicles. Form RD-2 or VP-2 was used for titles issued prior to 2012 and form OHV-009 is used for titles issued after July 1, 2012. For the purpose of this guide, RD-2 Revision 1/06, and OHV-009 Revisions 11/11 and 2021 will be addressed.

The registered owner or seller must sign the Certificate of Title exactly as the name appears on the face of the Certificate of Title:

- If there is more than one registered owner or seller, joined by "and," the signature of each registered owner or seller is required.
- If there is more than one registered owner or seller, joined by "and/or" or "or," only one of the owner or seller's signatures is required.
- If there is more than one registered owner or seller, not joined by "and" or "and/or" or "or" the signature of each registered owner or seller is required. The Department considers no name indicator as "and" in these cases.
- If the owner or seller information is in the name of a business, the name of the business must appear along with the signature of an authorized business representative.
- Buyer information must be completed indicating exactly how the new Certificate of Title is to read, and it must show the buyer's full legal name.

Notice of Release of Liability / Nevada Certificate of Title for an Off-Highway Vehicle (Form OHV-009) Revision 2021 (Front)

"Notice of Release of Liability"

This portion of the title should be completed and returned to the Nevada DMV by the seller within 10 days of the sale of the OHV. Only the original Notice of Release of Liability removed from the Certificate of Title of the OHV being sold will be accepted.

1. Buyer's Information: The name, address, and driver's license or identification card number of the individual that purchased the OHV.

Note:

- If the buyer does not have a Nevada driver's license or identification card, "No Nevada DL or ID" should be printed in the driver's license/identification card information area.
- Do not enter or use the buyer's social security number.
- 2. Seller's Information: The name, address, and driver's license or identification card number of the individual that sold the OHV.

Note:

- If the seller does not have a Nevada driver's license or identification card, "No Nevada DL or ID" should be printed in the driver's license/identification card information area.
- Do not enter or use the seller's social security number.
- 3. Signature of Seller: Signature of the seller and the date of transaction.
- 4. Vehicle Information: The off-highway vehicle identification number, year, make, model, and off-highway vehicle body type.
- 5. Title Number: The number assigned at the time the title is created.

"Certificate of Title for an Off-Highway Vehicle"

- 6. Vehicle Information: The off-highway vehicle identification number, year, make, model, and off-highway vehicle body type.
- 7. Title Number: The number assigned at the time the title is created.
- 8. Date Issued: The date the title was issued.
- 9. Fuel Type: The type of fuel the off-highway vehicle uses.
- 10. Brands: The description of an off-highway vehicle. When more than one brand applies, those brands will be listed:
 - Not Street Legal
 - Total Loss

- 11. Owner(s) Name and Address: The name and address of the person or persons the Certificate of Title is issued to.
- 12. Lienholder(s) Name and Address: The name and address of the legal owner of the off-highway vehicle who holds the security interest if different from number 11.
- 13. Lienholder(s) Release: All Nevada Certificates of Title that show a lienholder require a release of lien to transfer ownership. The lienholder or authorized agent of the lienholder must complete this section. The signature of the lienholder or the authorized agent and the date of the signature are required to complete the release. If the lienholder is a business, the business name must appear along with the signature of an authorized representative of the business.
- 14. Full Legal Name and Address of Buyer(s): Record the registered owner's full legal name exactly as it appears on the customer's driver's license, identification card, or business license. This is the name that will be recorded on the off-highway vehicle Certificate of Title when created. Customers purchasing an off- highway vehicle(s) for a business are not required to present their business license.

Note:

- If the registration is to read "doing business as" enter "DBA" preceding the business name.
- If the off-highway vehicle is leased, the words "Lessee" and "Lessor" must be included prior to the full legal name.
- If there is more than one Lessee, separate the Lessees with a semi-colon ";"
- 15. Nevada Driver's License, Identification Card Number, or FEIN for businesses: Enter the number based on the document presented during the purchase transaction. The DMV will use these numbers to ensure the full legal name of the owner is placed on the title.

Note:

- If the customer does not have a Nevada driver's license or identification card, "No Nevada DL or ID" must be printed in the owner's information area.
- Customers purchasing an off-highway vehicle(s) for a business that does not have a FEIN (Federal Employer Identification Number), enter "No FEIN."
- Do not enter or use the customer's social security number.
- 16. And/Or: If the title is in more than one name, the appropriate box must be marked to indicate "and" or "or." Using "and" will require all persons on the title to sign the title to release interest in the off-highway vehicle. "OR" will allow for one person to sign the title to release interest in the off-highway vehicle, if there are two or more recorded owners.
- 17. Signature and Printed Name of the Seller(s)/Agent/Dealership.
- 18. DMV issued Off-Highway Vehicle Dealer's License Number.
- 19. Date of Sale: The actual date ownership of the off-highway vehicle was transferred.
- 20. Signature and Printed Full Legal Name of the Buyer(s).

21. The address the Certificate of Title will be mailed to.

Note: Any alteration or erasure voids a Nevada Certificate of Title. The control number in the lower right-hand corner of the Certificate of Title is not the title number. The Department uses this number internally

			Nevada Drive	er's License Number	or identification Number.	-
Silvess		Ctr		State	Zip Code	-
inted Full Legal Name of Seller		-	Newacie Drive	er's License Number	or Identification Number	-
35ess		City		State	Jip Code	-
gnature of Setter				Land	Data of Transportan	-
IN OHVTESTVINGOVOID	YEAR 2012	VMK	VEHMODEL:	Zirisi.		
WHILE BOOM	THENA		12 1113			
BODY		UMVOID		■阿莉拉		
V.V.		ATE (OF NEVAL			
CERTIFICATI	E OF TIT	LE FO	R AN OFF	-HIGHW	AY VEHICLE	4
WH OHVTESTVINOOVDID	2012	VMK	VEHMODEL	BODA ADACTE BUDA	TITLENUMVOID	
DATE ISSUED	AGL TYP		(BRANCS			
7/11/2012 -	FUEL		BRAND1 VOID BRAND2 VOID		BRAND3 VOID FILLER BRAND4 VOID FILLER	
OWNER(S) NAME AND A	DDRESS			A		
TITLE OWNER NAME ONE F	ILLER FILLER		/		COMB TYPE 1 COMB TWO FILL	
TITLE OWNER NAME TWO F	The state of the s				COMB THREE FIL	
TITLE OWNER NAME FOUR					COMB FOUR FILL COMB FIVE FILL	
TITLE OWNER NAME FIVE F OWNER ADDRESS 1 FILLER		REILLERE	LLER	MILE CHANGE	COMD FIVE FILE	
OWNER CITY FILLER, NV 12	2345-67890		11/			
LIENHOLDER(S) NAME A LIENHOLDER NAME ONE FI			ED			
LIEN ADDRESS 1 FILLER FIL LIENHOLDER CITY FILL, NV	LER FILLER F					
		N THE VEH	HICLE DESCRIBE	D ON THIS TI	TLE IS HEREBY RELEASED):
			Y			
GNATURE OF AUTHORIZE	THE PERSON NAMED IN	DATE	-	*******	E OR COMPANY STAMP	
io undersigned hereby certifies the puni	or descriped in the	THE ME DOWN T	handlerred to the followin	rg buyen(s):	□ AND	
Inted Full Legal Name of Buyer	3		Nevada Drivi	er's License Numbe	r or Identification Number	
$ \rho$ λ	V/~					
Inted Pull Legal Name of Stries	7		Mesada Drive	er's Licenso Numbe	e or Ideatification Number	
					100000	
ISTRONO CONTRACTOR OF THE PROPERTY OF THE PROP		Giy		State	Zig Code	
gnature of Sprier/sysAgents/Dealership				Printed Name of Sets	rrissUAgents/Designerijo	1
afer's License Number	bve	of Sule	AT			
prefere of Super OCORDING TO THE RECORDS O			The state of the s	Printed Full Legal Nor	tie of Buyer	-
ERSON NAMED HEREON IS THE IBJECT TO LIEN AS SHOWN.					4.	
			CONT	ROL NUMBER	4	
	083	3962	(This is No	OT A TITLE NUMBER		
6V 0004 (R ew 20021)	1			~		S
	ALTERATIO	N OR ER	ASURE VOIDS	THIS TITLE	≀''y \' '	1

Nevada Certificate of Title for an Off-Highway Vehicle (Form OHV-009) Revision 2021 (Back)

- Dealer Only First Reassignment of Title: To be completed only by an off-highway vehicle dealer upon the first reassignment of the Certificate of Title. The off-highway vehicle dealer's business name and business license number must be recorded, and the reassignment must be completed in the same manner as the assignment on the front of the Certificate of Title.
- Dealer Only Second Reassignment of Title: To be completed only by an off-highway vehicle dealer upon the second reassignment of the Certificate of Title. The offhighway vehicle dealer's business name and business license number must be recorded, and the reassignment must be completed in the same manner as the assignment on the front of the Certificate of Title.
- 3. Dealer Only Third Reassignment of Title: To be completed only by an off-highway vehicle dealer upon the third reassignment of the Certificate of Title. The off-highway vehicle dealer's business name and business license number must be recorded, and the reassignment must be completed in the same manner as the assignment on the front of the Certificate of Title.
- 4. Dealer Only Fourth Reassignment of Title: To be completed only by an off-highway vehicle dealer upon the fourth reassignment of the Certificate of Title. The off-highway vehicle dealer's business name and business license number must be recorded, and the reassignment must be completed in the same manner as the assignment on the front of the Certificate of Title.
- 5. Lienholder to be recorded: This section must be completed.
 - If the new Certificate of Title is to reflect a security interest in the vehicle the lienholder's name, address, and Nevada Electronic Lien Title (ELT) number must be recorded.
 - Except for persons who are not normally engaged in the business or practice of financing vehicles, all lienholders shall use the electronic lien system to process all notifications and releases of security interests through electronic batch file transfers.
 - If there is no lienholder, "None" must be recorded in this section.

Note: Any alteration or erasure voids a Nevada Certificate of Title. The reassignment on the front of the title (beginning on item 14 on the front of the title) must be completed before the Dealer Only First Reassignment of Title is completed.

NOTICE OF RELEASE OF LIABILITY

DO NOT DETACH THIS NOTICE UNTIL THE OHV IS SOLD

- . This form is to be used to release liability only for the OHV described on the attached title.
- . This form will not transfer ownership of the OHV. Transfer of ownership occurs when the new owner applies for a transfer by submitting the properly endorsed Certificate of Title.

 If the information provided in this form is illegible or incomplete, the records of the DMV will not be updated,
- and your liability will not have been released.

 Please remember to sign and date the notice.
- Mail the completed notice to:
 ATTN OHV SECTION

Nevada Department of Motor Vehicles 555 Wright Way Carson City NV, 89711

2	The undersigned hereby certifies the vehicle de	escribed in this title has bee	n transferred to the following buy	yer(s):	
	Printed Full Legal Name of Buyer	Navaria Desa	r's License Number or Identification Nu		ANE
2					UH
N.C	Printed Full Legal Name of Buyer	Nevada Drive	r's License Number or Identification Nu	mber	
DEALERS ONLY	Address Gty	State	Zip Code		
DE	Signature of Seller(s)/Agent/Dealership	Printed I Dealer's License Nu	Name of Seller(s)/Agent/Dealership mber Date of	Sale	
	Signature of Buyer	Printed	ull Legal Name of Buyer		
	The undersigned hereby certifies the vehicle de	escribed in this title has bee	n transferred to the following buy	yer(a):	
	Printed Full Legal Name of Buyer	Nevada Driv	r's License Number or Identification Nu	mber D	ANE
			r's License Number or Identification Nu		- 70
ONLY	Printed Full Legal Name of Buyer Address City	State State	Zip Code	meer	
DEALERS ON IS	Address Vity		Zip Gode		
ě.	Signature of Seller(s)/Agent/Dealership	Printed	Name of Seller(a)/Agent/Dealership	-	-
		Dealer's License Nu	mber Date of	Sale	
	Signature of Buyer	Printed	ull Legal Name of Buyer		
	The undersigned hereby certifies the vehicle de	escribed in this title has bee	n transferred to the following but	yer(s):	
				- 0	ANE
	Printed Full Legal Name of Buyer	Nevada Drivi	r's License Number or Identification Nu	mber 🗆	OR
2	Printed Full Legal Name of Buyer	Neveds Drive	r's License Number or Identification Nu	mber	
DESCRIBISONLY	Address City	State	Zip Code		
1	Signature of Seller(s)/Agent/Dealetship	None	Name of Seller(s)/Agent/Dealership		
	agrada o arratorgua arratorp		mber Date of	Sale	-
	Signature of Buyer	Printed	ull Legal Name of Buyer		
•	The undersigned hereby certifies the vehicle de	escribed in this title has bee	n transferred to the following but	yer(a):	
0			r's License Number or Identification Nu	p	ANI
	Printed Full Legal Name of Buyer				UH
N.	Printed Full Legal Name of Buyer		r's License Number or Identification Nu	mber	
DEALERSONEY	Address City	State	Zip Code		
DEALERSONS	Signature of Seller(s)/Agent/Dealership	Printed Dealer's License Nu	Name of Selfar(a)/Agent/Dealership mberDate of	Sale	
	Signature of Buyer	Printed	Full Legal Name of Buyer		
		HOLDER TO BE RECORDED			
_	Printed Full Legal Name of Lienholder	(8 no literholder write "NONE	7		
LEN	Address. Street	City	Salv Ze	Code	
		Cel		CARREL TO SERVICE STATE OF THE	
	FEIN / ELT Number				

Notice of Release of Liability / Nevada Certificate of Title for an Off-HighwayVehicle (Form OHV-009) Revision 11/11 (Front)

"Notice of Release of Liability"

This portion of the title should be completed and returned to the Nevada DMV by the seller within 10 days of the sale of the OHV. Only the original Notice of Release of Liability removed from the Certificate of Title of the OHV being sold will be accepted.

1. Buyer's Information: The name, address, and driver's license or identification card number of the individual that purchased the OHV.

Note:

- If the buyer does not have a Nevada driver's license or identification card, "No Nevada DL or ID" should be printed in the driver's license/identification card information area.
- Do not enter or use the buyer's social security number.
- 2. Seller's Information: The name, address, and driver's license or identification card number of the individual that sold the OHV.

Note:

- If the seller does not have a Nevada driver's license or identification card, "No Nevada DL or ID" should be printed in the driver's license/identification card information area.
- Do not enter or use the seller's social security number.
- 3. Signature of Seller: Signature of the seller and the date of transaction.
- 4. Vehicle Information: The off-highway vehicle identification number, year, make, model, and off-highway vehicle body type.
- 5. Title Number: The number assigned at the time the title is created.

"Certificate of Title for an Off-Highway Vehicle"

- 6. Vehicle Information: The off-highway vehicle identification number, year, make, model, and off-highway vehicle body type.
- 7. Title Number: The number assigned at the time the title is created.
- 8. Date Issued: The date the title was issued.
- 9. Fuel Type: The type of fuel the off-highway vehicle uses.
- 10. Brands: The description of an off-highway vehicle. When more than one brand applies, those brands will be listed:
 - Not Street Legal
 - Total Loss

- 11. Owner(s) Name and Address: The name and address of the person or persons the Certificate of Title is issued to.
- 12. Lienholder(s) Name and Address: The name and address of the legal owner of the off-highway vehicle who holds the security interest if different from number 11.
- 13. Lienholder(s) Release: All Nevada Certificates of Title that show a lienholder require a release of lien to transfer ownership. The lienholder or authorized agent of the lienholder must complete this section. The signature of the lienholder or the authorized agent and the date of the signature are required to complete the release. If the lienholder is a business, the business name must appear along with the signature of an authorized representative of the business.
- 14. Full Legal Name and Address of Buyer(s): Record the registered owner's full legal name exactly as it appears on the customer's driver's license, identification card, or business license. This is the name that will be recorded on the off-highway vehicle Certificate of Title when created. Customers purchasing an off-highway vehicle(s) for a business are not required to present their business license.

Note:

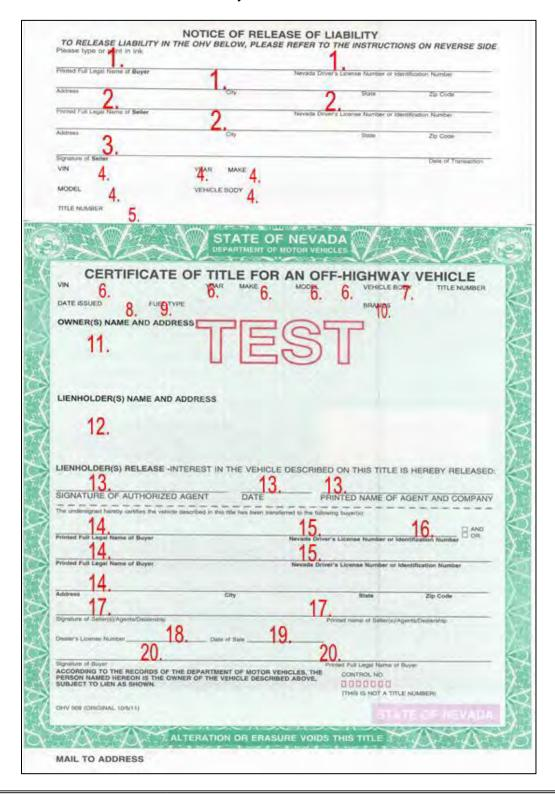
- If the registration is to read "doing business as" enter "DBA" preceding the business name.
- If the off-highway vehicle is leased, the words "Lessee" and "Lessor" must be included prior to the full legal name.
- If there is more than one Lessee, separate the Lessees with a semi-colon ";"
- 15. Nevada Driver's License, Identification Card Number, or FEIN for businesses: Enter the number based on the document presented during the purchase transaction. The DMV will use these numbers to ensure the full legal name of the owner is placed on the title.

Note:

- If the customer does not have a Nevada driver's license or identification card, "No Nevada DL or ID" must be printed in the owner's information area.
- Customers purchasing an off-highway vehicle(s) for a business that does not have a FEIN (Federal Employer Identification Number), enter "No FEIN."
- Do not enter or use the customer's social security number.
- 16. And/Or: If the title is in more than one name, the appropriate box must be marked to indicate "and" or "or." Using "and" will require all persons on the title to sign the title to release interest in the off-highway vehicle. "OR" will allow for one person to sign the title to release interest in the off-highway vehicle if there are two or more recorded owners.
- 17. Signature and Printed Name of the Seller(s)/Agent/Dealership.
- 18. DMV issued Off-Highway Vehicle Dealer's License Number.
- 19. Date of Sale: The actual date ownership of the off-highway vehicle was transferred.
- 20. Signature and Printed Full Legal Name of the Buyer(s).

21. The address the Certificate of Title will be mailed to.

Note: Any alteration or erasure voids a Nevada Certificate of Title. The control number in the lower right-hand corner of the Certificate of Title is not the title number. The Department uses this number internally.



Nevada Certificate of Title for an Off-Highway Vehicle (Form OHV-009) Revision 11/11 (Back)

- Dealer Only First Reassignment of Title: To be completed only by an off-highway vehicle dealer upon the first reassignment of the Certificate of Title. The off-highway vehicle dealer's business name and business license number must be recorded, and the reassignment must be completed in the same manner as the assignment on the front of the Certificate of Title.
- 2. Dealer Only Second Reassignment of Title: To be completed only by an off-highway vehicle dealer upon the second reassignment of the Certificate of Title. The off-highway vehicle dealer's business name and business license number must be recorded, and the reassignment must be completed in the same manner as the assignment on the front of the Certificate of Title.
- 3. Dealer Only Third Reassignment of Title: To be completed only by an off-highway vehicle dealer upon the third reassignment of the Certificate of Title. The off-highway vehicle dealer's business name and business license number must be recorded, and the reassignment must be completed in the same manner as the assignment on the front of the Certificate of Title.
- 4. Dealer Only Fourth Reassignment of Title: To be completed only by an off-highway vehicle dealer upon the fourth reassignment of the Certificate of Title. The off-highway vehicle dealer's business name and business license number must be recorded, and the reassignment must be completed in the same manner as the assignment on the front of the Certificate of Title.
- 5. **Lienholder to be recorded:** This section must be completed if the new Certificate of Title is to reflect a security interest in the off-highway vehicle. The lienholder's name and address must be recorded.
- 6. Enter the lienholder's ELT number and the title will be processed electronically.

If there is no lienholder, "None" must be recorded in this section.

Note: Any alteration or erasure voids a Nevada Certificate of Title. The reassignment on the front of the title (beginning on item 14 on the front of the title) must be completed before the Dealer Only First Reassignment of Title is completed.

NOTICE OF RELEASE OF LIABILITY

DO NOT DETACH THIS NOTICE UNTIL THE OHV IS SOLD

- This form is to be used to release liability only for the OHV described on the attached title.
- . This form will not transfer ownership of the OHV. Transfer of ownership occurs when the new owner applies
- for a transfer by submitting the property endorsed Certificate of Title.

 If the information provided in this form is illegible or incomplete, the records of the DMV will not be updated. and your liability will not have been released.

 Please remember to sign and date the notice.
- Mail the completed notice to:

Printer.

ATTN OHV SECTION

Nevada Department of Motor Vehicles 555 Wright Way Carson City NV, 89711

DEMER CM.Y	A ROLL WAS A PROPERTY OF THE PERSON OF THE P			otrian Number or identificance Flum		OR
8	Prices Full Legal Name of Buyer	A VALUE OF THE PARTY OF THE PAR	Nevada Divar a Lic	conta Number of Standington Num	ter	Ť
pr L	Address	On	Date	Zo Gron	71.0	4
NE.				2000		
9	Signature of Sellar (L) Aprel December			of Soliation Agent Developing	20	
53			Climbo's Libercal Norther	Date of 1		
Н	Signature of Buyer	1 Sec. 1	WASTER SCHOOL STREET, SECTION AS	ejus faminis of Bisper		8
	The undersigned her	by certifies the vehicle see	scriped in this sile has been to	ransferred to the following by	yer(x):	E
۷.	Principle Lagor Floring of Bayes		Neverta Order V Co.	one Number of Identification Hum	EF 8	ANG
S	Fritzer Full Legal None of Buyer			mones Number in Versithation Num		
췽	Achtesa	24.50.40.000				0
DEMERONLY	0 - 0 - 0 - 0 - 0 - 0	Cay		To Cook		
8	Square of Ballerin/Agent/Dealership			of Schools Agent Designation	1100	3
			Deuter's License Number	Des of 6	-	ä
L	Signature of Buyer		Printfills	age Name of Boyer		Ē
•	The undersigned her	by certives the vehicle de-	scribed in this tille has been a	randamed to the following by	over(a):	
3	Printed Full Layel Name of Skyler					λin
	Posted Pull Legal Name of Buyer		Alberta State of the Control of the	comin Thirteet or Montheldon Run	to be a second	OR
A D			Ministrative Charles Co	Inche Plumber or Meropladon Paus	CH	20
DEMER ONLY	A301698	GW	-	Jip Circle	7.5	3
3	Signature of Select/Alpha Delamina		Printed Blocks	of Sallerts Agent Outlanding	-	
2			Quart's Louise Number		Me	3
1	Signature of Blow		Printed Full Li	age Name of Buyer		4
	The undersigned her	by centres the vehicle de-	scribed in this title has been t	CARLES VACABLE	overlat-	Ē
				a market and the contract of the		Aig
	Printed Pull Cago, Name of Boyer	VILLUICE III		arrae Names of Hammadon Fain	on O	09
7.00	Printed Full Cogal Home of Blues	A CONTRACTOR OF THE PARTY OF TH	Neverte Onvera Le	oleman Nutrition or commission Nutri		
왉	Appena	On .	200	To Code		3
DEALER ONLY			The same of			
	Signature of Solience/Appen Destroits		Period Name Dealer's Ligense Number	of Seller(s)/Agent/Departship Date of 6	toe .	
1	- 1 UTU - 1 U	Harry In	PAUL TO SERVICE			5
	Signature of Engine	LIENH	OLDER TO BE RECORDED	age Nume of Buyer		
•		Server March	Control of the contro	PEN	100	
4	Frethe Full Lagol There in Lientwise	(f so furbrider was "NONE")			-	
	Address Street		Ou	State Zo.	Otale	E.

Nevada Certificate of Title (Form RD-2) Revision 1/06 (Front)

NOTE: The RD-2 is a motor vehicle title. As such, many of the items listed below may not apply to Off-Highway Vehicles

- 1. Vehicle Information: The off-highway vehicle identification number, year, make, model, and off-highway vehicle body type.
- 2. Title Number: The number assigned at the time the title is created.
- Date Issued: The date the title was issued.
- 4. Odometer Miles: The reading indicated on the off-highway vehicle's odometer apparatus, if applicable.
- 5. Fuel Type: The type of fuel the off-highway vehicle uses.
- 6. Sales Tax Paid: The "Y" or "N" indicates whether sales tax was paid for the off-highway vehicle.
- 7. Empty Weight: The actual weight of the off-highway vehicle when empty.
- 8. Gross Weight: The maximum recommended weight of the off-highway vehicle when full (passengers, gear, etc.).
- 9. GVWR: The gross vehicle weight rating (the weight of the off-highway vehicle plus the off-highway vehicle's useful or maximum load).
- 10. Vehicle Color: The color of the off-highway vehicle.
- 11. Odometer Brand: The actual status of the odometer reading.
 - A. Actual Mileage: the miles shown on the odometer are the exact miles the off-highway vehicle has been driven.
 - B. Exceeds Mechanical Limits: the off-highway vehicle has traveled more miles than the odometer is capable of showing.
 - C. Warning Odometer Discrepancy: the odometer reading is not the actual mileage (the odometer may have been broken or a new odometer may have been installed).
 - D. Exempt: the off-highway vehicle is ten years old or older or meets the exemption qualifications in Title 49 Odometer Disclosure.
- 12. Brands: When a brand has been associated to an off-highway vehicle, it will be listed. Off-highway vehicles only have two brands associated:
 - Not Street Legal
 - Total Loss
- 13. Owner(s) Name and Address: The name and address of the person or persons the Certificate of Title is issued to.

- 14. Lienholder(s) Name and Address: The name and address of the legal owner of the off-highway vehicle who holds the security interest if different from number 13.
- 15. Lienholder(s) Release: All Nevada Certificates of Title that show a lienholder require a release of lien to transfer ownership. The lienholder or authorized agent of the lienholder must complete this section. The signature of the lienholder or the authorized agent and the date of the signature are required to complete the release. If the lienholder is a business, the business name must appear along with the signature of an authorized representative of the business.
- 16. Government-owned off-highway vehicles subject to registration in Nevada and sold or liquidated through a licensed Nevada auction should NOT be listed on the title as an owner. In the area indicated by #16, write SOLD THROUGH, AUCTION NAME and the initials of the authorized representative of the auction company.
- 17. Full Legal Name and Address of Buyer(s): Record the registered owner's full legal name exactly as it appears on the customer's driver's license, identification card, or business license. This is the name that will be recorded on the off-highway vehicle registration certificate and Certificate of Title when created. Customers purchasing an off-highway vehicle(s) for a business are not required to present their business license.

Note:

- If the registration is to read "doing business as" enter "DBA" preceding the business name.
- If the off-highway vehicle is leased, the words "Lessee" and "Lessor" must be included prior to the full legal name.
- If there is more than one Lessee, separate the Lessees with a semi-colon ";"
- 18. Nevada Driver's License, Identification Card Number, or FEIN for businesses: Enter the number based on the document presented during the purchase transaction. The DMV will use these numbers to ensure the full legal name of the owner is placed on the registration and title.

Note:

- If the customer does not have a Nevada driver's license or identification card, "No Nevada DL or ID" must be printed in the registered owner's information area.
- Customers purchasing an off-highway vehicle(s) for a business that does not have a FEIN (Federal Employer Identification Number), enter "No FEIN."
- Do not enter or use the customer's social security number.
- 19. And/Or: If the registration and title are in more than one name, the appropriate box must be marked to indicate "and" or "or." Using "and" will require all persons on the title to sign the title to release interest in the off-highway vehicle. "OR" will allow for one person to sign the title to release interest in the off-highway vehicle, if there are two or more recorded owners.
- 20. Odometer Reading: This should be marked N/A for an off-highway vehicle.
- 21. Odometer Declaration: It is not necessary to check any of these boxes for an OHV.

- 22. Signature and Printed Name of the Seller(s)/Agent/Dealership.
- 23. DMV issued Off-Highway Vehicle Dealer's License Number.
- 24. Date of Sale: The actual date ownership of the off-highway vehicle was transferred.
- 25. Signature and Printed Full Legal Name of the Buyer(s).

Note: Any alteration or erasure voids a Nevada Certificate of Title. The control number in the lower right-hand corner of the Certificate of Title is not the title number. The Department uses this number internally.

DEPARTMENT OF MOTOR V	EHICLES V
CERTIFICATE OF	TITLE
N YEAR ✓ MAKE ✓ MODE	a constant a constant
MATE ISSUED OCCMETER MILES FUELTYPE SALES	TAX PD EMPTY WI GROSS WIT O GVWR
TEHICLE COLOR DODMETER BRAND 4 5	6 BRANDS / O S
10 11	12
135	715
OWNER(S) NAME AND ADDRESS	01115
13	
5 W/W/Th	
5)/200	
0-	
LIENHOLDER(S) NAME AND ADDRESS	
14	
LIENHOLDER(S) RELEASE - INTEREST IN THE VEHICLE DESC	RIBED ON THIS TITLE IS HEREBY RELEASED
SIGNATURE OF AUTHORIZED AGENT DATE	-1
PRINTED NAME OR COMPANY STAMP	
TO SOLD THROUGH "AUCTION NAME" INITIALS OF REP FEDERAL AND STATE LAW REQUIRES THAT YOU STATE THE MILEAGE IN CONNE	and the same statement of the same same same same same same same sam
COMPLETE OR PROVIDING A FALSE STATEMENT MAY RESULT IN FINES AND/OR IMP The A 7 ped hereby certifies the vehicle described in this title has been transferred to the	RISONMENT
COMPLETE OR PROVIDING A FALSE STATEMENT MAY RESULT IN FINES AND/OR ME The 17 shed hereby certifies the vehicle described in this life has been handforred to the l	RISONMENT
DOMPLETE OR PROVIDING A FALSE STATEMENT MAY RESULT IN FINES AND/OR ME 7 and hereby certifies the vehicle described in this title has been transferred to the I Printed Full Legal Name of Buyer Neveds D	RISONNENT. 19
DOMPLETE OR PROVIDING A FALSE STATEMENT MAY RESULT IN FINES AND/OR ME 7 Printed Full Legal Name of Buyer Printed Full Legal Name of Buyer Neveda D Address CITY Neveda D	RISONMENT: Olcowing Durret(e): 18 19 Inver's License Number or Identification Number OR
DOMPLETE OR PROVIDING A FALSE STATEMENT MAY RESULT IN FINES AND/OR MET That 17 yield hereby certifies the vehicle described in this tipe has been transferred to the I Printed Full Legal Name of Buyer Neveds D Address Leartify to the best of my knowledge the bidometer reading is the actual mileage of the v NO The mileage stated as in axe	RISONMENT: Olcowing Durer(b): 18 Inver's License Number or Identification Number OR OR State Chicago of the following statements is checked.
DOMPLETE OR PROVIDING A FALSE STATEMENT MAY RESULT IN FINES AND/OR MET 7 and hereby certifies the vehicle described in this tips has been transferred to the I Printed Full Legal Name of Buyer Neveds D Address City City The mileson stellar in the best of my knowledge the oddmeter reading is the scious milesage of the v The mileson stellar in in the control of the v The mileson stellar in in the control of the v The mileson stellar in in the control of the v The mileson stellar in in the control of the v The mileson stellar in in the control of the v The mileson stellar in in the control of the v The mileson stellar in in the control of the v The mileson stellar in in the control of the v The mileson stellar in in the control of the v The mileson stellar in in the control of the v The mileson stellar in in the control of the v The mileson stellar in in the control of the v	RISCONMENT: 19
DOMPLETE OR PROVIDING A FALSE STATEMENT MAY RESULT IN FINES AND/OR MET in 17 year hereby certifies the vehicle described in this tipe has been transferred to the 17 year hereby certifies the vehicle described in this tipe has been transferred to the 18 year in the provided full Legal Name of Buyer Neveds Domester in the legal Name o	RISONMENT: 18 Inver's License Number or Identification Number OR OR OR Civer's License Number or Identification Number State Zip Code ehicle unless one of the following statements is checked. ess of its mechanical smiss. OR OR OR OR OR OR OR OR OR O
DOMPLETE OR PROVIDING A FALSE STATEMENT MAY RESULT IN FINES AND/OR MET in 17 yield hereby certifies the vehicle described in this tipe has been transferred to the 17 yield hereby certifies the vehicle described in this tipe has been transferred to the 18 yield hereby certifies the provide of the Vines of Buyer Address Locrotive to the best of my knowledge the odometer reading is the actual mineage of the Vines of Vines of the Vines of Vine	Priver's License Number or Identification Number State Zip Code ehicle unless one of the following statements is checked. 22 2 Priving Name of Selents/Apent/Desiership License Number 23 Date of Sale License Number 24
DOMPLETE OR PROVIDING A FALSE STATEMENT MAY RESULT IN FINES AND/OR MET 17 yield hereby certifies the vehicle described in this tips has been transferred to the 1 house of the larger in the best of my knowledge the odomieter reading is the actual mileage of the V Te mileage stated as in exc The odomieter reading is not seen the larger in	Priver's License Number or Identification Number State Zip Code ehicle unless one of the following statements is checked, ess of its mechanical limits. The actual mileage. WARNIND: ODOMETER DISCREPANCY. 2 Privind Name of Selleris/Agent/Deslership License Number 23 Date of Sale 25 Privind Full Legal Name of Buyer
DOMPLETE OR PROVIDING A FALSE STATEMENT MAY RESULT IN FINES AND/OR MET 17 yield hereby certifies the vehicle described in this tips has been transferred to the 1 house of the larger in	PRISONMENT: 18 19 Inver's License Number or Identification Number OR OR OR OR OR OR OR OR OR O
DOMPLETE OR PROVIDING A FALSE STATEMENT MAY RESULT IN FINES AND/OR MET 17 yield hereby certifies the vehicle described in this tips has been transferred to the 1 house of the larger in the best of my knowledge the odomieter reading is the actual mileage of the V Te mileage stated as in exc The odomieter reading is not seen the larger in	Priver's License Number or Identification Number State Zip Code ehicle unless one of the following statements is checked, ess of its mechanical limits. The actual mileage. WARNIND: ODOMETER DISCREPANCY. 2 Privind Name of Selleris/Agent/Deslership License Number 23 Date of Sale 25 Privind Full Legal Name of Buyer

Nevada Certificate of Title (Form RD-2) Revision 1/06 (Back)

- Dealer Only First Reassignment of Title: To be completed only by an off-highway vehicle dealer upon the first reassignment of the Certificate of Title. The off-highway vehicle dealer's business name and business license number must be recorded, and the reassignment must be completed in the same manner as the assignment on the front of the Certificate of Title.
- Dealer Only Second Reassignment of Title: To be completed only by an off-highway vehicle dealer upon the second reassignment of the Certificate of Title. The offhighway vehicle dealer's business name and business license number must be recorded, and the reassignment must be completed in the same manner as the assignment on the front of the Certificate of Title.
- 3. Dealer Only Third Reassignment of Title: To be completed only by an off-highway vehicle dealer upon the third reassignment of the Certificate of Title. The off-highway vehicle dealer's business name and business license number must be recorded, and the reassignment must be completed in the same manner as the assignment on the front of the Certificate of Title.
- 4. Lienholder to be recorded: This section must be completed if the new Certificate of Title is to reflect a security interest in the off-highway vehicle. The lienholder's name and address must be recorded.
- 5. Enter the lienholder's ELT number and the title will be processed electronically.

If there is no lienholder, "None" must be recorded in this section.

Note: Any alteration or erasure voids a Nevada Certificate of Title. The reassignment on the front of the title (beginning on item 17 on the front of the title) must be completed before the Dealer Only First Reassignment of Title is completed.

•	FEDERAL AND STATE LAW REQUIRES THAT YOU STATE THE FAILURE TO COMPLETE OR PROVIDING A FALSE ST The undersigned hereby certifies the vehicle describ	PATEMENT MAY RESULT IN FINES AND/OR IMPR	RISONMENT.
1	Printed Full Legal Name of Buyer	Nevada Driver's License Number or it	deritification Number AND AND OR
	Printed Full Legal Name of Buyer	Nevada Driver's License Number or lo	tentification Number
FIRST REASSIGNMENT DEALER ONLY	ODOMETER READING TENTHS The	mileage stated is in excess of its machinical limits, occurrent reading is not the actual mileage. WARNINg impt – Model year over 9 yrs. old.	ts is checked. D - COOMETER DISCREPANCY
	Signature of Seler(s)/Agent/Dealership I am aware of the above odometer certification made by the seller/agent.	Printed Name of Selter(s)/Agent/D Dealer's Licerise Number	Dealership Date of Sale
	Signature of Buyer	Printed Full Legal Name of Buyer	
	FEDERAL AND STATE LAW REQUIRES THAT YOU STATE THI FAILURE TO COMPLETE OR PROVIDING A FALSE ST The undersigned hereby certifies the vehicle describ	PATEMENT MAY RESULT IN FINES AND/OR IMP	RISONMENT.
2	Printed Full Legal Name of Buyer	Nevada Driver's License Number or id	dentification Number
	Printed Full Legal Name of Buyer	Nevada Driver's License Number or In	
	Address City	State Zip Cod	
EALER	TENTHS D The	t mileage stated is in access of its methanical limits, a odoritatel reading is not the actual mileage. WARNIN copt – Model year over 9 yes. cits.	G - ODOMETER DISCREPANCY
SECOND REA DEALER	TENTHS TO THE	odometer reading is not the actual mileagle. WARNIN	
SECOND REAL DEALER	ODOMETER READING Signature of Seller(s)/Apent/Dealership	e odorfeter reading is not the actual mileugis. WARNIN copt – Model year over 9 yrs. old. Prented Name of Sollen(s)(Agent/C	Dezlership Date of Sale
SECOND REASSIGNMENT DEALER OWLY	ODOMETER READING Signature of Seller(s)/Agent/Dealership. I am aware of the above odometer certification made by the seller/agent.	p odorster resting is not the actual mileage. WARRING impt - Model year over 8 ym. cid. Presed Name of Solien(s)(AgenUE Dealer's License Number Printed Full Legal Name of Buyer E MILEAGE IN CONNECTION WITH THE TRANS TATEMENT MAY RESULT IN FINES AND/OR IMP	Dealership Date of Sale FER OF OWNERSHIP. RISOMMENT.
	ODOMETER READING Signature of Seller(s)/Agent/Dealership I am aware of the above odometer certification made by the seller/agent. Signature of Buyer FEDERAL AND STATE LAW REQUIRES THAT YOU STATE THE FAILURE TO COMPLETE OR PROVIDING A FALSE S' The undersigned hereby certifies the vehicle describ	p odorsater reading is not the actual mileage. WARNING impt - Model year over 8 yrs. cits. Presed Name of Sollen(s)(Agent/C Dealer's License Number Printed Full Legal Name of Buyer E MILEAGE IN CONNECTION WITH THE TRANS TATEMENT MAY RESULT IN FINES AND/OR IMP and in this title has been transferred to the following	Dealership Date of Sale FER OF OWNERSHIP. RISONMENT, buyer(s):
3	ODOMETER READING Signature of Seller(s)/Apent/Dealership I am awate of the above odometer certification made by the seller/agent. Signature of Buyer FEDERAL AND STATE LAW REQUIRES THAT YOU STATE THE FAILURE TO COMPLETE OR PROVIDING A FALSE STATE Undersigned hereby certifies the vehicle describe. Printed Full Legal Name of Buyer	p odorster resting is not the actual mileage. WARRING impt - Model year over 8 ym. cid. Presed Name of Solien(s)(AgenUE Dealer's License Number Printed Full Legal Name of Buyer E MILEAGE IN CONNECTION WITH THE TRANS TATEMENT MAY RESULT IN FINES AND/OR IMP	Designable Date of Sale FER OF OWNERSHIP. PRISONMENT, buyer(s): Gentification Number OR
3	ODOMETER READING Signature of Selleris/Agent/Dealership. I am aware of the above odometer certification made by the seller/regent. Signature of Buyer FEDERAL AND STATE LAW REQUIRES THAT YOU STATE THI FAILURE TO COMPLETE OR PROVIDING A FALSE S' The undersigned hereby certifies the vehicle describe. Printed Full Legal Name of Buyer	Printed Name of Soller(s)(Agent/C Printed Name of Soller(s)(Agent/C Printed Name of Soller(s)(Agent/C Dealer's License Number Printed Full Legal Name of Buyer E MILEAGE IN CONNECTION WITH THE TRANS TATEMENT MAY RESULT IN FINES AND/OR IMP sed in this tile has been transferred to the following: Nevada Driver's License Number or le	Desilership Date of Sale FER OF OWNERSHIP. RISOMMENT. buyer(s): dentification Number Gentification Number
3	ODOMETER READING Signature of Seller(s)/Agent/Dealership I am aware of the above odometer certification made by the seller/agent. Signature of Buyer FEDERAL AND STATE LAW REQUIRES THAT YOU STATE TH FAILURE TO COMPLETE OR PROVIDING A FALSE S' The undersigned hereby certifies the vehicle described full Legal Name of Buyer Printed Full Legal Name of Buyer Address Cey I certify to the best of my knowledge the odometer reading is the actual minage. NO The Tenther Reading is the actual minage.	Preted Name of Sollen(s)(Agent/C Preted Name of Sollen(s)(Agent/C Dealer's License Number Printed Full Legal Name of Buyer E MILEAGE IN CONNECTION WITH THE TRANS TATEMENT MAY RESULT IN FINES AND/OR IMP sed in this title has been transferred to the following: Nevada Driver's License Number or le Nevada Driver's License Number or le State Zip Cod	Desilership Date of Sale FER OF OWNERSHIP. RISOMMENT. buyer(a): dentification Number dentification Number
3	ODOMETER READING Signature of Satients/Agent/Dealership I am aware of the above odometer certification made by the seller/agent. Signature of Buyer FEDERAL AND STATE LAW REQUIRES THAT YOU STATE THE FAILURE TO COMPLETE OR PROVIDING A FALSE S' The undersigned hereby certifies the vehicle describ Printed Full Legal Name of Buyer Printed Full Legal Name of Buyer Address Oily I certify to the best of my knowledge the oderneser redding is the actual missage NO The TENTHS The TENTHS The TENTHS	Printed Full Legal Name of Buyer E MILEAGE IN CONNECTION WITH THE TRANS TATEMENT MAY RESULT IN FINES AND/OR IMP Nevada Driver's License Number Nevada Driver's License Number of It is like in the interest of the following of the vehicle unless one of the following statement may receive the vehicle unless one of the following statement may not the vehicle unless one of the scale mileage stated is in excess of its mocranical limits. Printed Name of Seller(st)/Agentif	Desfership Date of Sale FER OF OWNERSHIP. RISONMENT. buyer(s): AN dentification Number. Generation Number. Generation Number. Generation Number.
3	ODOMETER READING Signature of Seller(s)/Agent/Dealership I am aware of the above odometer certification made by the seller/agent. Signature of Buyer FEDERAL AND STATE LAW REQUIRES THAT YOU STATE THE FAILURE TO COMPLETE OR PROVIDING A FALSE S' The undersigned hereby certifies the vehicle described full Legal Name of Buyer Printed Full Legal Name of Buyer Printed Full Legal Name of Buyer Address Cey I certify to the best of my knowledge the odometer reading is the actual manage I certify to the best of my knowledge the odometer reading is the actual manage COOMETER READING Signature of Seller(s)/Agent/Dealership I am aware of the above odometer certification made by the seller/agent. Signature of Buyer	Preted Name of Sollen(s)/Agent/C Preted Name of Sollen(s)/Agent/C Preted Name of Sollen(s)/Agent/C Dealer's License Number Printed Full Legal Name of Buyer E MILEAGE IN CONNECTION WITH THE TRANS TATEMENT MAY RESULT IN FINES AND/OR IMP ed in this little has been transferred to the following Nevadia Driver's License Number or le Nevadia Driver's License Number or le State Zip Cod of the vehicle unless one of the following statemen tralleage stated is in causes of the following statemen tralleage stated is in causes of the following statemen tralleage stated is in causes of the following statemen tralleage stated is in causes of the following statemen tralleage stated is in causes of the following statemen tralleage stated is in causes of the following statemen tralleage stated is in causes of the following statemen tralleage stated is in causes of the following statemen tralleage stated is in causes of the following statemen tralleage stated is in causes of the following statemen tralleage stated is in causes of the following statemen tralleage stated is in causes of the following statemen tralleage stated is in causes of the following statemen tralleage stated is in causes of the following statemen tralleage stated is in causes of the following statemen tralleage stated is in causes of the following statemen tralleage stated in the foll	Designable Date of Sale FER OF OWNERSHIP. PRISONMENT, buyer(s): AN dentification Number Gentlication Number Gentlication Number Designable Designable Designable Date of Sale
3	ODOMETER READING Signature of Seller(s)/Agent/Dealership I am aware of the above odometer certification made by the seller/agent. Signature of Buyer FEDERAL AND STATE LAW REQUIRES THAT YOU STATE THE FAILURE TO COMPLETE OR PROVIDING A FALSE S' The undersigned hereby certifies the vehicle described full Legal Name of Buyer Printed Full Legal Name of Buyer Printed Full Legal Name of Buyer Address Cey I certify to the best of my knowledge the odometer reading is the actual manage I certify to the best of my knowledge the odometer reading is the actual manage COOMETER READING Signature of Seller(s)/Agent/Dealership I am aware of the above odometer certification made by the seller/agent. Signature of Buyer	Preted Name of Sollen(s)/Agentic Preted Name of Sollen(s)/Agentic Printed Full Legal Name of Buyer Printed Full Legal Name of Buyer E MILEAGE IN CONNECTION WITH THE TRANS TATEMENT MAY RESULT IN FINES AND/OR IMP sed in this title has been transferred to the following: Nevada Driver's License Number or le Nevada Driver's License Number or le State Of the vehicle unless one of the following statement missage stated is in excess of its mechanical lenits. Soldmeter reading is not the account missage. WARNIN empt. – Model year over 5 yrs. bid. Printed Name of Sellen(s)/Agentif Dealer's License Number	Desfership Date of Sale FER OF OWNERSHIP. RISOMMENT, buyer(s): An dentification Number dentification Number its is checked its - COOMETER DISCREPANCY Desfership Date of Sale
3 THEND REASSIGNMENT DEALER ONLY	ODOMETER READING Signature of Seller(s)/Agent/Dealership: I am aware of the above odometer certification made by the seller/agent. Signature of Buyer FEDERAL AND STATE LAW REQUIRES THAT YOU STATE THE FAILURE TO COMPLETE OR PROVIDING A FALSE S' The undersigned hereby certifies the vehicle describe. Printed Full Legal Name of Buyer Printed Full Legal Name of Buyer Address Oby I certify to the best of my knowledge the odometer reading is the actual missage of the certifies of the best of my knowledge the odometer reading is the actual missage. Signature of Seller(s)/Agent/Dealership I am aware of the above odometer certification made by the seller/agent. Signature of Buyer LIENHOLD Printed Full Legal Name of Lienholder	Printed Full Legil Name of Bushings Printed Full Legal Name of Buyer E MILEAGE IN CONNECTION WITH THE TRANS TATEMENT MAY RESULT IN FINES AND/OR IMP Bed in this title has been transferred to the following: Nevada Driver's License Number or le State 70 Cod of the vehicle unless one of the following statemen of mileage stated is in excess of its mechanical lerits sodometer reading is not the access mileage. WARNING Printed Name of Seller(st/Agentif Dealer's License Number Printed Full Legit Name of Buyer ER TO BE RECORDED	Designable Date of Sale FER OF OWNERSHIP. PRISONMENT, buyer(s): AN dentification Number Gentlication Number Gentlication Number Designable Designable Designable Date of Sale
3	ODOMETER READING Signature of Seller(s)/Agent/Dealership I am aware of the above odometer certification made by the seller/agent. Signature of Buyer FEDERAL AND STATE LAW REQUIRES THAT YOU STATE THE FAILURE TO COMPLETE OR PROVIDING A FALSE S' The undersigned hereby certifies the vehicle described full Legal Name of Buyer Printed Full Legal Name of Buyer Printed Full Legal Name of Buyer Address Cey I certify to the best of my knowledge the odometer reading is the actual missage in certify to the best of my knowledge the odometer reading is the actual missage in certify to the best of my knowledge the odometer reading is the actual missage. CDOMETER READING Signature of Seller(s)/Agent/Dealership I am aware of the above odometer certification made by the seller/agent. Signature of Buyer LIENHOLD	Printed Full Legal Name of Bustonians WARNING (April 1997) Printed Name of Solien(s)(Agent/ 1997) Printed Full Legal Name of Buyer E MILEAGE IN CONNECTION WITH THE TRANS TATEMENT MAY RESULT IN FINES AND/OR IMP sed in this title has been transferred to the following: Nevada Driver's License Number or le Nevada Driver's License Number or le State Of the vehicle unless one of the following statement mileage stated in in excess of its mechanical limits to obtained reading is not the actual mileage. WARNING approach to the state of the actual mileage. WARNING printed Full Legal Name of Buyer Printed Full Legal Name of Buyer ER TO BE RECORDED	Desfership Date of Sale FER OF OWNERSHIP. RISOMMENT, buyer(s): An dentification Number dentification Number its is checked its - COOMETER DISCREPANCY Desfership Date of Sale

Off-Highway Vehicle Erasure Affidavit (Form OHV-011)

An Off-Highway Vehicle Erasure Affidavit (OHV-011) must be completed whenever an error has been made on Off-Highway Vehicle Certificate of Title documents. The affidavit provides for the removal of incorrect information.

Any changes of information require the signature of the person taking responsibility for the error. The Erasure Affidavit must be completed by the person whose name is being removed from the document, if applicable.

If a dealer completes the Erasure Affidavit, the name of the dealer and the signature of the authorized representative must be included.

When correcting information, draw a single line through the error and write the corrected information above. Do not obliterate the information. If the correct information cannot be placed in the appropriate area on the Certificate of Title or Manufacturer's Certificate of Origin, it may be placed on the Erasure Affidavit.

Instructions for completing the Off-Highway Vehicle Erasure Affidavit

(Form OHV-011)

- 1. The complete description of the off-highway vehicle, including the year, make, model, and vehicle identification number. The description of the off-highway vehicle must match all corresponding documents.
- A complete description of the reason for the change or removal of information on the title documents. The area of the title that the change was made in should also be included.
- 3. The full legal name, identification number, address and signature of the person taking responsibility for the error or removal of information from the document.
 - The business name and the name of the representative must also appear if the person is representing a business, (i.e., ABC Auto Sales, by Sam Jones).
- 4. An Erasure Affidavit must be signed in the presence of a Notary Public. A licensed off-highway vehicle dealer in Nevada is not required to have his signature notarized.



ATTN: OHV SECTION 555 Wright Way Carson City, NV 89711 (775) 684-4381 www.ohv.nv.gov

OFF-HIGHWAY VEHICLE ERASURE AFFIDAVIT

Revised Proposed Regulation of the DMV, LCB File No. R130-11 Section 27

An individual taking full responsibility for an error, change, or removal of information on ownership documents for an Off-Highway Vehicle must complete and sign the Erasure Affidavit. If a person is being removed from the ownership documents, that individual is required to sign the affidavit. When representing a business, the business name and the name of the authorized business representative must appear on the affidavit.

Year		Make					N	/lodel				
								louci				
ehicle lo	dentification Nu	umber										
wnershi	ersigned, bein p documents fo ge was made in)											
Affiant's F	Printed Full Le	nal Name										
indire 5 i	Timed I dil Ec	garraanio										
	Priver's License											
Number,	Date of Birth,	or FEIN to	or busine	esses _								
Physical	Address											
					City					Stat	2	Zip C
	ddroop											
	ddress				City					Stat	e	Zip (
Mailing A	ddress						d con	roct		Stat	9	Zip (
Mailing A	ddress						d con	rect.		Stat	e	Zip (
Mailing A	under penalty	of perjury	that the	e forego	ing is true	e an	d con	rect.		Stat	e	Zip (
Mailing A		of perjury	that the	e forego	ing is true	e an	d corr	rect.		Stat	e	Zip (
Mailing A declare State of Ne	under penalty	of perjury	that the	e forego	ing is true	e an	d corr	rect.		Stati	e	Zip (
Mailing A I declare State of Ne	under penalty	of perjury	that the	e forego	ing is true	e an	d corr	rect.		Stat	е	Zip (
Mailing A declare State of Ne	under penalty vada, County of	of perjury	that the	e forego	ing is true	e an	d corr	rect.		Stat	e	Zip (
Mailing A I declare State of Ne	under penalty	of perjury	that the	e forego	ing is true	e an	d corr	rect.		Stat	è	Zip (
Mailing A declare State of Ne	under penalty vada, County of	of perjury	that the	e forego	ing is true	e an	d corr	rect.		Stat	e	Zip C
Mailing A I declare State of Ne Signed and	vada, County of I sworn to before Signature of Pe	of perjury me this	day of	e forego	ing is true	e an						
Mailing A I declare State of Ne Signed and by:	under penalty vada, County of sworn to before Signature of Pe	of perjury me this	day of	e forego	ing is true	e an			rm once			

Duplicate Certificate of Title for an Off-Highway Vehicle (Form OHV-007)

If a Nevada Certificate of Title for an Off-Highway Vehicle has been lost, stolen or mutilated, a duplicate title may be obtained, if at least 30 days have passed since the last certificate of title was issued, by completing the Application for Duplicate Nevada Off-Highway Vehicle Certificate of Title.

The application must be completed by the legal owner of the OHV on file with the Department of Motor Vehicles. The legal owner of the off-highway vehicle is:

- The lienholder, if applicable. If the OHV is leased, and there is no lienholder, the lessor is the owner of the OHV.
- If there is no lienholder or lessor, the owner of record is the registered owner.

The Application for Duplicate Nevada Off-Highway Vehicle Certificate of Title (Form OHV-007) must be completed in full and taken to a licensed Nevada off-highway vehicle dealer or submitted by mail to the Department of Motor Vehicles:

Nevada Department of Motor Vehicles OHV Unit 555 Wright Way Carson City, NV 89711

The application must be signed and witnessed by a notary public.

Off-highway vehicle transactions cannot be processed at DMV offices.

Dealers must submit a separate payment per customer to the Department. **Multiple** customer transactions remitted with a single payment will be rejected.

Funds received from a customer by an OHV dealer that are intended for the Department of Motor Vehicles must be deposited into a financial institution, as designated by the State Treasurer, by Thursday of each week in accordance with <u>NRS 353.250</u>.

The Duplicate Title fee must be submitted with the application. The title fee is \$20.00 when the OHV is remaining in Nevada. Off-highway vehicles not physically located or registered in Nevada have a \$35.00 title fee. Additionally, a Title Processing Fee in the amount of \$8.25 must be charged on all title transactions that involve a complete change of ownership.

If requesting the duplicate title be mailed to another state, a written statement is required. The statement must have the OHV description including VIN, year, and make. The statement must be issued by the other state's agency responsible for issuing OHV titles and a registration verifying the Nevada Certificate of Title has not been surrendered to them.

The Duplicate Nevada Off-Highway Vehicle Certificate of Title becomes the valid title. Any attempt to use a previously issued title may constitute fraud, pursuant to NRS 490.520, which is considered a Gross Misdemeanor. If an invalid title is located, it must be returned to the Department of Motor Vehicles immediately for disposal.

Instructions for completing the Application for Duplicate Nevada Off-Highway Vehicle Certificate of Title (Form OHV-007)

- 1. Vehicle Identification Number: Enter the complete vehicle identification number as it appears on the off-highway vehicle.
- 2. Off-Highway Vehicle Description: Enter the year, make, model, and type of off-highway vehicle.
- 3. Date: Enter the date the application was completed.

The "Registered Owner(s)" area must be completed exactly as shown on the current title record. If the original Certificate of Title was issued with "and" between the registered owner's names, all owners must sign the application. If the original title was issued without an indicator such as "and" or "or" then all owners must sign the application. The Department of Motor Vehicles considers the lack of a name indicator as "and" in these cases.

A company stamp or printed name of the company is required if the title was issued in the name of a company, along with the signature and title of an authorized representative of the company.

- 4. Nevada Driver's License, Identification Card Number, or FEIN for businesses.
 - If the owner does not have a Nevada driver's license or identification card, "No Nevada DL or ID" should be entered.
 - Owners of an off-highway vehicle(s) registered to a business that does not have a FEIN (Federal Employer Identification Number), enter "No FEIN."
 - Do not enter or use the owner's social security number.
- 5. The date of birth should be included if the owner does not have a Nevada Driver's License, Identification Card or FEIN.
- 6. The application should include the phone number and email address of the owner.
- 7. The application must include both the physical and mailing the addresses of the owner. If the mailing address is the same as the physical address, "SAME AS ABOVE" should be entered on the mailing address line.
- 8. If no liens exist, write "NONE." If a lien exists, record the name of the lienholder exactly as shown on the current title record. If a lienholder is applying for the duplicate Certificate of Title, the lienholder must complete the application.
- 9. Lienholder/Lessor's Nevada Driver's License, Identification Card Number, or FEIN for businesses.
 - If the lienholder/lessor does not have a Nevada driver's license or identification card, "No Nevada DL or ID" must be entered.
 - Lienholder/lessors with a business that do not have an FEIN (Federal Employer Identification Number) enter "No FEIN."
 - Do not enter or use the lienholder/lessor's social security number.

If the lien on the off-highway vehicle has been satisfied (paid in full), the registered owner may sign the application if it accompanied by a notarized lien release (OHV-018 or equivalent).

- 10. Enter the mailing address for the lienholder/lessor.
- 11. The "Requested By" area must be completed if the duplicate title is to be mailed to a different address or person. A letter of authorization is also needed unless the requestor is a licensed Nevada Off-Highway Vehicle Dealer.
- 12. The applicant must enter the reason the original Certificated of Title for an Off-Highway Vehicle is not available.
- 13. Signature must be witnessed by a Notary Public. A licensed off-highway vehicle dealer in Nevada is not required to have his signature notarized.

The completed form must be taken to a licensed Nevada off-highway vehicle dealer or submitted by mail to the Department of Motor Vehicles:

Nevada Department of Motor Vehicles OHV Unit 555 Wright Way Carson City, NV 89711

Off-highway vehicle transactions cannot be processed at DMV offices.

Dealers must submit a separate payment per customer to the Department.

Multiple customer transactions remitted with a single payment will be rejected.

Funds received from a customer by an OHV dealer that are intended for the Department of Motor Vehicles must be deposited into a financial institution, as designated by the State Treasurer, by Thursday of each week in accordance with <u>NRS 353.250</u>.

If an original Nevada Off-Highway Vehicle Certificate of Title was never received, an Off-Highway Vehicle Lost Title Affidavit (Form OHV-024) must be completed in full, notarized, and submitted with the Application for a Duplicate Nevada Off-Highway Vehicle Certificate of Title.

	ication Numbe	r														
							7.4						1.			
										-					_	
Year:		/lake: _				M	odel:			_		Date:				
OHV Type:		Committee of							nicie	П	Side-b	y-Side		וטעון	une B	uggy
	☐ Other (100 of 1				23/3	
	Owner(s)/ Le					on late	est ce	rtificate	or titi	e). IT	more t	nan tw	o ow	vners	, con	ipiete
Owner#1 Full	Legal Name:															
Navada Orivar	r's License Nur		As it appear								ss Name					
											No.					
	I and Name		_ rnone	Numb	er				-man (C	puonal	-					
owner #2 Full	Legal Name:		As it appear	rs on the	Nevada	Driver's Lic	ense or	dentification	on Card,	or Busine	ss Name					_
Nevada Driver	r's License Nur	nber, Ide	entification	on Care	d Numb	er, or FE	EIN for	a Busin	ess:							
Date of Birth:			Phone	Numb	er			,E	-Mail (C	ptional):					_
Physical Addre	ess:	ddress					a	tv				Stat	Α		70	Code
Mailing Addres	ss:A							•							-	
			.7.2			1 25	a	1.0				Stat	e		Zip	Code
Legal Owner	r – (as listed	on late	est cert	ificate	e of titl	le, if ap	plicab	ole)								
Lienholder/Le																
	essor:	uli Legal N	ame of Indi	ividual or	Business	5										_
	essor: Pi cense Number		ame of Indi				orFE	IN for a	Busines	ss:						
NV Driver's Lic	Pi cense Number	dentific	cation Ca	ard Nu	mber, N	NV ELT#										
NV Driver's Lic Mailing Addres Complete if third party, a	cense Number ss: A certificate of notarized le	ddress of title is	s to be	ard Nu	mber, N	n addre	c ess ot	ty her tha	n the	addres	ss liste	Stated above	e ve. I	f requ	z _{ip} ueste	Code d by a
NV Driver's Lic Mailing Addres Complete if third party, a	cense Number ss:A certificate o	ddress of title is	s to be	ard Nu	mber, N	n addre	c ess ot	ty her tha	n the	addres	ss liste	Stated above	e ve. I	f requ	z _{ip} ueste	Code d by a
NV Driver's Lic Mailing Address Complete if third party, a letter is not re	cense Number ss: A certificate of notarized le	ddress of title is tter of a notariz	s to be authoriz ed.	maile	mber, Ned to a	n addre	ess ot hed.	ty her tha if the re	n the	addres	ss liste	Stated above	e ve. I	f requ	z _{ip} ueste	Code d by a
NV Driver's Lic Mailing Address Complete if third party, a etter is not re Requested B	cense Number ss: A certificate of a notarized le equired to be	ddress of title is tter of a notariz	s to be authoriz ed.	maile	mber, Ned to a	n addre	ca ess ot hed.	ty her tha if the re	n the	addres	ss liste	stat ed abor la licen	e ve. I	f requ	zip ueste deale	code d by a er, the
NV Driver's Lic Mailing Address Complete if third party, a letter is not re	cense Number ss: A certificate of a notarized le equired to be	ddress of title is tter of a notariz	s to be authoriz ed.	maile	mber, N	n addre ne attac	cress ot hed.	ty her tha if the re	n the	addres	ss liste	Stated above	e ve. I	f requ	zip ueste deale	Code d by a
NV Driver's Lic Mailing Address Complete if third party, a letter is not re Requested B Address:	cense Number ss: A certificate of a notarized le equired to be	ddress f title ister of a notariz ddress	s to be authorized.	maile maile ation	ed to a must b	n addre e attacl	ess ot hed.	ty her tha if the re	n the a	addres or is a	ss liste Nevac	Stat ed abov la licen	e ve. I	if requ	zip ueste deale	code d by a er, the
NV Driver's Lic Mailing Addres Complete if third party, a letter is not re Requested B Address: I certify that I	cense Number ss: A certificate of a notarized le equired to be	ddress of title is the fitter of a notariz	s to be authorized.	maile ration	od to an must b	n addre e attacl	ess ot hed.	ty her tha if the re ity ION cle and	n the a	addres or is a	ss liste Nevac	Stat ed abov la licen	e ve. I	if requ	zip ueste deale	code d by a er, the
NV Driver's Lic Mailing Address Complete if third party, a letter is not re Requested B Address: I certify that I Lost I hereby dec	cense Number ss: A certificate of a notarized le equired to be sy: A am the legal Stolen	ddress of title is tter of a notariz ddress owner	s to be authorized.	maile ration	od to an must b	n addre e attacl	ess ot hed.	ty her tha if the re ity ION cle and	n the a	addres or is a	ss liste Nevac	State of T	e ve. I	if requ	zip ueste deale	code d by a er, the
NV Driver's Lic Mailing Address Complete if third party, a letter is not re Requested B Address: I certify that I Lost I hereby dec	cense Number ss: A certificate of a notarized le equired to be sy: A am the legal Stolen	ddress of title is tter of a notariz ddress owner	s to be authorized.	maile ration	od to an must b	n addre e attack	C C ICAT y vehi	ty her tha if the re ity ION cle and true an	the on	addres or is a ginal C	ss liste Nevad Certifica Please	State of T	e ve. I	if requ	zip ueste deale	Code d by a er, the
NV Driver's Lic Mailing Address Complete if third party, a letter is not re Requested B Address: I certify that I Lost I hereby dec	cense Number ss: Accertificate of a notarized le equired to be sy: A m the legal Stolen Clare under p	ddress of title is tter of a notariz ddress owner	s to be authorized.	maile ration	cd to a must be	n addre e attack	C C ICAT y vehi	ty her tha if the re ity ION cle and	the on	addres or is a ginal C	ss liste Nevad Certifica Please	State of T	e ve. I	if requ	zip ueste deale	code d by a er, the
NV Driver's Lic Mailing Address Complete if third party, a etter is not re Requested B Address: certify that I Lost I hereby dec	cense Number ss: Accertificate of a notarized le equired to be sy: A m the legal Stolen Clare under p	ddress of title is tter of a notariz ddress owner	s to be authorized.	maile ration	cd to a must be	n addre e attack	C C ICAT y vehi	ty her tha if the re ity ION cle and true an	the on	addres or is a ginal C	ss liste Nevad Certifica Please	State of T	e ve. I	if requ	zip ueste deale	code d by a er, the
NV Driver's Lic Mailing Address Complete if third party, a letter is not re Requested B Address: I certify that I Lost I hereby dec State of Neva	cense Number ss: Accertificate of a notarized le equired to be equired to be sy: A man the legal Stolen clare under pada, County of sworn to before	ddress of title is tter of a notariz ddress owner	s to be authorized.	maile ration	cd to a must be	n addre e attack	C C ICAT y vehi	ty her tha if the re ity ION cle and true an	the on	addresor is a ginal C	ss liste Nevad Certifica Please	State of T	e ve. I	if requ	zip ueste deale	code d by a er, the

Off-Highway Vehicle Lost Title Affidavit (Form OHV-024)

A Lost Title Affidavit (Form OHV-024) must be completed and accompany the Application for Duplicate Nevada Off-Highway Vehicle Certificate of Title (Form OHV-007) if an original Nevada Off-Highway Vehicle Certificate of Title was never received.

The Off-Highway Vehicle Lost Title Affidavit (Form OHV-024) must be completed in full by the owner of record on file with the Department and taken to a licensed Nevada off-highway vehicle dealer or submitted by mail to the Department of Motor Vehicles:

Nevada Department of Motor Vehicles OHV Unit 555 Wright Way Carson City, NV 89711

The affidavit must be signed and witnessed by a notary public.

Off-highway vehicle transactions cannot be processed at DMV offices.

Instructions for completing the Off-Highway Vehicle Lost Title Affidavit (Form OHV-024)

- 1. Enter the title number of the lost Nevada Certificate of Title if you know it.
- 2. Enter the date the Certificate of Title was issued.
- 3. Enter the year, make, and model of the off-highway vehicle.
- 4. Enter the complete vehicle identification number as it appears on the off-highway vehicle.
- 5. Enter the full legal name of the individual or business the original title was mailed to, according to Department of Motor Vehicle records.
- 6. Enter the address the Certificate of Title was mailed to.
- 7. The affiant must include both the mailing and physical address. If the physical address is the same as the mailing address, "SAME AS ABOVE" should be entered on the physical address line.
- 8. Enter the printed name of the affiant.
- 9. Enter the Nevada Driver's License, Identification Card Number, or FEIN for businesses. Enter the date of birth if the affiant does not have a Nevada Driver's License, Identification Card, or FEIN.
- 10. The signature must be witnessed by a Notary Public.

The completed form must be taken to a licensed Nevada off-highway vehicle dealer or submitted by mail to the Department of Motor Vehicles address above.



ATTN: OHV SECTION 555 Wright Way Carson City, NV 89711 (775) 684-4381 www.ohv.nv.gov

mereby certify that the	ada Certificate of Title Nu	mber		_
ssued on	for a Year	Make	Mode	l
Vehicle Identification N	umber			
Nevada Department of	licate the title was mailed t	Ó;	render it imme	uratery to the
	Full Le	gal Name		
Address	CI	ty	State	Zip Code
and my mailing address	is			
	Address	City	State	Zip Code
and my physical addres	s is	624	(01)	7-6-4-
	Address	City	State	Zip Code
Affiant's Printed Name	William Control of the Control			
Nevada Driver's Licens	e, Identification Card Num	ber, or Date of Birth		
hereby declare unde	r penalty of perjury that	the foregoing is true	and correct	
State of Nevada, County of	A			
Signed and swom to before	me this day of	20		
hv.				
Signature of Person Mak	ing Statement			
Notary Public Signatures must be originals, ph	otocopies will not be accepted. Cha	nges may not be made to this fo	orm once it is signed	and witnessed.
The OUN Section of the I		ment Use Only ***	they weriting	that the title i
	DMV in Carson City was conta as undeliverable by the U.S. Po		urey verified	i mar nic mic i
Supervisor,				

Off-Highway Vehicle Inspection Certificate (Form OHV-002)

Off-Highway Vehicle Inspection Certificate (Form OHV-002) is a form provided by the Department and when completed shows evidence that an off-highway vehicle inspection was completed by an inspector authorized by the Department (including off-highway vehicle dealers licensed in Nevada and law enforcement) to verify the off-highway vehicle identification number (VIN).

This form must be completed if the off-highway vehicle has never been registered in Nevada, or if the owner is unsure if the off-highway vehicle has ever been registered in Nevada. An OHV-002 is not required if the off-highway vehicle was purchased from a licensed Nevada off-highway vehicle dealer by a Nevada resident after July 1, 2012.

Verification of the off-highway vehicle identification number (VIN) will be confirmed by a physical inspection of the off-highway vehicle.

The physical inspection of the off-highway vehicle must be completed by an off-highway vehicle dealer authorized by the Department of Motor Vehicles or other authorized Nevada DMV representative such as law enforcement. The Department of Motor Vehicles does not perform physical inspections of off-highway vehicles, except in the case of a VIN assignment.

Verification of the VIN ensures the accuracy of the information used to create a Nevada Certificate of Title.

Once the Off-Highway Vehicle Inspection Certificate (Form OHV-002) has been completed in full, the form and all other necessary forms and fees must be taken to a licensed Nevada off-highway vehicle dealer or submitted by mail to the Department of Motor Vehicles:

Nevada Department of Motor Vehicles OHV Unit 555 Wright Way Carson City, NV 89711

Off-highway vehicle transactions cannot be processed at DMV offices.

Instructions for Completing the

Off-Highway Vehicle Inspection Certificate (Form OHV-002)

May only be completed by a Nevada licensed OHV dealer or Law Enforcement Officer

- 1. Vehicle Identification Number: Enter the complete vehicle identification number as it appears on the off-highway vehicle. Do not use other documents to retrieve this information. After inspecting the off-highway vehicle, compare the VIN from the off-highway vehicle to that on the other title documents to ensure they match. If the off-highway vehicle identification number is illegible or no vehicle identification number is present, the customer must bring the off-highway vehicle to a DMV inspection station.
- 2. Off-Highway Vehicle Description: Enter the year, make, model and type of off-highway vehicle.
- 3. Date: Enter the date the inspection was completed.
- 4. Remarks: Comment on any unusual circumstances encountered during the inspection.
- 5. Authorized Inspector: The name of the authorized individual who completed the inspection.
- 6. Dealer or Badge number: The dealer identification number or badge number of the officer who completed the inspection.
- 7. Signature: The signature of the individual who completed the inspection.
- 8. Enforcement Agency Name or Nevada Licensed OHV Dealer Name: Check the appropriate box and record either the name of the law enforcement agency or OHV dealer conducting the inspection.

The completed form must be taken to a licensed Nevada off-highway vehicle dealer or submitted by mail to the Department of Motor Vehicles:

Nevada Department of Motor Vehicles OHV Unit 555 Wright Way Carson City, NV 89711

Off-highway vehicle transactions cannot be processed at DMV offices.



ATTN: OHV SECTION 555 Wright Way Carson City, NV 89711 (775) 684-4381 www.ohv.nv.gov

OFF-HIGHWAY VEHICLE INSPECTION CERTIFICATE For Off-Highway Vehicle Identification Number Verification

NRS 490.082 and 490.105

- This application must be completed if the Off-Highway Vehicle (OHV) has never been registered or titled in Nevada, or if the owner is unsure if the OHV has ever been registered or titled in Nevada.
- This application must be completed by a Nevada licensed OHV dealer or Law Enforcement Officer. The DMV does not perform off-highway vehicle identification number (VIN) inspections.
- If the OHV does not have a vehicle identification number or the VIN has been removed or is illegible, indicate by checking the box that states "A VIN was not found, has been removed or is illegible." Complete the remainder of the form and give the form to the customer. The customer must take the OHV and the completed form to a DMV inspection station. Even if no VIN is found, this form must be completed by an OHV dealer or member of law enforcement and given to the customer.
- No other OHV transactions can be completed at DMV offices. All forms and fees must be mailed to the DMV at the address above, or taken to a licensed Nevada OHV dealer.
- Please visit the OHV Commission website at www.ohv.nv.gov for additional information.

To be completed by a Nevada licensed OHV dealer or any Law Enforcement Officer Please Type or Print Using Blue or Black Ink I certify that I have examined the following Off-Highway Vehicle: Vehicle Identification Number A VIN was not found, has been removed or is illegible. Make: Date of Inspection: OHV Type: ☐ Motorcycle ☐ Snowmobile ☐ All Terrain Vehicle ☐ Side by Side □ Dune Buggy ☐ Other (Please Explain) ____ Remarks Authorized Inspector - Printed Name Dealer or Badge Number Authorized Inspector - Signature Enforcement Agency ____ Nevada Licensed OHV Dealer CHV 002 (Revised 05/2017)

Title Fees

(NAC 490.360)

A title fee must be submitted for the following transactions:

- Off-highway vehicles sold or leased to a governmental agency including city, county, state, etc.
- All unregistered off-highway vehicles
- Lease terminations
- Off-highway vehicles being titled in an off-highway vehicle dealership's name
- Repossessed off-highway vehicles
- Unregistered off-highway vehicles being titled to perfect a lien against the off-highway vehicle
- Applications for a duplicate Nevada Certificate of Title, unless Form OHV-024 is presented
- All private-party transfers and off-highway vehicle dealer sales

Fees:

- First-time, change of ownership, or duplicate certificates of title: \$20.00.
- A Title Processing Fee in the amount of \$8.25 must be charged on all title transactions that include a complete change of ownership.

Examples of when a Title Processing Fee is charged:

- Dealer sales
- Private party sales
- Sale between family members
- Gift transactions
- Any sale or transaction that is processed involving a change of ownership
- Lien sale transaction, lease assumptions and lease terms
- Lease buyouts and at least one registered owner's full legal name is remaining on the title

A Title Processing Fee is not charged for:

- Duplicate titles
- Removing a lienholder
- Removing a name (if one name from the original title remains on the new title)
- Changing a last name if person is "one-and-the-same" (e.g., married, legal name change)
- Changing an address
- Manufacturer's Statement of Origin or Manufacturer's Certificate of Origin is in the registered owner's full legal name

SECTION 3 - COMPLETING OHV DOCUMENTS

Off-Highway Vehicle Dealer's Report of Sale (Form OHV-004)

(NAC 490.300-490.315)

An Off-Highway Vehicle Dealer's Report of Sale (ORS) is the primary document used to title an off-highway vehicle sold or leased to a Nevada resident by a licensed Nevada off-highway vehicle dealer. Only a licensed Nevada off-highway vehicle dealer may issue an ORS.

When a Nevada off-highway vehicle dealer sells an OHV, the dealer is required to complete an ORS. The dealer must submit the ORS to the Department of Motor Vehicles with the necessary title paperwork. The customer has the option of having the dealer submit for a registration decal.

If a dealer performs a VIN inspection on an OHV they did not sell, the dealer is not required to submit any paperwork to the DMV if the customer does not wish. Since OHV dealers are not expected to act in a law enforcement capacity, if the customer chooses to have the dealer submit the necessary paperwork to obtain a registration decal, the dealer <u>cannot</u> require the customer to submit for a title as well. The opposite is also true, in that, a customer may choose to have the dealer submit the necessary paperwork to obtain a title, but the dealer <u>cannot</u> require the customer to submit for a registration decal as well.

For sales to individuals, the name of the purchaser that appears on the ORS must be the full legal name as it appears on the purchaser's driver's license or state issued identification card.

A Nevada off-highway vehicle dealer may not issue an ORS to:

- Themselves
- Other off-highway vehicle dealerships wholesale off-highway vehicles to be resold by that off-highway vehicle dealership
- An out-of-state resident purchasing an off-highway vehicle in Nevada
- An out-of-state off-highway vehicle dealership when handling a sale as a courtesy delivery
- Buyers of motor vehicles subject to registration in accordance with <u>NRS 482</u> (street legal motorcycles, trailers)
- Buyers of watercraft subject to registration in accordance with <u>NRS 488</u> (boats and personal watercraft)

An ORS is issued the same day the purchase or lease of an off-highway vehicle becomes final. The date of transaction cannot be changed.

A dealer must furnish a copy of the ORS to the buyer not more than 10 days after the date the sale or lease took place in accordance with NAC 490.095.

An ORS must be issued when another off-highway vehicle dealer purchases or leases a new or used off-highway vehicle for personal or business use that they are not authorized

to resell. In addition to issuing an ORS, the selling/leasing off-highway vehicle dealer must collect and remit sales tax.

The ORS must be completed in full and all information on the ORS must match the information contained on the Manufacturer's Certificate of Origin or outstanding title.

The ORS must be typed or printed clearly in ink. If hand-printed, block and uppercase letters are recommended.

If an error is made on the ORS, do not use correction fluid or correction tape to correct the information. With the exception of the date of transaction, to correct any error:

- Draw a line through the entire error
- Print or type the correct information above the error
- Stamp or print the dealership's name
- Initial the correction

If any copy of the ORS is lost, DO NOT ISSUE A SECOND ORS. Make a photocopy of the lost ORS from the ORS book and write the following statement on the photocopy:

"I hereby certify that this is a true and exact copy of the original."

- The statement must be signed by an authorized agent of the off-highway vehicle dealership.
- After the off-highway vehicle is sold or leased, the off-highway vehicle dealer must submit a title transmittal form, the required title documents and associated fees to the Department's Carson City office to complete the transfer of ownership. The transmittal form, documents and fees must be submitted within 30 days of the transaction regardless of whether the off-highway vehicle is new or used.

Submittals for an extension of time on an ORS may be requested by the off-highway vehicle dealer (refer to Section VI of this guide for additional information).

The ORS consists of three copies distributed as follows:

 The original (white) copy must be attached to all original required title documents and forwarded to:

Nevada Department of Motor Vehicles OHV Unit 555 Wright Way Carson City, NV 89711

- The green copy is given to the purchaser or submitted by the off-highway vehicle dealer on behalf of the customer to obtain a registration decal. The off-highway vehicle must be registered within 30 days of the date on the ORS.
- The dealer's copy (yellow) is the dealer's record of sale and must be retained for 3 years from the date of transaction.

Instructions for completing the Off-Highway Vehicle Dealer's Report of Sale (Form OHV-004)

Below you will find information on the completion of the ORS. Please note: if any information is missing, the ORS will be rejected. If information is found to be missing, the purchaser will be asked to return to the dealership to have the ORS corrected. The title work will also be returned to the dealership for correction. The ORS can be corrected by drawing a line through the incorrect information, then writing the correct information above, or adding the missing data. Use a company stamp, date and sign, or initial on the margin by the correction.

Vehicle Identification Number: Completion of Form OHV-004 is the dealer's confirmation that a physical inspection of the vehicle identification number was completed. This information must match the off-highway vehicle as well as all corresponding documents. NAC 490.400 requires the vehicle identification number be used when obtaining a registration decal.

2. Off-Highway Vehicle Description:

- Year
- Make
- Model
- Type
- Fuel

NRS 490.430 requires the off-highway vehicle description be on the vehicle title.

- 3. **Date of Transaction:** NAC 490.300, 490.305, 490.310, and 490.315 define the actual date of the sale or lease of a new or used off-highway vehicle as the day the ORS is executed. This date may not be changed, extended, or altered.
- 4. Full Sale Price: Enter the full sale price of the off-highway vehicle, including the sales tax. If the off-highway vehicle was leased, enter the word "LEASED" in place of a sales amount. <u>NAC 490.052</u>, <u>NRS 372.025</u>, and <u>NRS 372.065</u> define purchase price, gross receipts, and sale price, respectively.
- 5. **County Based in:** County in which the vehicle is going to be located must be included on the ORS.
- 6. **This transaction is a:** Based on the transaction type, mark the appropriate box for sale or lease. NAC 490.300, 490.305, 490.310, and 490.315 govern off-highway vehicle sales and leases.
- 7. **Sales Tax Collected:** Based on the sale of the off-highway vehicle, indicate "YES" or "NO" by marking the appropriate box. Please note that NRS 372.105 requires Nevada licensees to collect sales tax on all retail sales in Nevada.
- 7a. If an auction is liquidating an off-highway vehicle for a government entity, and the "NO" box is checked, below the box write in "TAX EXEMPT/GOV'T FLEET SALE."
- 8. **Sold To:** Record the registered owner's full legal name exactly as it appears on the customer's driver's license, identification card, or business license. This is the name

that will be recorded on the off-highway vehicle Certificate of Title.

Customers purchasing an off-highway vehicle(s) for a business are not required to present their business license.

NRS 481.0515 requires the customer's full legal name be placed on the off-highway vehicle title.

Note:

- If the title is to read "doing business as" enter "DBA" preceding the business name.
- If the off-highway vehicle is leased, the words "Lessee" and "Lessor" must be included prior to the full legal name.
- If there is more than one Lessee, separate the Lessees with a semi-colon";"
- 9. And/Or: If the title is in more than one name, the appropriate box must be marked to indicate "and" or "or." Using "and" will require the signatures of all persons on the title to release interest in the off-highway vehicle. "Or" will allow for one person to sign the title of the two or more recorded owners, to release interest in the off-highway vehicle.
- 10. Nevada Driver's License, Identification Card Number, or FEIN for businesses: Enter the number based on the document presented during the purchase transaction. Per NRS 481.0515 the customer's full legal name must be placed on the off-highway vehicle title. The DMV will use these numbers to ensure the full legal name of the owner is placed on the title.

Note:

- If the customer does not have a Nevada driver's license or identification card, "No Nevada DL or ID" must be printed in the owner's information area.
- Customers purchasing an off-highway vehicle(s) for a business that does not have a FEIN (Federal Employer Identification Number), enter "No FEIN."
- Do not enter or use the customer's social security number.
- 11. **Date of Birth:** Record the registered owner's date of birth. The DMV will use this to identify the owner in the event the customer does not have a Nevada driver's license, identification card or FFIN.
- 12. **Phone Number:** Record the registered owner's phone number. The DMV will only use this if there is an issue that can be addressed via a phone conversation.
- 13. **E-Mail Address:** Record the registered owner's e-mail address. This is an optional field.
- 14. **Physical Address:** Record the registered owner's physical address information. NAC 490.400 requires DMV to obtain the customer's physical address. If the customer is homeless, he/she may use the address of a shelter as a physical address.

Note:

If the off-highway vehicle is leased, identify the address as "Lessee" or "Lessor."

- If there is more than one Lessee, separate the Lessees with a semi-colon ";"
- 15. Mailing Address: Record the registered owner's mailing address information. When the customer's mailing address is the same as the physical address, enter "Same." If the customer is homeless, he/she may use U.S.P.S. General Delivery as a mailing address. This is the address the purchaser's registration renewals will be mailed to. NAC 490.400 requires DMV to obtain the customer's mailing address. NAC 490.440 requires DMV to mail the registration renewal notices before the registration expires.

Note:

- If the off-highway vehicle is leased, identify the address as "Lessee" or "Lessor."
- If there is more than one Lessee, separate the Lessees with a semi-colon ";"
- 16. **Lienholder/Lessor Name:** Include the name of the lienholder or lessor and specify either lienholder or lessor. This is the legal owner of the off-highway vehicle. NAC 490.430 requires the lienholder or lessor name be placed on the title.

Note:

- Write "NONE" if there is no lien against the off-highway vehicle.
- Indicate the legal owner's title by writing "Lienholder" or "Lessor" after the legal owner's name.
- 17. **Nevada Driver's License, Identification Card Number, or FEIN for businesses:** Enter the number from the document presented during the purchase transaction. Per <u>NRS 481.0515</u>, the customer's full legal name must be placed on the off-highway vehicle title. The DMV will use these numbers to ensure the full legal names of the owners are placed on the title.

Note:

- When the lienholder or lessor is a business, enter the FEIN.
- Enter the lienholder's ELT number and the title will be processed electronically.
- When the lienholder or lessor is an individual, enter the Nevada DL or ID number.
- If the lienholder or lessor is a business and does not have a FEIN, enter "No FEIN."
- If the lienholder or lessor is an individual and does not have a Nevada DL or ID, enter "No NV DL or ID."
- 18. Physical Address: Record the legal owner's physical address information. NAC 490.400 requires DMV to obtain the customer's physical address. The title will be mailed to this address if there is not a different mailing address.
- 19. Mailing Address: Record the legal owner's mailing address information if it is different from the physical address. <u>NAC 490.400</u> requires the DMV to obtain the customer's mailing address if it is different than the physical address. The title will be mailed to this address.
- 20. **Seller's Business Name:** Enter the complete licensee's name as it appears on the Nevada DMV business license. <u>NAC 490.300</u>, <u>490.305</u>, <u>490.310</u>, and <u>490.315</u> require the name and address of the seller.

- 21. **DMV Business License Number:** NAC 490.300, 490.305, 490.310, and 490.315, enter the licensee's DMV business license number as it appears on the business license issued by the Department.
- 22. **Mailing Address:** Record the legal owner's mailing address information if it is different from the physical address. NAC 490.400 requires the DMV to obtain the customer's mailing address if it is different than the physical address. The title will be mailed to this address.
- 23. **Seller's Business Name:** Enter the complete licensee's name as it appears on the Nevada DMV business license. <u>NAC 490.300</u>, <u>490.305</u>, <u>490.310</u>, and <u>490.315</u> require the name and address of the seller.
- 24. **DMV Business License Number:** NAC 490.300, 490.305, 490.310, and 490.315, enter the licensee's DMV business license number as it appears on the business license issued by the Department.
- 25. **Mailing Address:** Enter the licensee's mailing address information in accordance with NAC 490.300, 490.305, 490.310, and 490.315.
- 26. **Authorized Representative Printed Name:** In accordance with <u>NAC 490.300</u>, <u>490.305</u>, <u>490.310</u>, and <u>490.315</u>, enter the name of the authorized representative of the business.
- 27. **Authorized Representative Signature:** The authorized representative must sign the ORS based on the requirements found in <u>NAC 490.300</u>, <u>490.305</u>, <u>490.310</u>, and 490.315.

The ORS must be properly and legibly completed. Incomplete, incorrect, or unclear information will result in the return of documents and delays for all parties involved.

Information on the ORS must match the information on the Manufacturer's Certificate of Origin or the applicable Certificate of Title.

Title fees and ownership documents must be submitted with the white copy of the ORS within 30 days of the date of sale.

A dealer may submit registration decal fees and applications with the green copy of the ORS upon the request of the customer.

The completed form must be submitted by mail to the Department of Motor Vehicles:

Nevada Department of Motor Vehicles OHV Unit 555 Wright Way Carson City, NV 89711

Off-highway vehicle transactions cannot be processed at DMV offices.

For anything other than submission of title fees for OHV sales, dealers must submit a separate payment per customer to the Department. Multiple customer transactions remitted with a single payment will be rejected.

For anything other than submission of title fees for OHV sales, funds received from a customer by an OHV dealer that are intended for the Department of Motor Vehicles must

be deposited into a financial institution, as designated by the State Treasurer, by Thursday of each week in accordance with $\frac{NRS}{353.250}$.

OFF-HIGHWAY VEH	IICLE DEALER'S	55: Carson Ci (77 <u>www</u>	HV SECTION 5 Wright Way by, NV 89711 5) 684-4381 v.dmvnv.com
	is form must be completed in fu		/ \LL
Please Type or Print Using Blue or Black Ink		Control #	
1. Vehicle Identification Number			
Vana 2			#i
Year: 2Make: 2			_
2. Type: Motorcycle Snowmobile		Side by Side	Dune Buggy
Other (Please Explain)		_	
Fuel: 2Full Sales Price: 4	County Base	d In: 5.	
6. This Transaction is a: 🔲 Sale 🔲 Lease	7. Sales T	ax Collected: Yes	No
Sold to:			□ and
Owner#1 Full Legal Name: 8As it Appears on the			
As it Appears, on the	ne Nevada Driver's License or Ideni	tification Card, or Business Nam	e
Nevada Driver's License Number or Identification	on Card Number or FEIN for	a Business: 10.	
Date of Birth: 11 Phone Nun	obor: 42	E Mail routeen 42	
Owner#2 Full Legal Name: 8As it Appears, on the			
As it Appears on the	ne Nevada Driver's License or Ideni	tification Card, or Business Nam	e
Nevada Driver's License Number or Identification	on CardNumber or FEIN for	a Business: 10.	
Date of Birth: 11 Phone Nun	nher: 12	F-Mail (Ontional): 13	
	IDOI: TEI	E Man (optional). 101	
Physical Address: 14	City	State	Zip Code
		State	Zip Code
Mailing Address: 15. Address	City	State	Zip Code
Lienholder/Lessor: 16.			
Full Legal Name of Individual	or Business		
Nevada Driver's License Number, Identification	Card Number or EEIN for a	Pusinoss: 47	
Nevada Driver's License Number, Identification	Cardinumber, or FEINTOLA	business. II.	
Physical Address: 18.			
Address	City	State	Zip Code
Mailing Address: 19. Address	City	State	Zip Code
Seller's Business Name: 20.	•		
DMV Business License Number: 21			
Mailing Address: 22			
Mailing Address: 22.	City	State	Zip Code
			-
Authorized Representative Printed Name: 23.			
Authorized Representative Signature: 24.			
Authorized Representative Signature: 24, OHV 004 (Original 1-2012)			

Application for OHV Registration Decal (Forms OHV-001A, OHV-001B, OHV-001C, OHV-001D and OHV-001E) (NAC 490.330)

The applications for off-highway vehicle registration decal are the primary documents used by Nevada residents to obtain their initial OHV registration decal.

Nevada does not require ownership documents in order for the owner of an off-highway vehicle (OHV) to obtain a registration decal. The requirements to obtain a decal are based on five different scenarios depending on the circumstances whereby the ownership of the OHV was obtained:

- When the off-highway vehicle was purchased by the current owner prior to July 1, 2012, Form OHV-001A must be completed. A vehicle identification number (VIN) inspection form (OHV-002) must be included if the OHV has never been titled or registered in Nevada.
- When the off-highway vehicle was purchased from a Nevada dealer on or after July 1, 2012, Form OHV-001B must be completed. The control number from the off-highway vehicle dealer report of sale (ORS) supplied by the selling dealer must be included on the form. The green copy of the ORS must be included.
- When the off-highway vehicle was purchased from a private party on or after July 1, 2012, Form OHV-001C must be completed. A VIN inspection form (OHV-002) must be included if the OHV has never been titled or registered in Nevada.
- When the off-highway vehicle was purchased from an out of state dealer on or after July 1, 2012, Form OHV-001D must be completed. A VIN inspection form (OHV-002) must be included if the OHV has never been titled or registered in Nevada. Proof that sales tax was paid must be included with the form.
- When the off-highway vehicle is homemade, form OHV-001E must be completed. A VIN assignment form (OHV-005) from a Nevada DMV inspection station must be included.

When a Nevada off-highway vehicle dealer sells an OHV, the dealer is required to complete an ORS. The dealer must submit the ORS to the Department of Motor Vehicles with the necessary title paperwork. The customer has the option of having the dealer submit for a registration decal.

If a dealer performs a VIN inspection on an OHV they did not sell, the dealer is not required to submit any paperwork to the DMV if the customer does not wish. Since OHV dealers are not expected to act in a law enforcement capacity, if the customer chooses to have the dealer submit the necessary paperwork to obtain a registration decal, the dealer cannot require the customer to submit for a title as well. The opposite is also true, in that, a customer may choose to have the dealer submit the necessary paperwork to obtain a title, but the dealer cannot require the customer to submit for a registration decal as well.

The owner of the OHV can either submit the decal application via mail or through a Nevada licensed OHV dealer.

If the OHV was purchased by the current owner prior to July 1, 2012, the owner must obtain a registration decal on or before June 30, 2013.

If the OHV was purchased by the current owner on or after July 1, 2012, the owner must obtain a registration decal within 30 days of purchase.

The application must be completed in full.

The application must be typed or printed clearly in ink. If hand-printed, block and uppercase letters are recommended.

If an error is made on the application, a new application must be completed.

Below is information on the completion of the registration decal applications.

Please note: if any information is missing, the application may be rejected.

Instructions for completing the Application for Off-Highway Vehicle Registration Decal for an OHV Purchased Prior to July 1, 2012

(Form OHV-001A)

OHVs purchased prior to the program implementation date of July 1, 2012 are exempt from the requirement to prove Nevada state sales tax was paid prior to obtaining a registration decal.

Part I

- 1. **Vehicle Identification Number:** Enter the complete vehicle identification number as it appears on the off-highway vehicle.
 - If the OHV does not have a VIN because the VIN has been removed or is unreadable, the OHV must be taken to a Nevada DMV inspection station.
 - NAC 490.405 requires a vehicle identification number inspection by a Nevada licensed off-highway vehicle dealer or a member of law enforcement if the OHV has never been registered in Nevada.
- 2. **Off-Highway Vehicle Description:** The Application for Registration Decal must include a complete description of the off-highway vehicle; including the year, make, model, and type. If Other is chosen as the type, a brief explanation of the OHV type must be provided.
- 3. **Date Purchased:** The date the off-highway vehicle was purchased must be included.
- 4. **County Based in:** County in which the off-highway vehicle is going to be located must be included on the application.
- 5. **Fees Due:** If a VIN assignment at a DMV inspection station was not required, total fees due to the Department of Motor Vehicles for a registration decal are \$20. If a VIN assignment was performed, total fees due to the DMV are \$22.

Part II

- 6. **Full Legal Name:** Full Legal Name of Registered Owner must be completed exactly as it appears on the owner's driver's license, identification card, or business license.
- 7. Nevada Driver's License, Identification Card Number, or FEIN for businesses:
 - If the owner does not have a Nevada driver's license or identification card, "No Nevada DL or ID" must be printed in the owner's information area.
 - Owners registering an off-highway vehicle(s) for a business that does not have a FEIN (Federal Employer Identification Number), enter "No FEIN."
 - Do not enter or use the social security number.
- 8. **Date of Birth:** Record the registered owner's date of birth. The DMV will use this to identify the owner in the event the customer does not have a Nevada driver's license, identification card, or FEIN.
- 9. **Phone Number:** Record the registered owner's phone number.

- 10. **E-Mail Address:** Record the registered owner's e-mail address.
- 11. Physical/Mailing Address: Record both the physical and mailing addresses of the owner. If the mailing address is the same as the physical address, "SAME AS ABOVE" may be entered on the mailing address line.
- 12. **Signature:** Form OHV-001A contains a declaration under penalty of perjury that the off-highway vehicle was purchased by the current owner prior to July 1, 2012.

The Application for Off-Highway Vehicle Registration Decal for an OHV Purchased Prior to July 1, 2012 (Form OHV-001A) must be properly and legibly completed. Incomplete, incorrect, or unclear information will result in the return of documents and delays for all parties involved.

Registration decal fees and all other applicable forms and fees must be submitted with the decal application.

The completed application must be taken to a licensed Nevada off-highway vehicle dealer or submitted by mail to the Department of Motor Vehicles:

Nevada Department of Motor Vehicles OHV Unit 555 Wright Way Carson City, NV 89711

Off-highway vehicle transactions cannot be processed at DMV offices.

For anything other than submission of title fees for OHV sales, dealers must submit a separate payment per customer to the Department. **Multiple customer transactions remitted with a single payment will be rejected.**

For anything other than submission of title fees for OHV sales, funds received from a customer by an OHV dealer that are intended for the Department of Motor Vehicles must be deposited into a financial institution, as designated by the State Treasurer, by Thursday of each week in accordance with NRS 353.250.



ATTN: OHV SECTION
555 Wright Way
Carson City, FIV 39711
(775) 684-4387
www.chy.nv.gov

APPLICATION FOR OFF-HIGHWAY VEHICLE REGISTRATION DECAL FOR AN OHV PURCHASED PRIOR TO JULY 1, 2012

	Form Online Registration (Form Online) and submitted) Large all-term people abreast and: 1. Total sealing insurance that meets requirements of	n vehicle" means any all-terrain vetsi capacity for all least four people, 01:	de that includes seating capaci	ity for as least two
/ehicle Ident	fication Number:			
/esr:	Make:	Model:	Date Purchased:	
OHV Type	☐ Motorcycle ☐ Snowmobile ☐ Other (Please Explain)		☐ Side-by-Side	☐ Dune Buggy
County Base	d In:			
Fees due:	Registration VIN Assignment (If Applicable)		\$20 \$2 Total Fees Due	\$ \$ \$
Part II			opposed to	-
Off-Highway	Vehicle Owner Information			
ull Legal Na	Me:	viver's License or identification Card	rie Riccipense Manus	_
Vevera Drive	er's License Number or Identification			
	Phone Number			
Physical Add			X-P	
nysica nos	Address	City	Siate	Zip Code
Vailing Addre	Address	City	Stan	Zip Code
Part III	Pagress	City	State	20 000
and any acc	tify, under penalty of perjury, under the companying documents are true and or or felony and may be punishable p	correct. I further understand t		
Applicant Si	gnature:		Date:	
	ame if OHV is registered to a			
Company no company:				

Instructions for completing the Application for Off-Highway Vehicle Registration Decal for an OHV Purchased from a Nevada Dealer after July 1, 2012 (Form OHV-001B)

Starting on the program implementation date of July 1, 2012, Nevada licensed off-highway vehicle dealers are required to supply an OHV Report of Sale to the buyers of OHVs. As such, the amount of information required on the registration decal application is reduced.

Part I

- 1. **ORS Number:** Enter the control number located in the upper right corner of the Off-Highway Vehicle Report of Sale that was provided by the Nevada dealer.
- 2. **Vehicle Identification Number:** Enter the complete vehicle identification number as it appears on the off-highway vehicle.
- 3. **Off-Highway Vehicle Description:** The Application for Registration Decal must include a complete description of the off-highway vehicle; including the year, make, model, and type. If Other is chosen as the type, a brief explanation of the OHV type must be provided.
- 4. **Date Purchased:** The date the off-highway vehicle was purchased must be included.
- 5. **Fees Due:** Total fees due to the Department of Motor Vehicles for a registration decal are \$20.

Part II

- 6. **Full Legal Name:** Full Legal Name of Registered Owner should be completed exactly as it appears on the owner's driver's license, identification card, or business license.
- 7. Nevada Driver's License, Identification Card Number, or FEIN for businesses:
 - If the owner does not have a Nevada driver's license or identification card, "No Nevada DL or ID" must be printed in the owner's information area.
 - Owners registering an off-highway vehicle(s) for a business that does not have a FEIN (Federal Employer Identification Number), enter "No FEIN."
 - Do not enter or use the social security number.
- 8. **Date of Birth:** Record the registered owner's date of birth. The DMV will use this to identify the owner in the event the customer does not have a Nevada driver's license, identification card, or FEIN.
- 9. **Phone Number:** Record the registered owner's phone number.
- 10. **E-Mail Address:** Record the registered owner's e-mail address.
- 11. **Physical/Mailing Address:** Record both the physical and mailing addresses of the owner. If the mailing address is the same as the physical address, "SAME AS ABOVE" may be entered on the mailing address line.

- 12. **Signature:** The application must be signed and dated by the registered owner.
- 13. Company Name: If the OHV is to be registered in the name of a company, include the name of the company the OHV is being registered to. Leave blank if the OHV will not be registered in the name of a company.

The Application for Off-Highway Vehicle Registration Decal for an OHV Purchased from a Nevada Dealer After July 1, 2012 (Form OHV-001B) must be properly and legibly completed. Incomplete, incorrect, or unclear information will result in the return of documents and delays for all parties involved.

The registration decal fee and the green copy of the Off-Highway Vehicle Dealer's Report of Sale (OHV-004) must be submitted with the decal application.

The completed application must be taken to a licensed Nevada off-highway vehicle dealer or submitted by mail to the Department of Motor Vehicles:

Nevada Department of Motor Vehicles OHV Unit 555 Wright Way Carson City, NV 89711

Off-highway vehicle transactions cannot be processed at DMV offices.

For anything other than submission of title fees for OHV sales, dealers must submit a separate payment per customer to the Department. **Multiple customer transactions remitted with a single payment will be rejected.**

For anything other than submission of title fees for OHV sales, funds received from a customer by an OHV dealer that are intended for the Department of Motor Vehicles must be deposited into a financial institution, as designated by the State Treasurer, by Thursday of each week in accordance with NRS 353.250.



ATTN: OHV SECTION 555 Wright Way Carson City, NV 89711 (775) 684-4381 www.ohv.nv.gov

APPLICATION FOR OFF-HIGHWAY VEHICLE REGISTRATION DECAL FOR AN OHV PURCHASED FROM A NEVADA DEALER AFTER 7/1/2012 Please Type or Print Using Blue or Black link Part I □ OHV Registration □ Large All-Terrain Vehicle Registration (Form OHV-031, Large ATV Insurance Declaration must also be completed and submitted) "Large all-terrain vehicle" means any all-terrain vehicle that includes seating capacity for at least two people abreast and 1.

Total seating capacity for at least four people; or 2. A truck bed. Large OHV Registration requires insurance that meets requirements of NRS Off-Highway Vehicle Report of Sale Control Number. Vehicle Identification Number: Year: Make: Model: Date Purchased: ☐ Snowmobile □ All Terrain Vehicle ☐ Side-by-Side ☐ Dune Buggy ☐ Other (Please Explain) County Based In: ___ Fees due: Registration \$20 Total Fees Due 20 Part II Off-Highway Vehicle Owner Information Full Legal Name: As it appears on the Nevada Driver's License or Identification Card, or Business Name Nevada Driver's License Number or Identification Card Number or FEIN for a Business: Date of Birth: Phone Number E-Mail (Optional). Physical Address: Address State: Zip Code Mailing Address: Address Zip Code Signature of Registered Owner: _ The undersigned states as part of this application to the Department of Motor Vehicles for the issuance of a registration decal for the OHV herein described, that he/she is the lawful owner of said off-highway vehicle, and will indemnify and save harmless the Department of Motor Vehicles and the State of Nevada on account of the issuance of said registration decal on said off-highway vehicle to the undersigned, as aforesaid. Date: Applicants Signature: Company name if the OHV is registered to a company. OHV 001B (Revised 05/2021)

Instructions for completing the Application for Off-Highway Vehicle Registration Decal for an OHV Purchased from a Private Party after July 1, 2012 (Form OHV-001C)

Owners of OHVs purchased from individuals that are not OHV dealers are exempt from paying Nevada State sales tax.

Part I

- 1. **Vehicle Identification Number:** Enter the complete vehicle identification number as it appears on the off-highway vehicle.
 - If the OHV does not have a VIN because the VIN has been removed or is unreadable, the OHV must be taken to a Nevada DMV inspection station.
 - NAC 490.405 requires a vehicle identification number inspection by a Nevada licensed off-highway vehicle dealer or a member of law enforcement if the OHV has never been registered in Nevada.
- 2. **Off-Highway Vehicle Description:** The Application for Registration Decal must include a complete description of the off-highway vehicle; including the year, make, model, and type. If Other is chosen as the type, a brief explanation of the OHV type must be provided.
- 3. **Date Purchased:** Enter the date the off-highway vehicle was purchased.
- 4. **County Based in:** County in which the off-highway vehicle is going to be located must be included on the application.
- 5. **Fees Due:** If a VIN assignment was not required, total fees due to the Department of Motor Vehicles for a registration decal are \$20. If a VIN assignment was performed, total fees due to the DMV are \$22.

Part II

- Full Legal Name: Full Legal Name of Registered Owner should be completed exactly as it appears on the owner's driver's license, identification card, or business license.
- 7. Nevada Driver's License, Identification Card Number, or FEIN for businesses:
 - If the owner does not have a Nevada driver's license or identification card, "No Nevada DL or ID" must be printed in the owner's information area.
 - Owners registering an off-highway vehicle(s) for a business that does not have a FEIN (Federal Employer Identification Number), enter "No FEIN."
 - Do not enter or use the social security number.
- 8. **Date of Birth:** Record the registered owner's date of birth. The DMV will use this to identify the owner in the event the customer does not have a Nevada driver's license, identification card or FEIN.
- 9. **Phone Number:** Record the registered owner's phone number.
- 10. **E-Mail Address:** Record the registered owner's e-mail address.

- 11. **Physical/Mailing Address:** Record both the physical and mailing addresses of the owner. If the mailing address is the same as the physical address, "SAME AS ABOVE" may be entered on the mailing address line.
- 12. **Signature:** Form OHV-001C contains a declaration under penalty of perjury that the current owner of the off-highway vehicle purchased the OHV from a private party and no Nevada State sales tax is due.

The Application for Off-Highway Vehicle Registration Decal for an OHV Purchased from a Private Party After July 1, 2012 (Form OHV-001C) must be properly and legibly completed. Incomplete, incorrect, or unclear information will result in the return of documents and delays for all parties involved.

Registration decal fees and all other applicable forms and fees must be submitted with the decal application.

The completed application must be taken to a licensed Nevada off-highway vehicle dealer or submitted by mail to the Department of Motor Vehicles:

Nevada Department of Motor Vehicles OHV Unit 555 Wright Way Carson City, NV 89711

Off-highway vehicle transactions cannot be processed at DMV offices.

For anything other than submission of title fees for OHV sales, dealers must submit a separate payment per customer to the Department. **Multiple customer transactions remitted with a single payment will be rejected.**

For anything other than submission of title fees for OHV sales, funds received from a customer by an OHV dealer that are intended for the Department of Motor Vehicles must be deposited into a financial institution, as designated by the State Treasurer, by Thursday of each week in accordance with NRS 353.250.

OHV

ATTN: OHV SECTION

555 Wright Way Carson City, NV 89711 (775) 684-4381 www.ohv.nv.gov

APPLICATION FOR OFF-HIGHWAY VEHICLE REGISTRATION DECAL FOR AN OHV PURCHASED FROM A PRIVATE PARTY AFTER 7/1/2012

	nents of NRS 485.185. ification Number:	111	W W W	-10	3F 3F 3F	
						30 30 3
ear.	Make:		Model.		Date Purchas	sed.
HV Type:	□ Motorcycle	□ Snowmobile	☐ All-Terrain V	ehicle	☐ Side-by-Side	☐ Dune Buggy
	☐ Other (Please	Explain)	3,000,000			100 A 100
ounty Base	d In:					
ees due:	Registration VIN Assignment	(If Applicable)			\$20 \$2	S 20
esan.	The sugaration	V Abusania)			Total Fees Due	\$
art II	alasa was salas	3,368				
m-Highway	Vehicle Owner Infor	mation				
ull Legal Na						
		As it appears on the Neva	ada Criver's License or k	ientification	n Card, or Business Name	
levada Drive					n Card, or Business Name	0
	er's License Number	r or Identification Car	rd Number or FEIN	for a Bus	siness:	r,
	er's License Number		rd Number or FEIN	for a Bus	siness:	
late of Birth	er's License Number	r or Identification Car	rd Number or FEIN	for a Bus	siness: Optional);	
ate of Birth	er's License Numbe	r or Identification Car	rd Number or FEIN	for a Bus	siness:	
ate of Birth hysical Add	er's License Number	r or Identification Car	rd Number or FEIN	for a Bus	siness; Optional); State	s Zip Code
ate of Birth: hysical Add failing Addre	er's License Number eress: Address	r or Identification Car	rd Number or FEIN	for a Bus	siness: Optional);	s Zip Code
Date of Birth Physical Add Mailing Addre Part III	ress:Address Address	r or Identification Car Phone Number	ofty	for a Bus E-Mail (C	siness;	zip Code Zip Code
hate of Birth; hysical Add failing Addre art III I hereby cer	ress: Address Address tify, under penalty o	r or Identification Cal Phone Number	Oity aws of the State of	for a Bus E-Mail (C	State State State State	Zip Code Zip Code this application
Date of Birth: Physical Add Mailing Addre Part III I hereby cer and any acc	ress: Address Address tify, under penalty of	r or Identification Cal Phone Number	Oity aws of the State of rect.) further under	for a Bus E-Mail (C Nevada stand tha	siness;	Zip Code Zip Code this application
Date of Birth: Physical Add Mailing Addre Part III I hereby cer and any acc	ress: Address Address tify, under penalty of	r or Identification Cal Phone Number f perjury under the I	Oity aws of the State of rect.) further under	for a Bus E-Mail (C Nevada stand tha	State State State State	Zip Code Zip Code this application
Date of Birth: Physical Add Mailing Addre Part III I hereby cer and any acc	ress:Address ess:Address tify, under penalty of companying docume or or felony and may	r or Identification Car Phone Number f perjury, under the l ents are true and con y be punishable purs	Oity aws of the State of rect.) further under	for a Bus E-Mail (C Nevada stand tha 30.	State State State State	Zip Code Zip Code this application
Physical Add Physical Addre Part III I hereby cer and any acc misdemean	er's License Number ress: Address Address Address tify, under penalty of companying docume or or felony and may gnature:	r or Identification Car Phone Number f perjury under the I ents are true and con y be punishable purs	City Sity aws of the State of rect.) further under suant to NRS 193.1.	for a Bus E-Mail (C Nevada stand tha 30.	State State State that all statements in at any misstatement of	Zip Code Zip Code this application
hate of Birth; Thysical Add Tailing Addre Tart III I hereby cer and any acc misdemean	ress:Address ess:Address tify, under penalty of companying docume or or felony and may	r or Identification Car Phone Number f perjury under the I ents are true and con y be punishable purs	City Sity aws of the State of rect.) further under suant to NRS 193.1.	for a Bus E-Mail (C Nevada stand tha 30.	State State State that all statements in at any misstatement of	Zip Code Zip Code this application

Instructions for completing the Application for Off-Highway Vehicle Registration Decal for an OHV Purchased from an Out of State Dealer after July 1, 2012 (Form OHV-001D)

Beginning on the program implementation date of July 1, 2012, the owner of an OHV purchased from an OHV dealer licensed in a state other than Nevada must show proof sales tax was paid. Therefore, this form contains a declaration by the owner that proof of sales tax paid from the Department of Taxation is included with the application.

Part I

- 1. **Vehicle Identification Number:** Enter the complete vehicle identification number as it appears on the off-highway vehicle.
 - NAC 490.405 requires a vehicle identification number inspection by a Nevada licensed off-highway vehicle dealer or a member of law enforcement if the OHV has never been registered in Nevada.
- 2. **Off-Highway Vehicle Description:** The Application for Registration Decal must include a complete description of the off-highway vehicle; including the year, make, model, and type. If Other is chosen as the type, a brief explanation of the OHV type must be provided.
- 3. **Date of Sale:** Enter the date the off-highway vehicle was purchased.
- 4. **Full Sales Price:** Enter the full sales price of the off-highway vehicle.
- 5. **County Based in:** County in which the off-highway vehicle is going to be located must be included on the application.
- 6. **Sales Tax Paid:** For an OHV purchased from an out of state dealer, the owner must obtain a Use Tax Clearance Certificate from the Nevada Department of Taxation to show sales tax was paid. The certificate must be included with the application for registration decal.
- 7. **Fees Due:** Total fees due to the Department of Motor Vehicles for the registration decal are \$20.

Part II

- Full Legal Name: Full Legal Name of Registered Owner should be completed exactly as it appears on the owner's driver's license, identification card, or business license.
- 9. Nevada Driver's License, Identification Card Number, or FEIN for businesses:
 - If the owner does not have a Nevada driver's license or identification card, "No Nevada DL or ID" must be printed in the owner's information area.
 - Owners registering an off-highway vehicle(s) for a business that does not have a FEIN (Federal Employer Identification Number), enter "No FEIN."
 - Do not enter or use the social security number.
- 10. **Date of Birth:** Record the registered owner's date of birth. The DMV will use this

to identify the owner in the event the customer does not have a Nevada driver's license, identification card, or FEIN.

- 11. **Phone Number:** Record the registered owner's phone number.
- 12. **E-Mail Address:** Record the registered owner's e-mail address.
- 13. **Physical/Mailing Address:** Record both the physical and mailing addresses of the owner. If the mailing address is the same as the physical address, "SAME AS ABOVE" may be entered on the mailing address line.
- 14. **Signature:** The application must be signed and dated by the registered owner.
- 15. Company Name: If the OHV is to be registered in the name of a company, include the name of the company the OHV is being registered to. Leave blank if the OHV will not be registered in the name of a company.

The Application for Off-Highway Vehicle Registration Decal for an OHV Purchased from an Out of State Dealer After July 1, 2012 (Form OHV-001D) must be properly and legibly completed. Incomplete, incorrect, or unclear information will result in the return of documents and delays for all parties involved.

Registration decal fees and all other applicable forms and fees must be submitted with the decal application.

The completed application must be taken to a licensed Nevada off-highway vehicle dealer or submitted by mail to the Department of Motor Vehicles:

Nevada Department of Motor Vehicles OHV Unit 555 Wright Way Carson City, NV 89711

Off-highway vehicle transactions cannot be processed at DMV offices.

For anything other than submission of title fees for OHV sales, dealers must submit a separate payment per customer to the Department. Multiple customer transactions remitted with a single payment will be rejected.

For anything other than submission of title fees for OHV sales, funds received from a customer by an OHV dealer that are intended for the Department of Motor Vehicles must be deposited into a financial institution, as designated by the State Treasurer, by Thursday of each week in accordance with NRS 353.250.

ATTN: OHV SECTION 555 Wingin Way Carson City, NV 99711 (775) 584-4381 Fax (775) 684-4369 wowledge nv.gov

	Print Using Blue or Bla	ck ink			
Part I □ OHV Regis □ Large All-T	errain Vehicle Regit and submitt people abreast	ed) Large all-terrain vel	.031, Large ATV Insurant ride" means any all-terrain vehic acty for all-teast four people; 01 2 S. 465 185	de that includes seating capaci	city for all feast live.
Vehicle Identi	fication Number:	Total repair to the party of th	3400,100		
Year:	Make:		Model:	Date of Sale:	
OHV Type:	☐ Motorcycle	☐ Snowmobile	☐ All Terrain Vehicle	☐ Side-by-Side	□ Dune Buggy
	☐ Other (Please	Explain)			
Full Sales Pri		0.134	County Besed In:		
		THE PARTY NAMED IN		A THE WAY IN PRO-	con le cons
		tax paid with a Use	Tax Clearance Certificate	from the Nevada Depar	
Fees due:	Registration		\$20	Total Fees Due	\$ <u>20</u>
Though III					
Part II	California Managaria	in the			
Off-Highway	Vehicle Owner Infor	mation			
	me:		da Driver's Lloense of Identificat	on Card, or Business Name	
Off-Highway \	me: r's License Number	As it appears on the Neva	d Number or FEIN for a B		
Off-Highway \	me: r's License Number	As it appears on the Neva	d Number or FEIN for a B		
Off-Highway \ Full Legal Na Nevada Drive	me: r's License Number	As it appears on the Neva	d Number or FEIN for a B	usiness:	
Off-Highway \ Full Legal Nai Nevada Drive Date of Birth:	me: r's License Number 	As it appears on the Neva	nd Number or FEIN for a B	usiness:(Optional):	
Off-Highway \ Full Legal Nai Nevada Drive Date of Birth:	r's License Number ress: Address	As it appears on the Neva	nd Number or FEIN for a B	usiness:(Optional):	
Off-Highway North Control of State of Birth Physical Address Mailing Address North Control of State of	ress: Address Address	As it appears on the Neva	ed Number or FEIN for a B E-Mail (usiness:(Optional):State	Zip Gode
Off-Highway Neveda Drive Date of Birth Physical Addre Mailing Addre	r's License Number ress: Address Address Registered Owner	As il appears on the Neva or Identification Car Phone Number:	Gily	usiness: (Optional): State	Zip Case Zip Case
Off-Highway Nevada Drive Date of Birth Physical Addre Signature of F The undersigneds of the Isaace harmles	ress: Address Registered Owner ned states as part of OHV herein describs the Department of	As it appears on the Neva or Identification Car Phone Number:	Gity City Department of Motor V a lawful owner of said off-h the State of Nevada on a	usiness: (Optional): State State ehicles for the issuance	Zip Code Zip Code of a registration I indemnify and
Off-Highway Nevada Drive Date of Birth Physical Addre Signature of F The undersigneds of the Isaace harmles	r's License Number ress: Address Registered Owner ned states as part of OHV herein describ s the Department of off-highway vehicle	As it appears on the Neva or Identification Car Phone Number:	Gily Department of Motor V. a lawful owner of Said off-hithe State of Nevada on a as aforesaid.	usiness: (Optional): State State ehicles for the issuance	Zip Code Zip Code of a registration I indemnify and
Off-Highway Nevada Drive Date of Sirth. Physical Addre Signature of F The undersigned for the Isaac	ress: Address Address Registered Owner ned states as part o OHV herein describ s the Department of off-highway vehicle	or Identification Car Phone Number: f this application to t ed, that he/she is the Motor Vehicles and to the undersigned,	City City City City A Department of Motor V a lawful owner of said off-h the State of Nevada on a as aforesaid.	usiness: (Optional): State State ehicles for the issuance oppount of the issuance of	Zip Code Zip Code of a registration I indemnify and
Off-Highway Nevada Drive Date of Sirth. Physical Addre Signature of F The undersigned for the Isaac	ress: Address Address Registered Owner ned states as part o OHV herein describ s the Department of off-highway vehicle	As it appears on the Neva or Identification Car Phone Number:	City City City City A Department of Motor V a lawful owner of said off-h the State of Nevada on a as aforesaid.	usiness: (Optional): State State ehicles for the issuance oppount of the issuance of	Zip Code Zip Code of a registration I indemnify and

Instructions for completing the Application for Off-Highway Vehicle Registration Decal for a Homemade OHV (Form OHV-001E)

Owners of OHVs that are homemade or constructed from a manufactured kit must attest that the parts and materials used to construct the OHV were lawfully acquired.

The OHV must be taken to a Nevada DMV inspection station to have a vehicle identification number inspection completed. Once completed the OHV-001E and the OHV-002 must be mailed to the OHV Department to have a VIN assigned.

Part I

- 1. **Off-Highway Vehicle Description:** The Application for Registration Decal must include a complete description of the off-highway vehicle; including the year, make, model, and type. If Other is chosen as the type, a brief explanation of the OHV type must be provided.
- 2. **Date:** Enter the date the application was completed.
- 3. **Comments:** Enter comments relative to the acquisition or construction of the OHV.
- 4. **Full Legal Name:** Full Legal Name of Registered Owner should be completed exactly as it appears on the owner's driver's license, identification card, or business license.
- 5. Nevada Driver's License, Identification Card Number, or FEIN for businesses:
 - If the owner does not have a Nevada driver's license or identification card, "No Nevada DL or ID" must be printed in the owner's information area.
 - Owners registering an off-highway vehicle(s) for a business that does not have a FEIN (Federal Employer Identification Number), enter "No FEIN."
 - Do not enter or use the social security number.
- 6. **Date of Birth:** Record the registered owner's date of birth. The DMV will use this to identify the owner in the event the customer does not have a Nevada driver's license, identification card, or FEIN.
- 7. **Phone Number:** Record the registered owner's phone number.
- 8. **E-Mail Address:** Record the registered owner's e-mail address.
- 9. **Physical/Mailing Address:** Record both the physical and mailing addresses of the owner. If the mailing address is the same as the physical address, "SAME AS ABOVE" may be entered on the mailing address line.
- 10. **County Based in:** County in which the off-highway vehicle is going to be located must be included on the application.
- 11. **Fees Due:** The fee due to the Department of Motor Vehicles for a registration decal is \$20 and an additional \$2 is due for the vehicle identification number assignment, for a total of \$22.
- 12. **Signature:** Form OHV-001E contains a declaration under penalty of perjury that the owner of the off-highway vehicle built the OHV from parts and materials on hand,

purchased the materials from a supplier, assembled it from a manufactured kit, purchased it "as is" from a builder or otherwise lawfully acquired the OHV.

The Application for Off-Highway Vehicle Registration Decal for a Homemade OHV (Form OHV-001E) must be properly and legibly completed. Incomplete, incorrect, or unclear information will result in the return of documents and delays for all parties involved.

Registration decal fees and all other applicable forms and fees must be submitted with the decal application.

The completed application must be taken to a licensed Nevada off-highway vehicle dealer or submitted by mail to the Department of Motor Vehicles:

Nevada Department of Motor Vehicles OHV Unit 555 Wright Way Carson City, NV 89711

Off-highway vehicle transactions cannot be processed at DMV offices.

For anything other than submission of title fees for OHV sales, dealers must submit a separate payment per customer to the Department. **Multiple customer transactions remitted with a single payment will be rejected.**

For anything other than submission of title fees for OHV sales, funds received from a customer by an OHV dealer that are intended for the Department of Motor Vehicles must be deposited into a financial institution, as designated by the State Treasurer, by Thursday of each week in accordance with NRS 353.250.



ATTN: OHV SECTION 555 Wright Way Carson City, NV 8971 (775) 684-4381 www.ohv.nv.gev

Part I □ OHV Regis	Ferrain Vehicle Registra and submitted people abreast and	nk stion (Form OHV-0) Large al-terran vehic	31, Large ATV Insurance de means any all-terrain vehicle by for all least four people: 07.2 / 485.185.	Declaration must als	ty for an least two
Year:	Make:	Mo	del:	Date	
OHV Type:	☐ Motorcycle ☐ Other (Please Ex	The second second second	☐ All Terrain Vehicle	☐ Side-by-Side	□ Dune Buggy
Comments: _					
Full Legal Na	ume:	appears on the Neutral	a Driver's License or Identification	Card or Business Name	
Nevada Drive		The second second second	Number or FEIN for a Bus		
Date of Birth:	Ph	one Number	E-Mail (C	optional):	
Physical Add	ress:		Olle	Steele	Zip Code
Monto L Adde			City	State	Zp Code
Mailing Addre	Address		City	State	Zip Code
County Base	d Inc				
Fees due:	Registration			\$20	\$ 20
	VIN Assignment			\$2 Total Fees Due	S
Part II					
and any acc	companying documents or or felony and may be	are true and come punishable pursua	ws of the State of Neveda ct. I further understand tha ant to NRS 193,130.	t any misstatement of	
Approant St	gnature.			Date.	
Company ne company	ame if OHV is registere	d to s	=		

Application for Duplicate Off-Highway Vehicle Registration Decal (Form OHV-008)

(NRS 490.082)

The Application for Duplicate Off-Highway Vehicle Registration Decal is used when the current unexpired registration decal is lost, stolen, or mutilated and the registered owner wishes to purchase a duplicate decal.

The duplicate decal will have the same expiration date as the decal that was lost, stolen, or mutilated.

The owner of the OHV can either submit the duplicate decal application via mail or through a Nevada licensed OHV dealer.

The application must be completed in full.

The application must be typed or printed clearly in ink. If hand-printed, block and uppercase letters are recommended.

If an error is made on the application, a new application must be completed.

Below is information on the completion of the registration decal applications. Please note: if any information is missing, the application may be rejected.

Instructions for completing the Application for Duplicate Off-Highway Vehicle Registration Decal (Form OHV-008)

- 1. **Vehicle Identification Number:** Enter the complete vehicle identification number as it appears on the off-highway vehicle.
- 2. **Off-Highway Vehicle Description:** The Application for Duplicate OHV Registration Decal must include a complete description of the off-highway vehicle; including the year, make, model, and type. If Other is chosen as the type, a brief explanation of the OHV type must be provided.
- 3. **Date of Application:** Enter the date the application was submitted.
- 4. **Decal Expiration Date:** Enter the expiration date located in the upper right corner of the registration decal. Leave blank if the date is not available.
- 5. **Decal Number:** Enter the series of six large numbers on the registration decal. Leave blank if the decal number is not available.
- 6. **Fees Due:** Total fees due to the Department of Motor Vehicles for the duplicate registration decal are \$5.
- 7. **Full Legal Name:** Full Legal Name of Registered Owner should be completed exactly as it appears on the owner's driver's license, identification card, or business license.

8. Nevada Driver's License, Identification Card Number, or FEIN for businesses:

If the owner does not have a Nevada driver's license or identification card, "No Nevada DL or ID" must be printed in the owner's information area.

- Owners registering an off-highway vehicle(s) for a business that does not have a FEIN (Federal Employer Identification Number), enter "No FEIN."
- Do not enter or use the social security number.
- 9. **Date of Birth:** Record the registered owner's date of birth. The DMV will use this to identify the owner in the event the customer does not have a Nevada driver's license, identification card or FEIN.
- 10. **Phone Number:** Record the registered owner's phone number.
- 11. **E-Mail Address:** Record the registered owner's e-mail address.
- 12. **Physical/Mailing Address:** Record both the physical and mailing addresses of the owner. If the mailing address is the same as the physical address, "SAME AS ABOVE" may be entered on the mailing address line.
- 13. Previous Physical Address: If the physical address noted in Step 12 above is a new address, the previous physical address should be entered. Leave blank if the physical address has not changed.
- 14. Previous Mailing Address: If the mailing address noted in Step 12 above is a new address, the previous mailing address should be entered. Leave blank if the mailing address has not changed.
- 15. **Signature:** The application must be signed and dated by the registered owner.

The Application for Duplicate Off-Highway Vehicle Registration Decal (Form OHV-008) must be properly and legibly completed. Incomplete, incorrect, or unclear information will result in the return of documents and delays for all parties involved.

Duplicate registration decal fees must be submitted with the duplicate decal application.

The completed application must be taken to a licensed Nevada off-highway vehicle dealer or submitted by mail to the Department of Motor Vehicles:

Nevada Department of Motor Vehicles OHV Unit 555 Wright Way Carson City, NV 89711

Off-highway vehicle transactions cannot be processed at DMV offices.

For anything other than submission of title fees for OHV sales, dealers must submit a separate payment per customer to the Department. Multiple customer transactions remitted with a single payment will be rejected.

For anything other than submission of title fees for OHV sales, funds received from a customer by an OHV dealer that are intended for the Department of Motor Vehicles must be deposited into a financial institution, as designated by the State Treasurer, by Thursday of each week in accordance with NRS 353.250.



ATTN: OHV SECTION

555 Wright Way Carson City, NV 89711 (775) 684-4381 Fax (775) 684-4369 www.ohy.nv.gov

APPLICATION FOR DUPLICATE OFF-HIGHWAY VEHICLE REGISTRATION DECAL

NRS 490.082 and 490.105

- There is a \$5 fee for a duplicate registration decal.
- Make check or money order payable to the Department of Motor Vehicles. Do not send cash.
- If paying by credit or debit card, please use form OHV-013. Payment Authorization

□ OHV Regi: □ Large All-1	Terrain Vehicle Re and subm people abrea	gistration (Form Ohitted) "Large all-terrain	IV-031, Large ATV Insur vehicle" means any all-terrain v apacity for at least four people, NRS 485 185	ehicle that includes	seating capacity for	at least two
Vehicle Ident	ification Number:					
Year:	Make;		Model		Date	
OHV Type:	☐ Motorcycle ☐ Other (Pleas	□ Snowmobile se Explain)	□ Ali Terrain Vehicle	☐ Side by Side	□ Dune Bu	9 99
Decal Expiration	on Date:		Decal Number		_	
Fees due:			Duplicate Decal Fe	e 5	5	
			Total Fees Due	5	5	
	ess has changed,	please note previ	d to the address on file wi ous and new addresses	below.	N.L.	
on Legal 140		As it appeare on the Mi	ovaria Privar a License or Identi			
	er's License Numb		evada Driver's License or Identi Card Number or FEIN for			
	200-201-00		Card Number or FEIN for	a Business:		
Nevada Drive		er or Identification C	Card Number or FEIN for	a Business:		
Nevada Drive		er or Identification (Card Number or FEIN for	a Business:		Zip Coole
Vevada Drive Date of Birth: Physical Add	ress:	er or Identification C Phone Number: _ Address	Card Number or FEIN for E-M	a Business:	State	
Nevada Drive Date of Birth Physical Add Mailing Addre	ress:	er or Identification C Phone Number: _ Address Address	Card Number or FEIN for E-M Dity Dity	a Business:		Zip Code Zip Code
Nevada Drive Date of Birth Physical Add Mailing Addre	ress:	er or Identification C Phone Number: _ Address	Card Number or FEIN for E-M Dity Dity	a Business:	State	
Nevada Drive Date of Birth Physical Add Mailing Addre f at a new a	ress:	Phone Number Address Address Address	Card Number or FEIN for E-M Dity Dity Sity	a Business:	State State	Zip Code
Vevada Drive Date of Birth Physical Add Mailing Addre fat a new ac	ress: ess: ddress, please no vsical Address;	er or Identification C Phone Number: _ Address Address	Card Number or FEIN for E-M Dity Dity	a Business:	State	
Nevada Drive Date of Birth Physical Add Mailing Addre f at a new acceptance	ress:ess:ddress, please no	Phone Number Address Address Address	Card Number or FEIN for E-M Dity Dity Sity	a Business:	State State	Zip Code

Application for Off-Highway Vehicle Registration Renewal (Form OHV-012)

(NRS 490.082)

The Application for Off-Highway Vehicle Registration Renewal is used when the renewal notice has not been received in a timely manner or is unavailable, and the customer wishes to renew the OHV registration by mail or with an OHV dealer.

If the owner of the OHV wishes to renew the OHV registration by mail or with an OHV dealer and the renewal notice is available, or if the customer wishes to renew the OHV registration using the DMV website, it is not necessary to submit this form.

If the application is postmarked after the expiration date of the current registration decal, a \$10 late fee must be included in addition to the renewal fee.

The application must be completed in full.

The application must be typed or printed clearly in ink. If hand-printed, block and uppercase letters are recommended.

If an error is made on the application, a new application must be completed.

Below is information on the completion of the registration renewal application. Please note: if any information is missing, the application may be rejected.

Instructions for completing the Application for Off-Highway Vehicle Registration Renewal (Form OHV-012)

- 1. **Vehicle Identification Number**: Enter the complete vehicle identification number as it appears on the off-highway vehicle.
- 2. **Off-Highway Vehicle Description:** The Application for Duplicate OHV Registration Decal must include a complete description of the off-highway vehicle; including the year, make, model, and type. If Other is chosen as the type, a brief explanation of the OHV type must be provided.
- 3. **Date of Application:** Enter the date the application was submitted. PLEASE NOTE This is not the date the DMV will use to determine if a late fee is due. The date the application is postmarked by the postal service is the date used to determine if a late fee is due.
- 4. **Decal Expiration Date:** Enter the expiration date located in the upper right corner of the registration decal.
- 5. **Decal Number:** Enter the series of six large numbers on the registration decal.
- 6. **Fees Due:** Total fees due to the Department of Motor Vehicles for the registration decal are \$20. If the registration is being renewed after the expiration of the current decal, a \$10 late fee must also be included. No exceptions will be allowed.
- 7. **Full Legal Name:** Full Legal Name of Registered Owner should be completed exactly as it appears on the owner's driver's license, identification card, or business license.

8. Nevada Driver's License, Identification Card Number, or FEIN for businesses:

- If the owner does not have a Nevada driver's license or identification card, "No Nevada DL or ID" must be printed in the owner's information area.
- Owners registering an off-highway vehicle(s) for a business that does not have a FEIN (Federal Employer Identification Number), enter "No FEIN."
- Do not enter or use the social security number.
- 9. **Date of Birth:** Record the registered owner's date of birth. The DMV will use this to identify the owner in the event the customer does not have a Nevada driver's license, identification card, or FEIN.
- 10. **Phone Number:** Record the registered owner's phone number.
- 11. **E-Mail Address:** Record the registered owner's e-mail address.
- 12. **Physical/Mailing Address:** Record both the physical and mailing addresses of the owner. If the mailing address is the same as the physical address, "SAME AS ABOVE" may be entered on the mailing address line.
- 13. **Previous Physical Address:** If the physical address noted in Step 12 above is a new address, the previous physical address should be entered. Leave blank if the physical address has not changed.
- 14. **Previous Mailing Address:** If the mailing address noted in Step 12 above is a new address, the previous mailing address should be entered. Leave blank if the mailing address has not changed.
- 15. **Signature:** The application must be signed and dated by the registered owner.

The Application for Off-Highway Vehicle Registration Renewal (Form OHV-012) must be properly and legibly completed. Incomplete, incorrect, or unclear information will result in the return of documents and delays for all parties involved.

The registration decal fee and late fee (if applicable) must be submitted with the application.

The completed application must be taken to a licensed Nevada off-highway vehicle dealer or submitted by mail to the Department of Motor Vehicles:

Nevada Department of Motor Vehicles OHV Unit 555 Wright Way Carson City, NV 89711

Off-highway vehicle transactions cannot be processed at DMV offices.

For anything other than submission of title fees for OHV sales, dealers must submit a separate payment per customer to the Department. Multiple customer transactions remitted with a single payment will be rejected.

For anything other than submission of title fees for OHV sales, funds received from a customer by an OHV dealer that are intended for the Department of Motor Vehicles must be deposited into a financial institution, as designated by the State Treasurer, by Thursday of each week in accordance with NRS 353.250.



ATTN: OHV SECTION
555 Wright Way
Carson City, NV 89711
Phone (775) 684-4381
Fax (775) 684-4369
www.ghv.nv.gov

APPLICATION FOR OFF-HIGHWAY VEHICLE REGISTRATION RENEWAL

_ quigo ruir i	errain Vehicle Re	egistration /Form Of	IV-031. Large ATV Insu	rrance Declaration	must also be	completed
	and subm people abres	titted) 'Large all-terrain	vehicle" means any all-terrain apacity for at least four people	vehicle that includes ser	ating capacity for a	it least two
/ehicle Ident	ification Number:					
	Make:		Model	1 1 1	Date	1 1
Year OHV Type:		□ Snowmobile	□ All Terrain Vehicle	☐ Side by Side		ov.
		se Explain)				
0.0-00/			TANK			
Decal Expiration	on Date:		Decal Number		- L	
ees due:	Registration R	lenewal Fee:		520	82	20
	Late Fee:			510	5	
	Late Fee:		τ	\$10 otal Fees Due	\$	=
	Owner Name. The		To d to the address on file voous and new addresse	otal Fees Due with DMV	\$	3
f your addre	Owner Name. The ess has changed	l, please note previ	d to the address on file v ous and new addresse	otal Fees Due with DMV. s below.	\$	
lf your addre	Owner Name. The ess has changed me:	As it appears on the N	d to the address on file v ous and new addresse evada Driver's License or Iden	otal Fees Due vith DMV. s below.		
lf your addre Full Legal Na Nevada Drive	Owner Name. The ess has changed ime: er's License Numb	As it appears on the Noter or Identification (d to the address on file vous and new addresse evada Driver's License or Iden Card Number or FEIN for	otal Fees Due vith DMV. s below. httlication Card, or Busine r a Business:		
lf your addre Full Legal Na Nevada Drive	Owner Name. The ess has changed ime: er's License Numb	As it appears on the Noter or Identification (d to the address on file v ous and new addresse evada Driver's License or Iden	otal Fees Due vith DMV. s below. httlication Card, or Busine r a Business:		
lf your addre Full Legal Na Nevada Drive Date of Birth	Owner Name. The ess has changed ime: er's License Numb	As it appears on the Noter or Identification (d to the address on file vous and new addresse evada Driver's License or Iden Card Number or FEIN for	otal Fees Due vith DMV. s below. httlication Card, or Busine r a Business:		
If your addre Full Legal Na Nevada Drive Date of Birth Physical Add	Owner Name. The ess has changed ime: er's License Numb ress:	As it appears on the Nober or Identification (Phone Number	d to the address on file vous and new addresse evada Driver's License or Iden Card Number or FEIN for E-I	otal Fees Due vith DMV. s below. httlication Card, or Busine r a Business:		
If your addre Full Legal Na Nevada Drive Date of Birth Physical Add	Owner Name. The ess has changed ime: er's License Numb ress:	As it appears on the Noter or Identification (d to the address on file vous and new addresse evada Driver's License or Iden Card Number or FEIN for E-I	otal Fees Due vith DMV. s below. httlication Card, or Busine r a Business:		
If your addre Full Legal Na Nevada Drive Date of Sirth Physical Addre Mailing Addre	Owner Name. The ess has changed me: er's License Numb eress:	As it appears on the Nober or Identification (Phone Number	d to the address on file vous and new addresse evada Driver's License or Iden Card Number or FEIN for E-I City	otal Fees Due vith DMV. s below. httlication Card, or Busine r a Business:	State	Zip Cad≘
If your addre Full Legal Na Nevada Drive Date of Birth Physical Add Mailing Addre	Owner Name. The ess has changed me: er's License Numb eress:	As it appears on the Nober or Identification (Phone Number Address Address ote previous addre	d to the address on file vous and new addresse evada Driver's License or Iden Card Number or FEIN for E-I City	otal Fees Due vith DMV. s below. httlication Card, or Busine r a Business:	State State	Zip Cad≘
If your addre Full Legal Na Nevada Drive Date of Birth Physical Add Mailing Addre	Owner Name. The ess has changed ime: er's License Numb ress: ess: ddress, please n	As it appears on the Nober or Identification (Phone Number Address	d to the address on file vous and new addresse evada Driver's License or Iden Card Number or FEIN for E-I City	otal Fees Due vith DMV. s below. httlication Card, or Busine r a Business:	State	Zip Cad≘
If your address Full Legal Na Nevada Drive Date of Birth Physical Add Mailing Address If at a new as Previous Phy	Owner Name. The ess has changed ime: er's License Numb ress: ess: ddress, please n	As it appears on the Nober or Identification (Phone Number Address Address ote previous addre	d to the address on file vous and new addresse evada Driver's License or Iden Card Number or FEIN for E-I City City ss below.	otal Fees Due vith DMV. s below. httlication Card, or Busine r a Business:	State State	Zip Code Zip Code
If your address Full Legal Na Nevada Drive Date of Birth Physical Add Mailing Address If at a new as Previous Phy	Owner Name. The ess has changed ime: er's License Numb ress: ess: ddress, please n sical Address:	As it appears on the Nober or Identification (Phone Number Address Address ote previous addre	d to the address on file vous and new addresse evada Driver's License or Iden Card Number or FEIN for E-I City City ss below.	otal Fees Due vith DMV. s below. httlication Card, or Busine r a Business:	State State	Zip Code Zip Code

Lease Terminations

Lease Assumption means a complete change of registered owner (lessee). The original lessee has turned the off-highway vehicle back to the lessor/dealer and it has been leased to another person. The transaction is handled as a new sale or lease.

Lease Buyout (Termination) means a person or business leasing an off-highway vehicle that terminates the lease by purchasing the off-highway vehicle. This constitutes a sale and is processed as a new transaction.

An Off-Highway Vehicle Dealer's Report of Sale (ORS) must be completed when a lease is terminated as a result of purchase of an off-highway vehicle. If the owner information remains the same as it was during the lease period, the dealer shall:

- Print "Lease Termination" across the top of the ORS
- Attach the completed and properly released Certificate of Title and the \$28.25 title fee.
- Submit all three copies of the ORS and the supporting documentation to the Department
- Mark the appropriate box to indicate Sales Tax Collected. Nevada dealers are required to collect sales tax on all retail sales in Nevada, including lease terminations, lease assumption, and lease buyouts.

The Department's Carson City office will issue a new registration decal for the off-highway vehicle removing the lease information, and mail it to the registered owner. Include \$5 for the new registration decal.

If there are changes in the registered owner information, but there is not a complete transfer of ownership or lease assumption, the dealer shall:

- Print "Lease Termination-Correction" across the top of the ORS; and
- Give the green copy of the ORS that shows the modified information to the customer.
- Mark the appropriate box to indicate Sales Tax Collected. Nevada dealers are required to collect sales tax on all retail sales in Nevada, including lease terminations, lease assumption, and lease buyouts.

The customer will pay the title fee at the time the new registration decal is issued.

Lease Assumptions

A lease assumption is a complete change in the registered owner (lessee). The seller or leasing company handles the transaction as a new sale or lease.

A new Off-Highway Vehicle Dealer's Report of Sale (ORS) must be issued and submitted with the required documents and title if a licensed Nevada dealer completes the transaction. Mark the appropriate box to indicate Sales Tax Collected. Nevada dealers are required to collect sales tax on all retail sales in Nevada, including lease terminations, lease assumptions, and lease buyouts.

The purchase price area of the ORS must indicate, "Lease assumption."

- The dealer must provide the green copy of the ORS to the customer.
- The white copy of the ORS and original title documents must be submitted by the dealerto the Department's Carson City office.
- The \$20.00 title fee along with the \$8.25 title processing fee must be submitted with the title documents when they are sent to the Department's Carson City office.

Selling Governmental Agency Vehicles

NRS 372.040, 372.055, and 372.325

Dealer licensed to auction:

One or more of your auctioneers may be hired or contracted to assist a governmental agency with the sale or liquidation of one or more of their off-highway vehicles.

If the fee is a flat fee that is not a commission, fee, or other form of compensation derived or associated with the sale of each vehicle or group of vehicles, DO NOT:

- Sign onto the title
- Issue an ORS

<u>IMPORTANT:</u> Nevada sales tax exemptions apply to Nevada Government and U.S. Government off-highway vehicles only. Government off-highway vehicles (state owned) from other states that are brought into Nevada for retail sale, when sold by a licensed dealer or licensed dealer auction, are subject to the collection of sales tax.

Note: Sales tax exemptions only apply to the first sale of U.S. Government owned offhighway vehicles being sold, no matter where they are sold or purchased.

Government off-highway vehicles (owned by another state) that are purchased in another state and not registered in that state, then brought to Nevada to be registered, are subject to Nevada state sales tax.

Dealer licensed to auction:

One or more of your auctioneers are hired or contracted to assist a governmental agency with the sale or liquidation of one or more of their off-highway vehicles.

If the fee is a commission, fee, or other form of compensation derived or associated with the sale of each off-highway vehicle or group of off-highway vehicles; or the fee is for the sale of each off-highway vehicle from each buyer, YOU MUST:

<u>Issue a Dealer's Report of Sale</u> <u>NAC 490.310</u>

On the first public sale of governmental off-highway vehicles, you still DO NOT sign onto the title unless you are taking "ownership" of the off-highway vehicle prior to selling it to the public or another dealer. See Section 2 for instructions on how to complete and process the off-highway vehicle title.

Off-Highway Vehicle Bill of Sale

(Form OHV-006)

An Off-Highway Vehicle Bill of Sale releases interest in an off-highway vehicle and must be accompanied by a Certificate of Title or other ownership documents.

All areas of the Off-Highway Vehicle Bill of Sale must be completed in full, and either typed or printed in ink. If alterations, corrections, or erasures are made, a new form must be completed.

Application for Registration of an Off-Highway Vehicle Purchased from a Private Party (form OHV-001C) should be used to register the OHV.

A Bill of Sale does not replace a Certificate of Title.

Instruction for completing an Off-Highway Vehicle Bill of Sale

(Form OHV-006)

- 1. The purchase price must be written out in full (i.e., one hundred dollars).
- 2. The purchase price must also be identified numerically (i.e., \$100.00).
- Enter the complete vehicle identification number as it appears on the off-highway vehicle.
- 4. The Bill of Sale must include a complete description of the off-highway vehicle; including the year, make, model, and type. If Other is chosen as the type, a brief explanation of the OHV type must be provided.
- 5. The date the transaction took place must be included.
- 6. Full Legal Name of Buyer(s) should be completed exactly as it appears on the customer's driver's license, identification card, or business license.
- 7. Indicate "AND" or "OR" between names if there is more than one owner. Using "and" or not choosing an indicator will require all persons on the title to sign the title to release interest in the off-highway vehicle. "OR" will allow for one person to sign the title of the two or more recorded, releasing interest in the off-highway vehicle.
- 8. Nevada Driver's License, Identification Card Number, or FEIN for businesses.
 - If the buyer does not have a Nevada driver's license or identification card, "No Nevada DL or ID" should be entered.
 - Buyers purchasing an off-highway vehicle(s) for a business that does not have a FEIN (Federal Employer Identification Number), enter "No FEIN."
 - Do not enter or use the buyer's social security number.
- 9. The date of birth should be included if the buyer does not have a Nevada Driver's License, Identification Card or FEIN.
- 10. The Bill of Sale should include the phone number and email address of the buyer.
- 11. The Bill of Sale must include both the physical and mailing the addresses of the buyer. If the mailing address is the same as the physical address, "SAME AS ABOVE" should be entered on the mailing address line.

- 12. Buyer's Signature must be present.
- 13. The Date the Buyer signed the Bill of Sale form.
- 14. If no liens exist, write "NONE." If a lien exists, record the name of the lienholder.
- 15. Lienholder/Lessor's Nevada Driver's License, Identification Card Number, or FEIN for businesses.
 - If the lienholder/lessor does not have a Nevada driver's license or identification card, "No Nevada DL or ID" must be entered.
 - Lienholder/lessors with a business that do not have an FEIN (Federal Employer Identification Number) enter "No FEIN."
 - Enter the lienholder's ELT number and the title will be processed electronically.
 - Do not enter or use the lienholder/lessor's social security number.
- 16. Enter the mailing address for the lienholder/lessor.
- 17. The Bill of Sale must include the name and address of the seller.
- 18. Nevada Driver's License, Identification Card Number, or FEIN for businesses of the seller must be entered.
- 19. The Seller's Signature must be included.
- 20. The Date of Seller signed the Off-Highway Vehicle Bill of Sale form.

The completed form must be taken to a licensed Nevada off-highway vehicle dealer or submitted by mail to the Department of Motor Vehicles:

Nevada Department of Motor Vehicles OHV Unit 555 Wright Way Carson City, NV 89711

Off-highway vehicle transactions cannot be processed at DMV offices.

.

Note: Any alteration or erasure on the Bill of Sale requires a new form.

Year:OHV Type: [est in and to the	following described	reby acknowledged, the un off-highway vehicle:	uersigneu (sener) uud	es nereby sell and	ualisiei ilis
Year:OHV Type: [n Number					
OHV Type:						
OHV Type:						
OHV Type:	Make		Model:		Date:	
	Motorcycle					
	Other (Please	Explain)				
By delivering unto	if more than tw	o owners, complete a	nd attach an additional Affi	davit of OHV Private (Party Sale):	
						and □ or □
		As it appears	on the Nevada Driver's License or	Identification Card, or Busin	ness Name	
Nevada Driver's Li	ense Number,	Identification Card Nu	umber, or FEIN for a Busine			
Date of Birth:		Phone Number: _	E	-Mail (Optional):		
Physical Address:	Address		City		State	Zip Code
8.8-10 A.d.d					State	Zip Code
Mailing Address: _			City		State	Zip Code
Owner #2 Full Leg	al Name of Buy	As it appears	on the Nevada Driver's License or	identification Card, or Busin	ness Name	
Nevada Driver's Lic	sense Number	Identification Card Nu	ımber, or FEIN for a Busine	agg.		
			E			
Date of Billin.		I none Number.		wall (Optional).		
Signature of Buyer					Date:	
Lienholder/Lesso						
Buyer Certifies Lie	in Favor Of: _	Full Legal Na	me of Individual or Business			
NV Driver's Licens	e Number, Ident	ification Card Numbe	r, NV ELT # or FEIN for a l	Business:		
Mailing Address:						
Mailing Address: _			City		State	Zip Code
			er; that he is the lawful ow I the title of same against t			
except lienholder n	oted above.		-			
Seller's Full Legal I	Name:	First	Middle		Last	
Nevada Driver's Li	ense Number,	Identification Card Nu	umber, or FEIN for a Busine	255:		
Mailing Address:						
_	Address		City		State	Zip Code
Signature of Sell	er:				Date:	
			not acceptable. Changes m			

Lien Release/Satisfaction of Lien

Lien Release means a written release from a person, business, or financial institution on record as having a security interest in an off-highway vehicle. The lien release must include a complete off-highway vehicle description.

A lien release or satisfaction of lien enables a lienholder to release the security interest in an off-highway vehicle. It may be used with the Certificate of Title or with an application for a duplicate Certificate of Title.

Titles processed as an Electronic Lien Title must have the lien be released by the lienholder electronically; a title will be printed without the lienholder listed and mailed to the registered owner.

The lien release must include:

- 1. A complete description of the off-highway vehicle, including the vehicle identification number, year, make and model
- 2. The registered owner's full legal name and address
- 3. The name, address, and phone number of the lienholder
- 4. The printed name of the lienholder representative and their title; if the lienholder is a business, the name of the business
- 5. The signature of an authorized representative of the business
- 6. The date it was signed by the lienholder
- 7. Signature must be witnessed by a Notary Public. A licensed off-highway vehicle dealer in Nevada is not required to have his signature notarized.

The completed form must be taken to a licensed Nevada off-highway vehicle dealer or submitted by mail to the Department of Motor Vehicles:

Nevada Department of Motor Vehicles OHV Unit 555 Wright Way Carson City, NV 89711

Off-highway vehicle transactions cannot be processed at DMV offices.

Note: An Off-Highway Vehicle Lien Release (Form OHV-018) is available from the Department of Motor Vehicles. However, other forms will be accepted provided they contain the information specified above.



ATTN: OHV SECTION 555 Wright Way Carson City, NV 89711 (775) 684-4381 www.ohv.nv.gov

NEVADA OFF-HIGHWAY VEHICLE LIEN RELEASE

This lien release can only be used to release a lien on a printed title. If the title is an electronic record the lienholder <u>must</u> release their lien electronically. After electronic receipt of lien release the DMV will create a new title without the lienholder listed (clear title) and mail it to the registered owner.

Please print or type

	Tr. PER				
Year:	Make:			Model:	* = 1. = 1.
Registered Own	er(s):				
	S	ear-	lv.	1140	Jates
	Sime				
Printed Name of				-	Jatem
	No.		-	-	2 p (mm)
Daytime Telepho	one Number: (_)	~	-	
Lienholder Repr	esentative's Name:		Same		Les
Lienholder Repr	esentative's Title:				
Lienholder Repr	esentative's Signatu	ге:			Date:
I hereby declar	e under penalty of p	perjury that the fo	regoing	is true and con	rect.
State of Nevada	County of	Secretary of a	1407		
This Lian Dalass	se was acknowledge	d hafara ma an thi		day of	20
	se was acknowledge	d before the off thi		uay or	
bySign	nature of Person Making Stater	nent			
	Notary Public				
				Notary S	Stamo
Signatures must be signed and witnes	e originals, photocopie	es will not be accepte	d. Chang		
CHV 018 (Revised 05/2)					

Affidavit for Transfer for Estates Under \$25,000

(Form OHV-015)

Pursuant to Nevada Revised Statutes (NRS) 146.080, estates not exceeding \$25,000 may transfer assets of an estate (including off-highway vehicles) without issuance of letters of administration or probate of a will when an affidavit is provided that shows the rights of the affiant or affiants to receive money or property or to have evidence transferred.

A forty-day waiting period (following the death of the decedent) is required before the application for the transfer of ownership will be processed.

The decedent must be a Nevada resident, and the off-highway vehicle must have been titled in Nevada.

If the decedent was an out-of-state resident and had an out-of-state title for the offhighway vehicle, application for transfer of the off-highway vehicle must be made in the state of residence.

The decedent's spouse, children, parent, brother or sister, or guardian of the estate of any minor or incompetent person must complete the affidavit.

A certified copy of the death certificate must accompany the affidavit and outstanding current Off-Highway Vehicle Certificate of Title.

If the estate is not going through probate and the Certificate of Title is not available, the affiant may apply for a duplicate Nevada Certificate of Title in the name of the estate.

All documents must be signed by the affiant, and as the decedent's name appears on the Certificate of Title, i.e., John Jones by Mary Jones.

Instructions for Completing the Affidavit for Transfer of Off-Highway Vehicle Title for Estates Under \$25,000 (Form OHV-015)

- 1. The full legal name of the person completing and signing the form.
- 2. The day, month, and year the owner of record died.
- The name of the deceased owner of record.
- 4. The relationship of the person completing the form to the deceased (spouse, son, daughter, etc.).
 - a. In the instance that the relationship is that of a spouse, the estate value must not exceed \$100,000.
- 5. The vehicle identification number and description of the vehicle (year, make and model).
- 6. The reason the affiant is authorized to complete the affidavit (i.e., closest surviving relative).
- 7. The Nevada driver's license number, identification card number, date of birth or FEIN for a business.

- 8. The complete physical and mailing address of the affiant.
- 9. The Affidavit for Transfer of Off-Highway Vehicle Title for Estates Under \$25,000 (Form OHV-015) must be signed in the presence of a Notary Public. A licensed motor vehicle dealer in Nevada is not required to have his signature notarized.



ATTN: OHV SECTION 555 Wright Way Carson City, NV 89711 (775) 684-4381 www.ohv.nv.gov

AFFIDAVIT FOR TRANSFER OF OHV TITLE FOR ESTATES WITHOUT PROBATE

Pursuant to NRS 146.080, estates not exceeding \$25,000 or \$100,000 as a surviving spouse may transfer assets of an estate without issuance of letters of administration or probate of a will when an affidavit is provided, showing rights of the affiant or affiants to receive money or property or to have evidence transferred.

Please print or type

Before the undersigned came

Full Legal Name of Affiant

Who, after being sworn, states and deposes as follows:

day of

That on the

20

Name of Deceased

A resident of the State of Nevada, cled, leaving no real property or interest therein, nor lien thereon, situated in the State of Nevada;

- That the total value of the decedent's property, situated in the State of Nevada, does not exceed Twenty Five Thousand Dollars (\$25,000), excluding amounts due decedent for services in the armed forces, and that the property does not include any real property nor interest therein or lien thereon;
- If the transfer is to a surviving spouse, the estate value must not exceed \$100,000;
- . That no application or petition for the appointment of a personal representative is pending or has been granted in any jurisdiction;
- That all debts of decedent, including funeral and burial expenses, have been paid or provided for.
- That the Affiant has given written notice by personal service or by certified mail, identifying his claim and describing the property claimed, to every person whose right to succeed to the decedent's property is equal or superior to that of the Affiant and that at least 14 days have elapsed since the notice was served or mailed; and
- That the Affiant is personally entitled to full payment or delivery of the property claimed or is entitled to payment or delivery on behalf of and with written authority of all other successors who have an interest in the property.

/ear	Make:	Mode	t		
ransferred to the Affia	ant for the reason that Affiant	6			
ffiant finally states	that more than forty days.	have passed since the death of the	decedent as evid	lenced by a certifie	а сору
he death certificate		all constructions			
ffiant's Nevada Drive	r's License, ID Card Number	Date of Birth, or FEIN for businesses			
ffiant's Physical Addr	ess			- 200	
	Street	City	State	Zip Code	
ffiant's Mailing Addres	55				
	Street	City	State	Zip Code	
	Street	City se foregoing is true and correct.	State	2p Code	
hereby declare unde	Street er penalty of perjury that th		State	Zip Code	
Mant's Signature	Street er penalty of perjury that the Affant	e foregoing is true and correct.	Date		20
hereby declare unde ffiant's Signature State of	Street er penalty of perjury that th Affant County of	ie foregoing is true and correct. 's Frinled Name and Title (if applicable) Signed and swom	Date		20
hereby declare unde ffiant's Signature State of	Street er penalty of perjury that the Affant	ie foregoing is true and correct. 's Frinled Name and Title (if applicable) Signed and swom	Date		20
hereby declare unde Marc's Signature State of	Street er penalty of perjury that th Affant County of	ie foregoing is true and correct. 's Frinled Name and Title (if applicable) Signed and swom	Date		20

Off-Highway Vehicle One and the Same Affidavit (Form OHV-017)

The Off-Highway Vehicle One and the Same Affidavit (Form OHV-017) is used when an individual is known by more than one name, either the first name or the last name.

The One and the Same Affidavit must be completed in full and must indicate the county where the form is completed.

The One and the Same Affidavit must be witnessed by a Notary Public. The One and the Same Affidavit must include:

- 1. The full legal name of the affiant
- 2. The affiant's physical address
- 3. The affiant's mailing address
- 4. The printed legal name of the affiant and the other name the individual is known by.
- The Nevada driver's license number, identification card number, date of birth or FEIN for a business

The signature must be witnessed by a Notary Public.

The completed form must be taken to a licensed Nevada off-highway vehicle dealer or submitted by mail to the Department of Motor Vehicles:

Nevada Department of Motor Vehicles OHV Unit 555 Wright Way Carson City, NV 89711

Off-highway vehicle transactions cannot be processed at DMV offices.



ATTN OHV SECTION, \$65 Wight Way Satson City, NY 99711 (775) 604-4381 WHILDOW THEOL

Provious Address State Provious Address My mailing address is	My full legal name is		
My mailing address is	reside at	iness:	
My mailing address is			
Mailing Adares I	-IIV	State	Ap both
My Nevada Driver's License, Identification Number, Date of Birth, or FEIN for a business ereby declare under penalty of perjury that the foregoing is true and correct. ate of Nevada, County of: and and sworn to before me this day of20	My mailing address is	-	
My Nevada Driver's License, Identification Number, Date of Birth, or FEIN for a business ereby declare under penalty of perjury that the foregoing is true and correct. ate of Nevada, County of: gned and sworn to before me this day of 20	City	Ste	20p Cook
Number, Date of Birth, or FEIN for a businessereby declare under penalty of perjury that the foregoing is true and correct. ate of Nevada, County of:	(am the same person as
	Number, Date of Birth, or FEIN for a ereby declare under penalty of perjury to	a business nat the foregoing is true and	correct.
	Number, Date of Birth, or FEIN for a hereby declare under penalty of perjury thate of Nevada, County of:	a business	correct.
Signature of Person Making Statement	Number, Date of Birth, or FEIN for a hereby declare under penalty of perjury thate of Nevada, County of:	a business	correct.
	Number, Date of Birth, or FEIN for a sereby declare under penalty of perjury thate of Nevada, County of: gned and sworn to before me this	a business nat the foregoing is true and day of	I correct. 20
Notary Public	Number, Date of Birth, or FEIN for a sereby declare under penalty of perjury thate of Nevada, County of: gned and sworn to before me this Signature of Person Melung Statement	a business nat the foregoing is true and day of	I correct. 20
natures must be originals, photocopies will not be accepted. Changes may not be made to this form t	Number, Date of Birth, or FEIN for a ereby declare under penalty of perjury thate of Nevada, County of:	a business nat the foregoing is true and day of	20
natures must be originals, photocopies will not be accepted. Changes may not be made to this form o	Number, Date of Birth, or FEIN for a sereby declare under penalty of perjury thate of Nevada, County of: gned and sworn to before me this Signature of Person Making Statement Notary Public	a business nat the foregoing is true and day of	20
natures must be originals, photocopies will not be accepted. Changes may not be made to this form o	Number, Date of Birth, or FEIN for a sereby declare under penalty of perjury thate of Nevada, County of: gned and sworn to before me this Signature of Person Meliang Statement Notary Public gnatures must be originals, photocopies will	a business nat the foregoing is true and day of	20

Off-Highway Vehicle Repossession Affidavit

(Form OHV-014)

A lienholder, as recorded on a Certificate of Title, may take possession of an off-highway vehicle that is in default of the terms of the applicable security agreement. To take such possession, the lienholder must submit the documents and follow the procedures required by NAC 490.530, 490.535, 490.540.

Any person repossessing an off-highway vehicle without the knowledge of the registered owner must report the repossession orally to the police or sheriff's office inthe county where the repossession is made.

A lienholder must give written notice to the person named as liable on the security agreement of the intent to sell a repossessed off-highway vehicle. The written notice must be provided at least 10 days prior to the sale, and must be provided in person or sent by mail to the address as shown on the security agreement.

The notice must:

- Inform the person of their right to redeem the off-highway vehicle and the total amount required to do so as of the date of the notice.
- Inform the person of their privilege of reinstatement of the security agreement if the lienholder extends such a privilege.
- Give notice of the lienholder's intent to resell the off-highway vehicle at the expiration of 10 days from the date of the notice.
- Disclose the location where the off-highway vehicle will be returned to the buyer upon redemption or reinstatement.
- Designate the name and address of the person to whom payment must be made.

During the period provided under the notice, the person liable on the security agreement may pay the debt in full.

The lienholder must sell the off-highway vehicle in a commercially reasonable manner. The proceeds of the sale must be applied in the following order:

- To cover the reasonable expenses of retaking, holding, preparing for sale, selling, and to the extent provided for in the security agreement, reasonable attorney's fees and legal expenses incurred by the secured party.
- To satisfy the indebtedness secured by the security interest under which the disposition is made.
- To satisfy the indebtedness secured by any subordinate security interest in the collateral if written notification of demand is received before distribution of the proceeds is completed. If requested by the secured party, the holder of a subordinate security interest must furnish reasonable proof of his interest, and unless he does so, the secured party need not comply with his demand.
- The payment of any surplus to the debtor.

To obtain the Certificate of Title in the lienholder's name for an off-highway vehicle that has been repossessed, attach the Repossession Affidavit (Form OHV-014) to the outstanding title. The title must be released by the lienholder as shown on the face of the title.

If an off-highway vehicle has been resold, usual procedures for transfer of ownership must be followed. The Repossession Affidavit must be submitted with the transfer of ownership documents.

Instructions for completing the Off-Highway Vehicle Repossession Affidavit (Form OHV-014)

- 1. Enter the name of the lienholder as shown on the Nevada Off-Highway Vehicle Certificate of Title.
- 2. Enter the name of the registered owner(s) of the off-highway vehicle exactly as shown on the Certificate of Title.
- 3. Enter the complete description of the vehicle, including the vehicle identification number, year, make, and model.
- 4. If the person repossessing the off-highway vehicle is:
 - An individual, select and enter Nevada Driver's License or Identification Card
 - Licensed Nevada DMV Business, select and enter DMV License Number
 - Business other than a Licensed Nevada DMV Business, select and enter the FEIN
- 5. Enter the physical and mailing address of the person repossessing the off-highway vehicle.
- 6. Enter the printed full legal name of the person or business repossessing the off-highway vehicle.
- 7. Enter the signature of the individual authorized by the business to repossess the off-highway vehicle. The Off-Highway Vehicle Repossession Affidavit must be witnessed by a Notary Public. If the person who repossesses the off-highway vehicle is a licensed motor vehicle dealer in Nevada, notary verification is not required.

The completed form must be taken to a licensed Nevada off-highway vehicle dealer or submitted by mail to the Department of Motor Vehicles:

Nevada Department of Motor Vehicles OHV Unit 555 Wright Way Carson City, NV 89711

Off-highway vehicle transactions cannot be processed at DMV offices.



ATTN: OHV SECTION 555 Wright Way

A		GHWA	Y VE	HICLE	REPOS	SES	SIO	N AF	FID/	VIT			
Yease print or type	8												
Lienholder at Owner and a	shown on the Ne Lienholder o				being first cle descrit							e le	gal
Registered O	wner												
Registered O	vner												
escribed as	follows:												
/ehicle Identi	fication Num	ber											
/ear	Make					Mod	el						
he Nevada D he Nevada D nay arise by	epartment or reason of an	Motor V Motor V y contes	ehicles ehicles t of the	of and validit	hereby red from any ty of the re	lease and a posse	, disc Il liab essio	charge dility to n here	and a anyo in ref	purp gree ne wh	ose o to ho omso to, or	of sa ld ha beve the	armles r whic validit
he Nevada D he Nevada D	epartment or epartment or reason of an ession of the Nevada Rev	Motor V Motor V y contes off-highwised Stat	ehicles ehicles t of the vay veh tutes.	. I also of and validit icle un	hereby re d from any ty of the re der provis	lease and a posse ions o	, disc Il liab essio f the	charge vility to n here condi	and anyo anyo in refitional	purp gree ne wh erred contra	ose o to ho omso to, or act in	of sa ld ha beve the the	tisfyin armles r whic validit manne
he Nevada D he Nevada D nay arise by of the reposse prescribed in	epartment or epartment or reason of an ession of the Nevada Rev r's License,	Motor V Motor V y contes off-highwised Stat	ehicles ehicles t of the vay veh tutes.	. I also of and validit icle un	o hereby red from any dy of the red der provis	lease and a posse ions o	, disc Il liab essio f the	charge vility to n here condi	and anyo anyo in refitional	purp gree ne wh erred contra	ose o to ho omso to, or act in	of sa ld ha beve the the	tisfyin armles r whic validit manne mber:
he Nevada D he Nevada D nay arise by of the reposse prescribed in Nevada Drive Physical Addr	epartment or epartment or reason of an ession of the Nevada Rev r's License, ess	Motor V Motor V y contes off-highwised Stat	ehicles ehicles t of the vay veh tutes.	. I also of and validit icle un	hereby re d from any ty of the re der provis	lease and a posse ions o	, disc Il liab essio f the	charge vility to n here condi	and anyo anyo in refitional	purp gree ne wh erred contra	ose o to ho omso to, or act in	of sa ld ha beve the the	tisfyin armles r whic validit manne
he Nevada D he Nevada D nay arise by of the reposse prescribed in Nevada Drive	epartment or epartment or reason of an ession of the Nevada Rev r's License, ess	Motor V Motor V y contes off-highwised Stat	ehicles ehicles t of the vay veh tutes.	. I also of and validit icle un	o hereby red from any dy of the red der provis	lease and a posse ions o	, disc Il liab essio f the	charge vility to n here condi	and anyo anyo in refitional	purp agree ne wh erred contra	ose of to ho omso to, or act in	of sa Id ha Deve the the	tisfyin armles r whic validit manne mber:
he Nevada D he Nevada D nay arise by of the reposse prescribed in Nevada Drive Physical Addr	epartment or epartment or eason of an ession of the Nevada Rev r's License, ess	f Motor V f Motor V y contes off-highw ised Stat	ehicles ehicles t of the vay veh tutes.	. I also of and validif icle un	o hereby red from any ty of the redder provise mber, Dat	lease and a posse ions o	, disc Il liab essio f the irth, c	charge fility to n here condi	e and a anyo in ref tional	purpagree ne wh erred contra	ose of to ho lomso to, or act in	of sa Id ha id ha oeve the the	tisfyin armies or which validit manne mber: Zip Sod
he Nevada D he Nevada D nay arise by of the reposse prescribed in Nevada Drive Physical Addre Malling Addre	epartment of epartment of epartment of eason of the Nevada Revolution o	Motor V Motor V y contes off-highwised Stat Identifica	ehicles /ehicles t of the vay veh tutes. ation Ca	. I also of and validif icle un ard Nu	chereby red from any ty of the redder provisember, Date Date Date Date Date Date Date Date	lease and a posse ions o	, disc Il liab Il ssio f the	charge sility to n here condi	e and a anyo in refitional	purpagree ne wh erred contra	ose of to ho lomso to, or act in	of sa Id ha id ha oeve the the	tisfyin armies or which validit manne mber: Zip Sod
he Nevada D he Nevada D nay arise by of the reposse prescribed in Nevada Drive Physical Addre Malling Addre	epartment of epartment of epartment of eason of the Nevada Revor's License, ess	Motor V Motor V y contes off-highwised Stat Identifica	ehicles /ehicles t of the vay veh tutes. ation Ca	. I also of and validif icle un ard Nu	chereby red from any ty of the redder provisember, Date Date Date Date Date Date Date Date	lease and a posse ions o	, disc Il liab Il ssio f the	charge sility to n here condi	e and a anyo in refitional	purpagree ne wh erred contra	ose of to ho lomso to, or act in	of sa Id ha id ha oeve the the	tisfyin armies or which validit manne mber: Zip Sod
he Nevada D he Nevada D nay arise by of the reposse prescribed in Nevada Drive Physical Addre Mailing Addre Printed Full Le	epartment of epartment of epartment of eason of the second Reverse	Motor V Motor	ehicles /ehicles t of the vay veh tutes. ation Ca	. I also of and validif icle un ard Nu	chereby red from any ty of the redder provisember, Date Date Date Date Date Date Date Date	lease and a posse ions o	, disc Il liab Il ssio f the irth, i	charge sility to n here condi	e and a anyo in refitional	purpagree ne wh erred contra	ose of to ho lomso to, or act in	of sa Id ha id ha oeve the the	tisfyin armies or which validit manne mber: Zip Sod

Trusts NRS 163

Trust documents are not required to be presented to the Department of Motor Vehicles for transfer of ownership in the name of a trust.

In lieu of presenting trust documents to the Department of Motor Vehicles for transfer of ownership in the name of a trust, or to release interest in an off-highway vehicle titled to a trust, the Trustee must complete an Off-Highway Vehicle Trustee Appointment & Powers Affidavit (OHV-025).

Trustee Appointment & Powers Affidavit Instructions for Completing the Off-Highway Vehicle Trustee Appointment and Powers Affidavit (Form OHV-025)

- 1. Enter the printed full legal name of the trustee.
- 2. Enter the full legal name of the trust, as it appears on the notarized trust documents (verification will not be requested). Only the first 34 characters of the trust name will appear on the title and/or registration record. If pertinent parts of the name will not print, have the customer abbreviate the name.
- 3. Enter the complete off-highway vehicle description, including the year, make, model, and vehicle identification number.
- 4. Enter the printed full legal name and Nevada driver's license number, identification card number or date of birth, and complete physical and mailing address of the person shown on the affidavit as trustee.
- 5. Enter the signature of the trustee completing the affidavit and the date the affidavit was completed. The signing of the Off-Highway Vehicle Trustee Appointment and Powers Affidavit must be witnessed by a Notary Public. A licensed off-highway vehicle dealer in Nevada is not required to have his signature notarized.

The completed form must be taken to a licensed Nevada off-highway vehicle dealer or submitted by mail to the Department of Motor Vehicles:

Nevada Department of Motor Vehicles OHV Unit 555 Wright Way Carson City, NV 89711

Off-highway vehicle transactions cannot be processed at DMV offices.



ATTN: OHV SECTION 555 Wright Way Carson City, NV 89711 (775) 684-4381 www.ohv.nv.gov

OFF-HIGHWAY VEHICLE TRUSTEE APPOINTMENT AND POWERS AFFIDAVIT

				dec	lare tha	t I hav	e been a	ppointed
as a Trustee of_	Name of Trust (34 characters	pr less)						
and have the po vehicle:	wer granted as a Truste	e to sign fo	r the trans	fer of the	e below	descri	bed off-hi	ighway
Year.	Make			Model				
Vehicle Identifica	ation Number							
Affication Deleted	Full Legal Name:						-11	
Amain's Finited	i un Legai Name.							
Nevada Driver's Number, or Date	License, Identification of Birth:							
Physical Addres	s:							
		City					State	Zip Code
							- 7000	-
Mailing Address	Address	Eity	olog fe to	o and c	orract		State	-
Mailing Address		Eity	oing is tn	ie and c	orrect.)	- 7000	-
Mailing Address I declare under	Address penalty of perjury that	Eity	oing is tru	ie and c	orrect.	,	- 7000	-
Mailing Address I declare under State of Nevada	Address penalty of perjury that	Eity	oing is tro	ie and c	orrect.	7	- 7000	-
Mailing Address I declare under State of Nevada	Address penalty of perjury that County of To before me this	the forego		ie and c	orrect.		State	-
Mailing Address I declare under State of Nevada Signed and swo	Address penalty of perjury that County of	the forego		ne and c	orrect.	,	State	-
Mailing Address I declare under State of Nevada Signed and swo	Address penalty of perjury that County of To before me this	the forego		ie and c	orrect.		State	-
Mailing Address I declare under State of Nevada Signed and swo	Address penalty of perjury that County of rn to before me this Signature of Person Making S	Bity the forego	day of				State	Zip Code

Off-Highway Vehicle Power of Attorney (Form OHV-016)

A Power of Attorney is a written legal document whereby one individual conveys to another the legal right to act on his or her behalf.

If the right to release interest in an off-highway vehicle has been conveyed to another person or firm by Power of Attorney, the original Power of Attorney must accompany the title documents, and it must contain a complete description of the off-highway vehicle, including the vehicle identification number, year, model, and make.

If a general Power of Attorney is used to convey an individual's legal rights, a photocopy attached to the title documents is acceptable.

A Power of Attorney becomes null and void upon the death of the individual who conveyed his or her rights to another.

The Power of Attorney must be exercised by the person or firm named as representative on the form. To properly exercise the Power of Attorney, the name of the owner must be listed prior to that of the representative.

Example for an individual:

Sharon Smith by Jane Doe, P of A

Example for a business:

Sharon Smith by Morrison's Garage George Morrison, P of A

The Power of Attorney must be exercised on the Certificate of Title or document for which the authority was granted. Otherwise, it is null and void.

The Off-Highway Vehicle Power of Attorney must be witnessed by a Notary Public. A licensed Nevada off-highway vehicle dealer's signature is not required to be acknowledged by a Notary Public on documents the dealer must file with the Department.

When the Power of Attorney is used to release ownership of an off-highway vehicle, the Certificate of Title must be signed in the appropriate area by the individual appointed as Power of Attorney.

If a specific power of attorney is used to release ownership of an off-highway vehicle, a copy is acceptable only if it is a certified copy. The following statement must be included on the copy:

"I hereby certify that this is a true and exact copy of the original that is being held in our files. I further certify the original will be available during normal business hours for review by Department of Motor Vehicles personnel if necessary."

If a power of attorney is given to a business, the certification statement must include the business stamp or the printed or typed name of the business, the signature of the individual authorized to act on behalf of the business and the printed or typed name of the person certifying the copy of the specific power of attorney.

Instructions for Completing the Off-Highway Vehicle Power of Attorney (Form OHV-016)

- 1. The full legal name of the person completing and signing the form. The person completing the form must be the registered and/or legal owner of the off-highway vehicle.
- 2. The county and state of residence of the person completing and signing the form.
- 3. A complete description of the off-highway vehicle, including year, make, model, and vehicle identification number.
- 4. The name of the person or firm the legal and/or registered owner appoints as his or her Attorney in Fact.
- 5. The county and state of residence of the person or firm being appointed as Attorney in Fact.
- 6. The full legal name of the person or firm being appointed as Attorney in Fact.
- 7. The Nevada driver's license number, identification card number, date of birth or FEIN for a business of the person or firm being appointed as Attorney in Fact.
- 8. The complete physical and mailing address of the person or firm being appointed as Attorney in Fact.
- The Off-Highway Vehicle Power of Attorney (Form OHV-016) must be signed in the presence of a Notary Public. A licensed motor vehicle dealer in Nevada is not required to have his signature notarized.



ATTN: OHV SECTION
555 Wright Way
Carson City, NV 89711
(775) 684-4381
www.ohv.nv.gov

lease print or type (NOW ALL MEN BY THI	ESE PRESENTS				
That the undersigned,					
in the County of		State of			
being the Registered an	d/or Legal Owner of	the following describ	ed off-highwa	y vehicle:	
Year	Make	Model			
Vehicle Identification Nu	ımber	121111			
Does hereby make, con	stitute and appoint				
of the County of		State of			
elease any Certificate of	Title. Granting and	egistration Certificat giving unto said Atto	rney in Fact,	full authority	and
	Title. Granting and any and all acts auth d do if personally pre	giving unto said Atto lorized hereby, as fu ssent, with full power	e and/or secu rney in Fact, Illy to all inten	full authority ts and purpo n.	and
elease any Certificate of lower to do and perform he grantor might, or coul	Title. Granting and any and all acts auth Id do if personally pre Fist Identification Card	giving unto said Atto lorized hereby, as fu esent with full power ^{Middle}	e and/or secu rney in Fact, Illy to all inten	full authority ts and purpo	and
elease any Certificate of lower to do and perform ne grantor might, or coul Full Legal Name Nevada Driver's License	Title. Granting and any and all acts auth Id do if personally pre First Identification Card or FEIN for a busines	giving unto said Atto lorized hereby, as fu esent with full power ^{Middle}	te and/or secu orney in Fact, illy to all intent of substitution	full authority ts and purpo n.	and ses as
elease any Certificate of lower to do and perform he grantor might, or coul Full Legal Name Nevada Driver's License Number, Date of Birth, o	Title. Granting and any and all acts auth Id do if personally pre Fist Identification Card	giving unto said Atto lorized hereby, as fu esent with full power ^{Middle}	te and/or secu orney in Fact, illy to all intent of substitution	full authority ts and purpo n.	and ses as
elease any Certificate of lower to do and perform the grantor might, or coul Full Legal Name Nevada Driver's License Number, Date of Birth, o Physical Address	Title. Granting and any and all acts auth do if personally pre Fist a Identification Card or FEIN for a busines Street	giving unto said Atto lorized hereby, as fu esent with full power ^{Middle}	te and/or secu orney in Fact, illy to all inten of substitutio	full authority ts and purpo n.	and
elease any Certificate of lower to do and perform he grantor might, or coul Full Legal Name Nevada Driver's License Number, Date of Birth, o Physical Address	Title. Granting and any and all acts auth do if personally pre Fist a Identification Card or FEIN for a busines Street	giving unto said Atto lorized hereby, as fu esent with full power Middle s	te and/or secu orney in Fact, illy to all inten of substitutio	full authority ts and purpo n. Last	and ses as Zin Cada
elease any Certificate of lower to do and perform the grantor might, or coul Full Legal Name Nevada Driver's License Number, Date of Birth, o Physical Address	Title. Granting and any and all acts auth any and all acts auth do if personally present or FEIN for a busines street street or before on	giving unto said Atto rorized hereby, as fu sent. with full power Middle s any by	e and/or secu orney in Fact, illy to all inten of substitution	full authority ts and purpo n. Last ≘tate	and ses as Zio Code Zip Code
elease any Certificate of lower to do and perform the grantor might, or coul Full Legal Name Nevada Driver's License Number, Date of Birth, of Physical Address Mailing Address State of Nevada, County	Title. Granting and any and all acts author and all acts author first at Identification Card or FEIN for a business street	giving unto said Atto rorized hereby, as fu sent. with full power Middle s any by	te and/or secu orney in Fact, illy to all inten of substitutio	full authority ts and purpo n. Last ≘tate	and ses as Zio Code Zip Code
elease any Certificate of lower to do and perform the grantor might, or coul Full Legal Name Nevada Driver's License Number, Date of Birth, of Physical Address Mailing Address State of Nevada, County	Title. Granting and any and all acts author and all acts author first e. Identification Card or FEIN for a business street street or before on	giving unto said Atto lorized hereby, as fu esent with full power Middle S Gay by By S	e and/or secu orney in Fact, illy to all inten of substitution	full authority ts and purpo n. Last ≘tate	and ses as Zio Code Zip Code
elease any Certificate of lower to do and perform the grantor might, or coul Full Legal Name Nevada Driver's License Number, Date of Birth, or Physical Address Mailing Address State of Nevada, County Subscribed and sworn (Title. Granting and any and all acts author and all acts author first e. Identification Card or FEIN for a business street street or before on	giving unto said Atto lorized hereby, as fu esent with full power Middle S Gay by By S	e and/or secu orney in Fact, illy to all inten- r of substitution of substitution	full authority ts and purpo n. Last ≘tate	and ses as Zio Code Zip Code

Off-Highway Vehicle Transfer on Death (Form OHV-022)

Off-Highway Vehicle Transfer on Death allows off-highway vehicle owners to add or remove a beneficiary to their title. A title fee, the title, and the application must be submitted to the Department Motor Vehicles, Off-Highway Vehicle Section to make this change. A new Nevada title will be issued with the beneficiary's name and the "Transfer on Death" designation.

Only one beneficiary can be on the title. A beneficiary cannot be added to the title when there is a lienholder or ownership is designated as "Tenants in Common." The beneficiary does not have interest or control of the off-highway vehicle. If a lienholder is added to the title at a later time, the beneficiary will be removed from the title.

To transfer the ownership to the beneficiary, the beneficiary must submit the title (if the title is not available, submit form OHV-023, Transfer on Death-Beneficiary's Affidavit for Title for an Off-Highway Vehicle), title fee, and certified death certificate of the off-highway vehicle's legal owner(s). If more than one owner is on the title, the beneficiary cannot become the off-highway vehicle owner until all owners are deceased.

Instructions for Completing the Transfer on Death Application for an Off-Highway Vehicle (Form OHV-022)

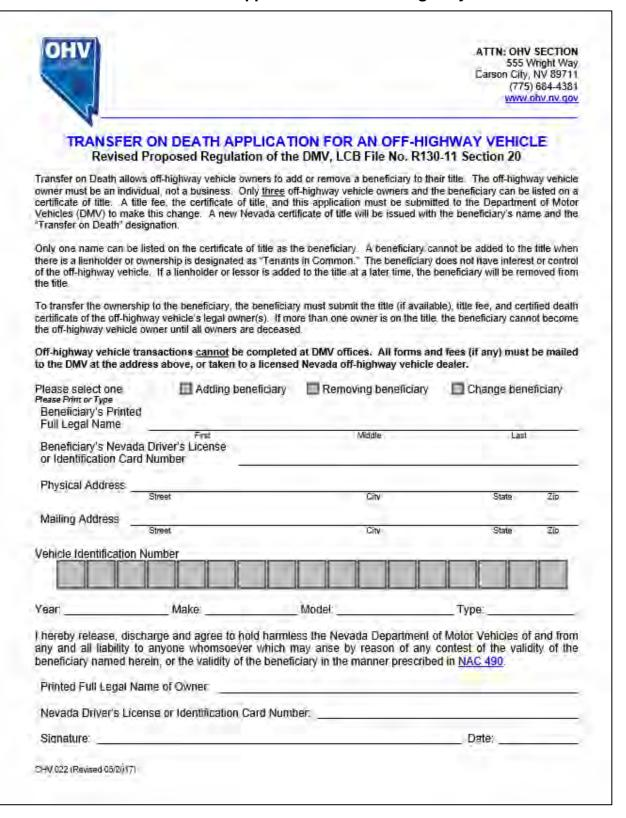
- 1. Select the appropriate change.
- 2. The full legal name of the beneficiary.
- 3. The beneficiary's Nevada driver's license number or identification card number.
- 4. The beneficiary's complete physical and mailing address.
- 5. A complete description of the off-highway vehicle, including vehicle identification number, year, make, model, and type.
- 6. The full legal name of the off-highway vehicle owner.
- 7. The legal owner's Nevada driver's license number of identification card number.
- 8. The signature of the legal owner and date the form was signed.

The completed form must be taken to a licensed Nevada off-highway vehicle dealer or submitted by mail to the Department of Motor Vehicles:

Nevada Department of Motor Vehicles OHV Unit 555 Wright Way Carson City, NV 89711

Off-highway vehicle transactions cannot be processed at DMV offices.

Transfer on Death Application for an Off-Highway Vehicle



Foreign and Gray Market Vehicles

A foreign or gray market vehicle is a vehicle manufactured for sale in a country other than the United States that may not meet U.S. safety and/or environmental standards. These vehicles are not imported to the United States through the manufacturer's U.S. distribution system. Once in the United States, these vehicles must be brought into compliance, exported back out, or destroyed.

- All of the following documents are required to register and title a gray market vehicle:
 - The foreign Manufacturer's Certificate of Origin, Manufacturer's Statement of Origin or outstanding Certificate of Title; or
 - A statement signed by the manufacturer indicating an MSO/MCO was never issued; or
 - A statement from the manufacturer indicating to whom they assigned their interest in the vehicle; and
 - Bills of sale to establish a complete chain of ownership
- A completed Vehicle Inspection Certificate (Form OHV-002)
- U.S. Department of Transportation Form HS-7
- U.S. Environmental Protection Agency Form 3520-21
- OHV Registration application that best reflects when/how vehicle was obtained
- Statement of Facts (Form OHV-003) if there is no Manufacturer's Certificate/Statement of Origin or outstanding Certificate of Title
- Department of Homeland Security, U.S. Custom and Border Protection CBP Form 7501.

The Nevada Certificate of Title will be branded "Non-US Vehicle" to provide notice to future owners that the vehicle was a foreign or gray market vehicle.

For more information, you may reference the National Automobile Dealers Association (N.A.D.A.) Title and Registration Text Book, PO Box 7800, Costa Mesa, CA 92628, phone number 800-966-6232.

Vehicles that are sold in the United States and designated for importation out of the United States cannot be titled in Nevada.

Canadian Vehicles

A Canadian vehicle is a vehicle that has been previously registered or titled in Canada, or ownership for the vehicle has been filed in Canada.

Documents required to register and title a Canadian vehicle include:

- Current Canadian registration
- Federal Forms
 - NHTSA Conforming Vehicle
 - DOT form HS-7, Declaration of ConformityCBP form 7501 Entry Summary
 - NHTSA Non-Conforming Vehicle

Vehicles not originally manufactured to comply with all applicable FMVSS cannot be permanently imported unless NHTSA decides that a vehicle is eligible for importation (capable of being modified to comply with all applicable FMVSS and regulations). Vehicles not previously determined eligible for importation must go through a petition process that takes between ninety (90) and one hundred twenty (120) days.

- Non-Conforming Vehicle with a bond release letter DOT form HS-7, Declaration of Conformity
- CBP form 7501 Entry Summary
- Bond release letter from NHTSA (showing conformity of vehicle)
- Non-Conforming Vehicle without a bond release letter DOT form HS-7, Declaration of Conformity
- CBP form 7501 Entry Summary NHTSA Statement of Conformity
- Certificate of Fact from importer attesting NHTSA guidelines were followed
- A completed Vehicle Inspection Certificate (Form OHV-002)
- The results of the lien search from the province where the vehicle was last registered
- The original copy of the notarized lien release, if applicable
- A notarized or witnessed Bill of Sale, if applicable
- A Statement of Facts (Form OHV-003)

U.S. Government Contact Information

U.S. Department of Transportation

Federal safety standards are the responsibility of the United States Department of Transportation. Questions concerning safety requirements should be directed to:

Office of Vehicle Safety Compliance National Highway Traffic Safety Administration United States Department of Transportation 400 7th Street, SW Washington, DC 20590 1 (888) 327-4236 https://www.nhtsa.gov

Canadian Government Contact Information

Alberta Nunavut

Privatized businesses are located in Motor Vehicles Division several locations throughout Alberta. Contact directorassistance for the proper

location. https://www.alberta.ca/

British Columbia Ontario

Ministry of Transportation & Highways Motor Vehicle Branch / ICBC

151 West Esplanade

North Vancouver, British Columbia V7M

Phone: (604) 661-2255

http://www.gov.bc.ca/

Manitoba Prince Edward Island

Highways and Government Services Division of Driver & Vehicle Licensing,

Vehicle Registrations 1075 Portage Avenue

Winnipeg, Manitoba R3G 0S1

https://www.gov.mb.ca

New Brunswick Quebec

Department of

Vehicle Branch PO Box 6000

Fredericton, New Brunswick E3B 5H1

Phone: (506) 453-2410

http://www.gov.nb.ca/

Government of Nunavut

PO Box 207

Gioa Haven, Nunavut X0E 1J0

https://www.gov.nu.ca/

Ministry Transportation Licensing

Division

2680 Keele Street, East Bldg., Main Floor

Toronto, Ontario M3M 3E6 Phone: (416) 235-4686 https://www.ontario.ca/

Department of Transportation & Public

Works

Highway Safety Operations

PO Box 2000

Charlottetown, Prince Edward Island C1A

7N8

https://www.princeedwardisland.ca/en

Transportation Motor Societe de l'assurance automobile du

Quebec

To find a center of service please check online for locations and hours of operation.

https://saaq.gouv.qc.ca/

Canadian Contact Information, continued

Newfoundland/Labrador

Department of Government Services/MVD PO Box 8710

St. John's, Newfoundland A1B 4J5

Phone: (709) 729-2501 https://www.gov.nl.ca/

Nova Scotia

Department of Business & Consumer Services PO Box 2734

Halifax, Nova Scotia B2J 3P7 Phone: (902) 424-5851 https://beta.novascotia.ca/

Northwest Territories

Government of the Northwest Territories Driver and Vehicles Services P.O. Box 1320 Yellowknife, NT X1A 2L9

Phone: (867) 767-9000 https://www.gov.nt.ca/en

Saskatchewan

Saskatchewan Government Insurance/MVD 2260 11th Avenue

Regina, Saskatchewan S4P 2N7

Phone: (306) 751-1200

https://www.saskatchewan.ca/

Yukon Territory

Government of Yukon Box 2703 Whitehorse, Yukon Y1A 2C6

Phone: (867) 667-5811 https://yukon.ca/

Foreign Embassy Contacts

At times, there may be a need for additional information, and because of problems with language differences, distance or time, it may be necessary to contact foreign embassies regarding registration and titling procedures. Information about foreign countries may be obtained from individual embassies, most of which are located in Washington, DC. Correspondence to embassies should be in the following format (no street address or zip code is necessary):

The Embassy of (Country Name) Washington, DC

Individual embassy addresses may also be found at the following web site: http://www.embassy.org

Military Contacts

Inquiries concerning military registrations, identity of owners or identity of persons to whom plates have been issued must be directed in writing to:

Headquarters USAREUR 7th Army Registry of Motor Vehicles Unit 29230 APO AE 09102 Headquarters US Air Force Europe Public Affairs Office Unit 3050, Box 120 APO AE 09094-0120

Headquarters US Naval Forces Europe FPOAE 09499-0013 US MARFOREUR Attn: Provost Marshal Unit 30401 APO AE 09107-040

U.S. Military Registrations and Titles

- OHV Registration application that best reflects when/how vehicle was obtained Vehicle Inspection Certificate (Form OHV-002).
- Notarized lien release if the lien has been satisfied or lienholder information when there is a lienholder.
- Statement of Facts (OHV-003) Military registration is not proof of ownership.
- Department of Homeland Security, U.S. Custom and Border Protection (CBP Form 7501).

Transfer of ownership may be completed on an acceptable bill of sale (form OHV 006).

Change of Address Notification (Form OHV-010)

NAC 490.445 requires the holder of a valid registration decal to notify the DMV of a change of address within 30 days of the address change.

There is no fee for notifying the DMV of an address change.

A new registration decal will not be issued. If the owner of the OHV would like a duplicate decal, the Application for Duplicate Off-Highway Vehicle Registration Decal (Form OHV-008) must be completed and sent to the Department of Motor Vehicles.

To change the address of a Nevada driver's license, Nevada identification card, disabled parking placard, or the registration of a motor vehicle registered for highway use, form DMV-22 must be used.

The notification must be completed in full.

The notification must be typed or printed clearly in ink. If hand-printed, block and uppercase letters are recommended.

If an error is made on the notification, a new notification must be completed.

Below is information on the completion of the change of address notification. Please note: if any information is missing, the notification may be rejected.

Instructions for completing the Off-Highway Vehicle Registration Decal Change of Address Notification (Form OHV-010)

- 1. Full Legal Name: Full Legal Name of Registered Owner should be completed exactly as it appears on the owner's driver's license, identification card, or business license.
- 2. Nevada Driver's License, Identification Card Number, or FEIN for businesses:
 - If the owner does not have a Nevada driver's license or identification card, "No Nevada DL or ID" must be printed in the owner's information area.
 - Owners registering an off-highway vehicle(s) for a business that does not have a FEIN (Federal Employer Identification Number), enter "No FEIN."
 - Do not enter or use the social security number.
- Date of Birth: Record the registered owner's date of birth. The DMV will use this to identify the owner in the event the customer does not have a Nevada driver's license, identification card or FEIN.
- 4. Phone Number: Record the registered owner's phone number.
- 5. E-Mail Address: Record the registered owner's e-mail address.
- 6. Previous Mailing Address: Record the previous mailing address of the owner.
- 7. New Mailing Address: Record the new mailing address of the owner.
- 8. Previous Physical Address: Record the previous physical address of the owner.

- 9. New Physical Address: Record the new physical address of the owner.
- 10. Decal and OHV Information: Enter the Nevada OHV decal number or vehicle identification number and the year, make and model of up to four OHVs. A new form must be submitted for additional OHVs.
- 11. Signature: The notification must be signed and dated by the owner.

The Off-Highway Vehicle Registration Decal Change of Address Notification (Form OHV-010) must be properly and legibly completed. Incomplete, incorrect, or unclear information will result in the return of documents and delays for all parties involved.

The completed notification must be taken to a licensed Nevada off-highway vehicle dealer or submitted by mail to the Department of Motor Vehicles:

Nevada Department of Motor Vehicles OHV Unit 555 Wright Way Carson City, NV 89711

Off-highway vehicle transactions cannot be processed at DMV offices.



ATTN: OHV SECTION 555 Wright Way Carson City, NV 89711 (775) 884-4381 Fax (775) 684-4389 ohv.nv.gov

OFF-HIGHWAY VEHICLE REGISTRATION DECAL CHANGE OF ADDRESS NOTIFICATION NAC 490.445

- > Use a separate form for each off-highway vehicle owner.
- > Complete this form and mail it to the Department of Motor Vehicles (DMV) address noted above.
- All OHV transactions will be processed by the OHV Section, by mail only. OHV transactions <u>cannot</u> be completed at DMV offices.

INCLUDE BOTH MAILING AND PHYSICAL ADDRESSES

	Phone Number: YYYY Street or P.O. Box	E-Ma	il (Optional):	
Previous Mailing Address:	Street or P.O. Box			
	Street or P.O. Box			
	A CONTRACTOR OF THE PARTY OF TH	City	State	Zip Code
New Mailing Address:	Street or P.O. Box	City	State	Zip Code
	Street of F.O. Box	City	State	Zip Code
Previous Physical Address:	Street	City	State	Zip Code
New Physical Address:		150		54 55 55
New Fifysical Address.	Street	City	State	Zip Code
IV Decal Number or VIN	Year of Off-Highway Vehicle	Make		Model
NV Decal Number or VIN	Year of Off-Highway Vehicle	Make		Model
NV Decal Number or VIN	Year of Off-Highway Vehicle	Make		Model
NV Decal Number or VIN	Year of Off-Highway Vehicle	Make		Model
Signature (required)			Date	
NV Decal Number or VIN NV Decal Number or VIN Signature (required)	Year of Off-Highway Vehicle	Make		Model

Registration Decal Fees

<u>Nevada Revised Statute 490.082</u> requires that an owner of an off-highway vehicle shall apply to the Department of Motor Vehicles or a Nevada licensed off-highway vehicle dealer to obtain a valid registration decal for the OHV.

Registration decal fees established by NRS 490.084 and NAC 490.360 are as follows:

First Time Registration Decal \$20.00
Registration Decal Renewal \$20.00
Duplicate Registration Decal \$5.00

Sales Tax

Sales tax is due on all off-highway vehicles purchased from a dealer. The Department of Motor Vehicles does not collect sales tax.

If you purchased your OHV from an out of state dealer on or after July 1, 2012, you must get a Use Tax Clearance Certificate form from the Nevada Department of Taxation to show proof of sales tax paid.

If you purchased your OHV from a Nevada dealer on or after July 1, 2012, the dealer should have collected sales tax and issued you an Off-Highway Vehicle Dealer's Report of Sale (ORS). The ORS will show proof that sales tax was paid. If you did not receive an ORS, contact the DMV.

Movement Permits and Dealer Placards

Temporary movement permits and dealer placards will not be issued to OHV owners to use until registration decals arrive in the mail.

The OHV owner should carry a copy of the sales receipt or bill of sale from the purchase of the OHV to present to law enforcement, if necessary, until the registration decal arrives in the mail.

SECTION 4 - FINANCIAL INSTITUTION INFORMATION

Recording a Lien

If a financial institution is applying for a Nevada Certificate of Title for an Off-Highway Vehicle and the sale is not accomplished through a Nevada dealer:

- The outstanding title must be properly released and reassigned
- All supporting documents must have complete and correct information
- The financial institution must submit the transfer documents with the applicable title fee to the DMV at the address below:

Nevada Department of Motor Vehicles

OHV Unit

555 Wright Way

Carson City, NV 89711

If the off-highway vehicle will not be registered in Nevada, and the lienholder wishes to apply for a Nevada Certificate of Title to perfect the lien, and the outstanding title is a Nevada title, the following must be submitted:

- The properly endorsed title
- Proof that sales tax has been paid
- The \$28.25 title fee (\$43.25 if the vehicle is not present in or registered in Nevada).

If the off-highway vehicle will not be registered in Nevada, and the outstanding title is an out-of-state title, the following must be submitted:

- The properly endorsed title
- A completed Off-Highway Vehicle Inspection Certificate (Form OHV-002)
- Proof that sales tax has been paid
- The \$28.25 title fee (\$43.25 if the vehicle is not present in or registered in Nevada).

If the new or used off-highway vehicle will not be registered, and was sold by a Nevada dealer, the following must be submitted:

- The MCO or properly endorsed outstanding title
- An Off-Highway Vehicle Dealer's Report of Sale
- The \$28.25 title fee (\$43.25 if the vehicle is not present in or registered in Nevada).

If the new or used off-highway vehicle will not be registered, and it was purchased from an out-of-state dealer, the following must be submitted:

- The MCO or properly endorsed title
- A completed Off-Highway Vehicle Inspection Certificate (OHV-002)
- Proof that sales tax has been paid

• The \$28.25 title fee (\$43.25 if the vehicle is not present in or registered in Nevada).

Note: If a lienholder does not receive a Nevada Certificate of Title for an Off-Highway Vehicle within 120 days after submitting title documents contact DMV OHV Section at the address below. A title search will be conducted.

Nevada Department of Motor Vehicles OHV Unit 555 Wright Way Carson City, NV 89711 (775) 684-4381

SECTION 5 - RECORDS SECTION

Accessing Off-Highway Vehicle Registration and Title Information

The Department of Motor Vehicles is authorized to maintain an information reporting service for off-highway vehicle registration and title records.

The Department's Central Services and Records Division, Records Section in Carson City is the only office authorized to release records.

To request records, an Application for Individual Record Information (Form IR-002) and Affidavit (Form IR-003) must be completed and submitted to the Department. The complete packet including forms and instructions may be obtained on the DMV website at https://dmv.nv.gov/pdfforms/IR002.pdf or by contacting the Department. The application, affidavit, any supporting documentation, and fees must be forwarded and processed by the Records Section in Carson City.

If a firm or company wishes to have an account with the Department, an Application for Records Service (Form IR-001) and an Affidavit (Form IR-003) must be completed, signed, notarized, and submitted to the Department. A copy of the applicable business license and/or private investigator's license and/or other required documentation as stated in the account package instruction sheet must be submitted with the application and affidavit. The complete packet including forms and instructions may be obtained on the DMV website at https://dmv.nv.gov/pdfforms/IR001.pdf or by contacting the Department.

- When the account is established, the applicant will be formally notified by letter.
- The notification will include the account number.
- Monthly itemized statements will be sent to each account holder indicating services rendered by the Department for the previous month.
- Payments are due within 21 days from the date of the statement.
- Inquiries will not be processed without the assigned account number and name of authorized user.

For further information or forms visit our website at dmv.nv.gov/records.htm or contact us at:

Nevada Department of Motor Vehicles Central Services & Records Division Records Section 555 Wright Way Carson City, NV 89711-0250 (775) 684-4590

Off-Highway Vehicle Registration Information

V1—OFF-HIGHWAY VEHICLE REGISTRATION INFORMATION

This information is limited to the current registration records, including the year, make, expiration date, vehicle identification number and registered owner's name and address. To request this information, you must:

- Supply the Vehicle Identification Number (VIN); and/or
- Supply the registration decal number; and
- Be entitled to receive the information; and
- Complete the Records application process; and
- Submit the appropriate fees; and
- Supply any additional documentation the DMV Records Section requires.

Off-Highway Vehicle Title Information

V2—OFF-HIGHWAY VEHICLE TITLE INFORMATION

This information is limited to the current Nevada title records, including the name of the registered owner on the title, the name and address of the lienholder and the date the title was created.

To request this information, you must:

- Supply the Vehicle Identification Number (VIN); and/or
- Supply the registration decal number; and
- Be entitled to receive the information; and
- Complete the Records application process; and
- Submit the appropriate fees; and
- Supply any additional documentation the DMV Records Section requires.

Off-Highway Vehicle History

V3—OFF-HIGHWAY VEHICLE HISTORY

Upon request, research can be done to determine the documents used to title the offhighway vehicle.

To request this information, you must:

- Supply the Vehicle Identification Number (VIN); and/or
- Supply the registration decal number; and
- Be entitled to receive the information; and
- Complete the Records application process; and
- Submit the appropriate fees; and
- Supply any additional documentation the DMV Records Section requires.

Customers maintaining accounts with the Department may request records by telephone at (775) 684-4590.

SECTION	6 -	OCCUPATIONAL	AND BUSINESS	ICENSING
OEC HUN	U -	OCCUPATIONAL	AND DUSINESS	LICENSING

Vehicle Industry Licensing Off-Highway Vehicle Industry Occupational and Business Licensing and Regulation

In the exercise of legislative police power, it is necessary to regulate and license new and used off-highway vehicle dealers, leasing companies, salespersons and their representatives doing business in the State of Nevada in order to prevent frauds, impositions and other abuses upon its citizens.

The Department of Motor Vehicles (Department) has been charged with the responsibility of regulating the off-highway vehicle industry to ensure the legislative declaration and intent is met.

It is incumbent upon each licensee to know the laws governing the off-highway vehicle industry and the business for which the licensee is licensed. This information is intended to assist you in that effort.

Locations of the Department of Motor Vehicles, Occupational and Business Licensing offices:

555 Wright Way Carson City, Nevada 89711-0100 (775) 684-5690

2621 East Sahara Avenue Las Vegas, Nevada 89104-4170 (702) 486-4930

1399 American Pacific Drive Henderson, Nevada 89074-8806 (702) 486-1371 9155 Double Diamond Parkway Reno, Nevada 89521-4842 (775) 684-3564

8250 West Flamingo Road Las Vegas, Nevada 89117-4111 (702) 486-8620

Licensing forms can be located at our website: dmv.nv.gov/olbl.htm .

Being Contacted by the Department And Availability for Inspection of Books and Records

As a public agency, the Department serves you and many other customers. The Department may receive complaints against a licensee from the public. The Department's Compliance Enforcement Division will investigate these complaints in order to protect the public interest and prevent unfair practices.

The law provides for inspection by the Department, of your Off-Highway Vehicle Dealers Report of Sale books (OHV-004), pertinent records, and off-highway vehicle inventory. As a condition of licensing, licensees are required to make their books and records available for inspection during normal business hours. Licensees are required to produce items for inspection within three business days of receiving a request from the Department, at the location specified. While records examination is required, we will make every effort to minimize any detrimental impact to the business.

Business Information Business License

The business license is issued to an individual, partnership, LLP, LLC, or corporation after receipt of an application and investigation of the applicant(s) by the Department. The license is valid only for the business and owner(s) for which it was issued. The licensed business may not allow any person, who is not a licensed principal or salesperson of the business, to operate under the authority of the license. The licensee may not lease the license to another business or person. The license is not an asset of the business and is not transferred to new owners should the business be sold.

If a licensee changes the name or location of the established place of business, he cannot conduct business under the new name or at the new location, until he has been issued a license for the new name or location, from the Department. Forms and instructions for change may be obtained at any Occupational and Business Licensing office, or on the DMV website, dmv.nv.gov/olbl.htm. NRS 490.360.4

Name of Business

Applicants for a business license as a vehicle dealer may not use certain words or terms in the business name, signs, or trade style. NAC 490.220

- The words "Finance," "Loan" or similar expressions may not be used unless the firm is actually engaged in the finance business.
- Because the actual value of used vehicles is difficult to establish, specific claims of savings must not be used. The term "Discount" must not be used in the business firm's name, display sign, or in retail vehicle advertising to imply that vehicles are being offered at wholesale when this is not the case.
- The words "Repo," "Repossessed," or "Repossession" may not be used in the business firm's name, trade style, signs, or display signs, unless the business is actually selling only bona fide repossessed vehicles.

Legible Sign Containing Name of Business

A display sign is required at each established place of business. The sign containing the name of the business must be permanently affixed. The lettering must be of sufficient size to be clearly legible from the center of the nearest street or roadway, and the lettering must be at least 8 inches high and formed by lines that are at least 1 inch wide. Two photos of the building with the display sign are required as part of the licensing packet. The photos must clearly show both the building and display sign.

NRS 490.370

The display sign will not be considered acceptable if it is:

- 1. Mounted on a truck, trailer, or other mobile equipment.
- 2. Taped to or leaning against the building.
- 3. Written in marker on the door of the building.
- 4. Showing a name different than that listed on the application.

Place of Business

- 1. Off-highway vehicle dealers are required to maintain an established place of business in this state which:
 - A. Includes a permanent enclosed building, owned in fee, or leased, with sufficient space to display one or more off-highway vehicles.
 - B. Is principally used by the dealer to conduct business.
 - C. Is large enough to accommodate an office and provide a safe place to keep the books and records of the business.
 - D. Has boundaries that are clearly marked. If more than one business is located at the address, boundaries clearly separating one business from the other are required. <u>NRS 490.360</u>
- Short term Lessors must:
 - A. Designate one location as the principal place of business and all other locations where business is conducted as a branch that is operated pursuant to the license for the principal place of business.
 - B. Notify the Department of each branch where business is conducted by filing, on forms provided by the Department, information pertaining to each branch as required by the Department. NRS 490.360
- 3. If a dealer changes the location of the established place(s) of business, the off-highway vehicle dealer shall not conduct business as an off-highway vehicle dealer under the new name or at the new location until he or she has been issued a license for the new name or location from the Department. Forms and instructions for change of address may be obtained at any Occupational and Business Licensing office or on the DMV web site at dmv.nv.gov. NRS 490.360.

Business Structure

Application for business license as a dealer or lessor requires the applicant to list the business structure as individual, partnership, LLP, LLC, or corporation.

- 1. When listing the business as a partnership, all partners (full legal names) must be listed on the application.
- 2. If the structure of the business is a limited partnership, it must be noted on the application and the structure of the limited partnership disclosed.
- 3. If the structure of the business is a limited liability company, the filing with the Nevada Secretary of State must accompany the application along with a list of members and managers.
- 4. If applying for a business license as a corporation, a copy of the corporate filing document(s) with the Secretary of State's office must accompany the application. These documents must list the president, vice president and secretary/treasurer.
- 5. If the business has a Registered Agent or Manager who will manage and control the business, list the full legal name of this person on the application as either the Registered Agent or Manager.

Application for Business License

A business or individual desiring to be licensed in the State of Nevada as an off-highway vehicle dealer or lessor may acquire an application packet online at dmv.nv.gov, from the Department of Motor Vehicles, Compliance Enforcement Division, Occupational and Business Licensing offices listed in Section 6 of this guide, or telephone (775) 684-4690 to have an application packet mailed to you.

Processing of the application will be accomplished in approximately one to two weeks of receipt of a properly completed licensing packet. The applicant will be notified of denial or approval of the license and, if applicable, the license number assigned to the business.

Applications and requirement sheets for the following business licenses may also be obtained at any of the Occupational and Business Licensing offices and on the Department website at dmv.nv.gov:

- Motor Vehicle Dealer
- Vehicle Rebuilder
- Vehicle Broker
- Vehicle Manufacturer
- Vehicle Distributor
- Vehicle Lessor
- Vehicle Transporter
- Automobile Wrecker
- Body Shop
- Salvage Pool
- Emission Station
- Garage Registration
- Drive School
- DUI School
- Traffic Safety School

Licensing Requirements

Requirements for New & Existing Licensees

- 1. Application for Business License (OBL237) completed in full and signed by a principal of the business.
- 2. Personal History Questionnaire (PHQ, form OBL242) completed by each principal or corporate officer listed on the license application if it has been more than one year since the last PHQ was submitted.
- 3. One set of fingerprints for each principal and/or corporate officer. Applicants must be fingerprinted by an authorized DMV representative or a law enforcement agency. Some agencies may charge for fingerprinting. Check with your local agency. Per NRS 490.210.1(c), an applicant who has met the fingerprint requirement pursuant NRS 482.3163, NRS 482.325, NRS 482.333, NRS 482.362 is not required to submit a new set of fingerprints.
- 4. DPS Fingerprint Background Waiver (OBL256) completed and signed by each applicant submitting a new PHQ.
- 5. An original surety bond (OBL210) with the surety seal affixed or deposit in lieu of bond in the amount of \$50,000; separate from any existing bonds currently filed with the Department. Off highway dealerships are not required to secure a separate bond if they have met the bond requirements of NRS 482.345. The existing bond must be \$50,000 or greater and a surety rider must be submitted acknowledging the undertaking of the OHV license activities pursuant to NRS 490.
- 6. Non-refundable license application fee of \$125 and fingerprint fee of \$40.25.
- 7. A certificate of liability insurance (NRS 490.210.1(e)).
- 8. City or county business license. Posting of such license will also be verified during site inspection.
- 9. Copy of Certificate of Incorporation and Corporate filing with names of the officers filed with the State of Nevada, Secretary of State's Office, if applicable.
- 10. An established place of business within the state, with a permanent enclosed building large enough to accommodate an office. The established place of business must also have boundaries which are clearly marked.
- 11. A permanently affixed display sign with the name of the business in lettering eight inches high, formed by lines that are at least one inch wide. The sign must be clearly legible from the center of the nearest street or roadway.
- 12. Two color photographs that clearly show the exterior of the business to include the display sign.
- 13. A site inspection conducted by the Department.
- 14. **New OHV Dealers:** Dealer Franchise Certification (located in packet OBL329) from manufacturersor distributors, authorizing sale of designated OHV make(s).
- 15. Manufacturers: Fax confirmation or confirming letter from SAE Strategic Alliance

notifying the applicant of their World Manufacture Identifier (WMI) assignment. Contact SAE at https://www.sae.org/ or 724 772-8511.

Business licenses expire on December 31 of each year. The cost for licenses issued throughout the year is the same; there is no prorating of fees. If your business license has been expired for 6 months or more, please contact the Occupational and Business Licensing Office for further instructions.

OHV Requirements for New Salesperson

- 1. Certificate of Employment (OBL236) completed and signed by a principal or authorized person of a licensed Nevada OHV Dealer.
- 2. Personal History Questionnaire (OBL242) completed by applicant.
- 3. One set of fingerprints for each principal and/or corporate officer. Applicants must be fingerprinted by an authorized DMV representative or a law enforcement agency. Some agencies may charge for fingerprinting. Check with your local agency.
- 4. DPS Fingerprint Background Waiver (OBL256) completed and signed by each applicant.
- 5. Occupational License (Salesperson) Disclaimer (OBL264). Disclaimer must be notarized or signature witnessed by an authorized DMV representative.
- 6. Non-refundable license application fee.
 - Fingerprint Fee \$40.25
 - Original License fee \$75.00
 - Annual Renewal fee \$40.00
 - Transfer fee \$20.00

OHV Requirements for Existing Salesperson

- 1. Certificate of Employment (OBL236) completed and signed by a principal or authorized person of a licensed Nevada OHV Dealer.
- 2. Transfer fee of \$20.00 only applies to existing salespersons transferring their Salesperson License to a new business.

Occupational salesperson licenses expire on December 31 of each year. The cost for licenses issued throughout the year is the same; there is no prorating of fees. If your salesperson license has been expired for 6 months or more, you must submit a new application and a new set of fingerprint cards, and pay the original license and fingerprint processing fees.

Instructions for Completing the Application for Business License (Page 1 of OBL-237)

- 1. State Business License Number: list the State-issued license number issued by the Nevada Secretary of State's Office.
- 2. License Number: if you are submitting an application for initial licensing, leave this

- blank. If you are making changes to an existing license, list the DMV issued license number of the business.
- 3. Individual/Corporate Name: if you are doing business as an individual or partnership, list all applicants' full legal names. If you are doing business as a LLP, LLC, or corporation, list the entity name of the business.
- 4. DBA Name: list the name you are doing business as, which will also be the name on your city/county business license, fictitious firm name filing and the display sign.
- 5. Mailing Address: list the address you receive mail for the business; all licenses and some correspondence issued by the Department will be mailed to this address.
- 6. Physical Address: list physical address of the business. It must also be on the city/county business license.
- 7. Business Telephone and Fax Number: list telephone and fax numbers of the business, if you have a fax machine.
- 8. Electronic Mail (Email) Address: list the email address here; your renewal notice and some correspondence will be sent to this address.
- 9. Federal Employer Identification Number (FEIN): must be listed, the Social Security Administration assigns this number to businesses.
- 10. Reason for Submittal is to be used for existing licensees to report a change in the business. One or more boxes may be checked in this section, additional documentation may be required. See the change section of this workbook for more information.
- 11. Check each type of business you will be conducting. Each business type requires a separate license. Ensure appropriate forms, bonds, and fees are submitted for each license type.
- 12. Check each type of business activity you will be conducting. The DMV business license will be limited to the types of activities checked.
- 13. New Off-Highway Vehicle Franchised Dealers: Off-Highway Vehicle Dealers selling new off-highway vehicles must list all vehicle franchises the business is authorized to sell. Attach copies of franchise letter(s) using Dealer Franchise Certification, located in packet OBL329. The letter(s) must contain the dealer's DBA and physical address.
- 14. Type of Business Structure: check appropriate box reflecting type of business: Individual, Partnership, LLP, LLC, or corporation. If the business is an LLP, LLC, or a corporation, list the state in which the business is incorporated. A copy of the corporate filing must be attached to this application. If the business has been incorporated in another state, foreign corporation filing must be submitted with Nevada Secretary of State's Office and a copy of the filing provided to the Department.



Occupational and Business Licensing 555 Wright Way Carson City, Nevada 89711 (775) 684-4690 dniv.nv.gov

APPLICATION FOR BUSINESS LICENSE AND GARAGE REGISTRATION

ndividual/Corporate Name			icant, please leave blank)
DBA Name			
Mailing Address Street	City	State	Zip Code
Physical Address Sirest	City	State	Zip Code
Business Phone Number	4.	usiness Fax Number	
E-Mail Address		FEIN:	
Reason for Submittal	Business Type	Dealer (Business Activity)	Schools (Business Activity)
New Application Principal Location Branch Location Change Mark type of change(s) Add Activity Remove Activity Change of Principal(s) Adding Deleting Change of Business Structure Change of Business Address Mailing Physical Change of Curriculum Change of Class Schedule	□ Rebuilder □ Manufacturer □ Distributor □ Transporter □ Broker □ Wrecker □ Electronic Notification □ Salvage Pool □ Consignment Auction □ Live □ Internel □ Body Shop □ Cless A Certificate	□ Dealer □ New Motor Vehicle □ Used Motor Vehicle □ New Trailer □ Used Trailer □ New Motorcycle □ Used Motorcycle □ Used Motorcycle □ Moped □ Long Term Lessor □ Short Term Lessor □ Short Term Tir Lessor □ Consignment Auction □ Live □ Internet	□ Drive School □ Betind-the-Wheel □ Classroom □ Correspondence □ internet □ Minors □ Traffic Safety School □ Classroom □ Correspondence □ Internet □ DUI School □ Classroom □ Correspondence
☐ Change of Email Address ☐ Change of Business Name	Garage Registration Garage	☐ New OHV ☐ Long Term OHV Lessor	□ Internet
Requested Name	Number of Technicians	☐ Short Term OH Lessor ☐ OHV Manufacturer	Emission Control (Business Activity)
Previous Name Duplicate License	Type of Repairs		☐ Emission Station ☐ Gas ☐ Diesel ☐ Test Only ☐ Test & Repair ☐ Fleet, Test Only ☐ Fleet, Test & Repair

Instructions for Completing Application for Business License (Page 2 of OBL-237)

- 1. Ownership: list the full legal names and titles of each principal of the business.
- 2. Registered Agent: if your business has a registered agent, list that person's full legal name.
- 3. For Garage Registration Only: Additional Location(s)—if you are applying for a garage registration, please complete this section.
- 4. Signature: the application must be signed by a principal listed for the business. The title of the principal must be listed, and the full legal name of the individual verifying the principal's identification must also be listed.
- 5. The Principal's Signature: must be notarized or witnessed by an authorized Nevada DMV representative.



Occupational and Business Licensing 555 Wright Way Carson City, Nevada 89711 (775) 684-4690 day by gov

ecessary. Ownership change				ne bo	ncy or th	ē business. Use s	eherere hade
Name	(Last, First, Midd	dle)				Title	
Registered Agent's Information			1				
		- Cartania					
For Garage Registration Onl Name of Busine		11 - 4 - 14	Address		1000	ne Number and	# of
That is a boom.			100,002		M	anagers Name	Technicians
Nevada Revised Statute and				Pole and the	400	NDCWAR OF	-1 407 A
NRS/NAC Chapters 445B & 482	NR5/NAC Cha 490	apters 482 &	NRS/NAC	Linapter	463	NRS/NAC Cha 597 (Body Sho only)	
Station and Inspector icensing	Long Ter Manufacturer, Salesman, Sho and Transpo	m Lessor, Rebuilder, ort Term Lessor rter licensing, lighway Vehicle	Instructor licensing	and :	School	Body Shop, Ga Pool and Wreck registration.	
understand providing faise in uspend, or revoke my busine: 45B and 490 of the Nevada R evada Revised Statute and No ind agree to comply with the rec NOTE: TO BE SIGNED E Sig	ss license or reg tevised Statutes evada Administra quirements stated	istration and con Furthermore, I wantive Code Chap of therein: I declar ER, PARTNES	nstitutes a gr understand it ters with resp re under pena R, OR OFFIC	oss mis is my re ect to th lity of pe CER OI	demean sponsib ne licens rjury tha	or under Chapter ility to review the se or registration I at the foregoing is I	482, 483, 48 aforementione am applying fi rue and correc
uspend, or revoke my busine: 45B and 490 of the Nevada R evada Revised Stalule and No nd agree to comply with the rec NOTE: TO BE SIGNED E	ss license or reg tevised Statutes evada Administra quirements stated BY SOLE OWN	istration and con Furthermore, I wantive Code Chap of therein: I declar ER, PARTNES	nstitutes a gr understand it ters with resp re under pena R, OR OFFIC	oss mis is my re ect to th lity of pe CER OI	demean sponsib ne licens rjury tha	or under Chapter ility to review the se or registration I at the foregoing is I	482, 483, 48 aforementione am applying for true and correct
uspend, or revoke my busines 45B and 490 of the Nevada R evada Revised Statute and No nd agree to comply with the rec NOTE: TO BE SIGNED E Sig	es license or reg devised Statutes. evada Administra quirements stated BY SOLE OWN gnatures must b	istration and con Furthermore, I wantive Code Chap of therein: I declar ER, PARTNES	nstitutes a gr understand it ters with resp re under pena R, OR OFFIC	oss mis is my re ect to th lity of pe CER OI	demean sponsib ne licens rjury tha	or under Chapter ility to review the se or registration I at the foregoing is I	482, 483, 48 aforementione am applying for true and correct
uspend, or revoke my busines 45B and 490 of the Nevada R evada Revised Statute and No nd agree to comply with the red NOTE: TO BE SIGNED E Sig	es license or reg devised Statutes. evada Administra quirements stated BY SOLE OWN gnatures must b	istration and con Furthermore, I wantive Code Chap of therein: I declar ER, PARTNES	nstitutes a gr understand it ters with resp re under pena R, OR OFFIC	oss mis is my re ect to the lity of pe CER OI not acc	demean sponsib ne licens rjury tha	or under Chapter ility to review the se or registration I at the foregoing is I	482, 483, 48 aforementione am applying in rue and correct
uspend, or revoke my busines 45B and 490 of the Nevada R evada Revised Statute and No nd agree to comply with the rec NOTE: TO BE SIGNED E Sig Applicant = S State of Nevada	ss license or reg tevised Statutes: evada Administra quirements stated BY SOLE OWN gnatures must b	istration and con Furthermore, I wantive Code Chap of therein: I declar ER, PARTNES	nstitutes a gr inderstand it ters with resp re under pena R, OR OFFIC tocopies are	oss mis is my re ect to the lity of pe CER OI not acc	demean sponsib ne licens rjury tha	or under Chapter ility to review the se or registration I it the foregoing is I CORPORATION e.	482, 483, 48 aforementione am applying in rue and correct

	V					(775) 684-469 dmv.nv.ga
	- 13	PERSONA	L HISTORY	QUESTIO	NNAIRE	TT No.	Update
This questionnair	e is filed as pa	nt of the licensi	ng application for:				C Chaga
Business	License:	Principal	Registered Ag	jent/Manager			
Occupation	onal License	Salesperso	on 🔲 Drive School	Instructor	Traffic Safety	School Inst	ructor
		Inspector	DUI School II	nstructor			
All lines and spa	ices must be	completed in t	full. If not applical	ole enter (N/A).		
Full Legal Name:	-		005		900		
Additional names	Last you have bee	n known by (m	Flist aiden name, stage	name, nickna	Middle me):		
Mailing Address	100	Street		Č≅v		State	Zip
Physical Address		Cottes		, say		Cibic	
Filysical Address		Street		City		State	Zip
Home Phone	9	Additi	onal Phone				
Driver's License	No.	State	100				
Date of Birth	0		Pla	ce of Birth			
Social Security	No			_ Female	City	State Male	
Height		Weight	Ha	ir	Eyes	OHE -	
Scars, marks, and	d/or tattoos						
Employment His	tory for the p	ast 5 years be	ginning with the r	nost current	(without gaps):		
From (month/year)	To (month/yea		mployer	Co	omplete Address	Telephone	#
				100			
100		700		Name .			
			1	100			
ALC: U		Parent.		rant.			
		7400		Personal Control			
(man)							



Occupational and Business Licensing,

Personal History Questionnaire List names, complete address, and phone numbers of two personal references. Name Address Phone Numbers Address Address Phone Numbers Address Phone Numbers Address Address Phone Numbers Address Address Address Phone Numbers Address Addre	Applicant's Nat	me			
Name Address Phone Numb Drive, DUI or Traffic Safety applicants only: lave you ever been arrested or convicted of a crime or offense, either felony, gross misdemeanor or misdemeanor, including traffic misdemeanor offenses? Yes No All other applicants: lave you ever been arrested or convicted of a crime or offense, either felony, gross misdemeanor or misdemeanor, excluding traffic misdemeanor offenses? Yes No f 'Yes,' list separate charge by date of arrest. Describe the offense, court, and disposition in the approprodumns. If additional space required, use a separate sheet of paper. Date of Arrest Nature of Offense Court of Jurisdiction Disposition of Offense Are you currently, or have you ever been under supervision of a parole or probation agency of any state? If so, proving a propriate (explain.) Are you currently, or have you ever been under supervising officer and phone number. Provide a copy of your discharge, appropriate (explain.) Child Support Information: Levada Revised Statute 482.319 requires alli professional and occupational licensing agencies to request statent expansional support from applicants for new licenses and for renewal of all occupational licenses. Please man appropriate response and complete the remainder of the form. Failure to mark one of the three and completion of the will result in denial of the application. I am not subject to a court order for the support of one or more children and am in compliance with a approved by the district attorney or other public agency enforcing the order for the repayment of the approved by the district attorney or other public agency enforcing the order for the repayment of the approved by the district attorney or other public agency enforcing the order for the repayment of the approved by the district attorney or other public agency enforcing the order for the repayment of the order for the support of one or more children and am in compliance with a approved by the district attorney or other public agency enforcing the order for the r			Personal Hist	tory Questionnaire	
Drive, DUI or Traffic Safety applicants only: lave you ever been arrested or convicted of a crime or offense, either felony, gross misdemeanor or misdemeanor, including traffic misdemeanor offenses?	ist names, co	omplete add	iress, and phone numbers of	two personal references.	
All other applicants:	Name	e		Address	Phone Number
lave you currently, or have you ever been under supervision of a parole or probation agency of any state? If so, provide and address of the agency, name of supervising officer and phone number. Provide a copy of your discharge, ppropriate (explain.) child Support Information: levada Revised Statute 482.319 requires all professional and occupational licensing agencies to request stateness and for renewal of all occupational licenses. Please mar planting in the temainder of the form. Failure to mark one of the three and completion of the appropriate in the application. I am not subject to a court order for the support of one or more children and am in compliance with a approved by the district attorcey or other public agency enforcing the order for the repayment of the approved by the district attorcey or other public agency enforcing the order for the repayment of the approved by the district attorcey or other public agency enforcing the order for the repayment of the approved by the district attorcey or other public agency enforcing the order for the repayment of the approved by the district attorcey or other public agency enforcing the order for the repayment of the approved by the district attorcey or other public agency enforcing the order for the repayment of the approved by the district attorcey or other public agency enforcing the order for the repayment of the approved by the district attorcey or other public agency enforcing the order for the repayment of the approved by the district attorcey or other public agency enforcing the order for the repayment of the approved by the district attorcey or other public agency enforcing the order for the repayment of the approved by the district attorcey or other public agency enforcing the order for the repayment of the approved by the district attorcey or other public agency enforcing the order for the repayment of the approved by the district attorcey or other public agency enforcing the order for the repayment of the approved by the district attorcey or othe		- 1			
All other applicants:	-	- 18	76.		1 900
Date of Arrest Nature of Offense Court of Jurisdiction Disposition of Offense re you currently, or have you ever been under supervision of a parole or probation agency of any state? If so, provide and address of the agency, name of supervising officer and phone number. Provide a copy of your discharge; propriate (explain.) hild Support Information: evada Revised Statute 482.319 requires all professional and occupational licensing agencies to request staten garding child support from applicants for new licenses and for renewal of all occupational licenses. Please mar propripriate response and complete the remainder of the form. Failure to mark one of the three and completion of the ill result in denial of the application. I am not subject to a court order for the support of one or more children and am in compliance with a approved by the district aftorney or other public agency enforcing the order for the repayment of the approved to the repayment of the approved by the district aftorney or other public agency enforcing the order for the repayment of the and provides to the court order for the support of one or more children and am in compliance with a approved by the district aftorney or other public agency enforcing the order for the repayment of the and provides to the court order for the support of one or more children and am in compliance with a approved by the district aftorney or other public agency enforcing the order for the repayment of the and the court order for the support of one or more children and am in compliance with a approved by the district aftorney or other public agency enforcing the order for the repayment of the approved by the district aftorney or other public agency enforcing the order for the repayment of the approved by the district aftorney or other public agency enforcing the order for the repayment of the approved by the district after the court of the approved by the district after the court of the approved by the district after the court of the approved by the district aft	It other appli ave you ever xeluding traffi "Yes," list s	: misdemean icants: been arreste c misdemear separate cha	or offenses? Yes No ed or convicted of a crime or off nor offenses? Yes No arge by date of arrest. Desc	tense, either felony, gross misder wribe the offense, court, and c	meanor or misdemeanor,
re you currently, or have you ever been under supervision of a parole or probation agency of any state? If so, provide and address of the agency, name of supervising officer and phone number. Provide a copy of your discharge; ppropriate (explain.) In this indicate the indicate the properties of the support of a child.		100			Disposition of Offense
ame and address of the agency, name of supervising officer and phone number. Provide a copy of your discharge; ppropriate (explain.) child Support Information: levada Revised Statute 482.319 requires all professional and occupational licensing agencies to request statenegarding child support from applicants for new licenses and for renewal of all occupational licenses. Please mar ppropriate response and complete the remainder of the form. Failure to mark one of the three and completion of the all result in denial of the application. I am not subject to a court order for the support of a child. I am subject to a court order for the support of one or more children and am in compliance with a approved by the district attorney or other public agency enforcing the order for the repayment of the an	100	1		Table / - V	2007
hild Support Information: evada Revised Statute 482.319 requires all professional and occupational licensing agencies to request staten agarding child support from applicants for new licenses and for renewal of all occupational licenses. Please mar appropriate response and complete the remainder of the form. Failure to mark one of the three and completion of the ill result in denial of the application. I am not subject to a court order for the support of one or more children and am in compliance with a approved by the district attorney or other public agency enforcing the order for the repayment of the an			_		The second secon
hild Support Information: levada Revised Statute 482.319 requires all professional and occupational licensing agencies to request staten agarding child support from applicants for new licenses and for renewal of all occupational licenses. Please mar ppropriate response and complete the remainder of the form. Failure to mark one of the three and completion of the all result in denial of the application. I am not subject to a court order for the support of one or more children and am in compliance with a approved by the district attorney or other public agency enforcing the order for the repayment of the an		- 1			
ame and address of the agency, name of supervising officer and phone number. Provide a copy of your discharge; ppropriate (explain.) child Support Information: levada Revised Statute 482.319 requires all professional and occupational licensing agencies to request statenegarding child support from applicants for new licenses and for renewal of all occupational licenses. Please mar ppropriate response and complete the remainder of the form. Failure to mark one of the three and completion of the all result in denial of the application. I am not subject to a court order for the support of a child. I am subject to a court order for the support of one or more children and am in compliance with a approved by the district attorney or other public agency enforcing the order for the repayment of the an				=	
I am not subject to a court order for the support of a child. I am subject to a court order for the support of one or more children and am in compliance with a approved by the district attorney or other public agency enforcing the order for the repayment of the an	re you curren	itly, or have v	ou ever been under supervisio	n of a parole or probation agency	y of any state? If so, provide
I am subject to a court order for the support of one or more children and am in compliance with a approved by the district attorney or other public agency enforcing the order for the repayment of the an	ame and addi ppropriate (ex child Support levada Revisi egarding child	ress of the agreement. Information ed Statute 4 I support from	gency, name of supervising offi 1: 82.319 requires all profession m applicants for new licenses	cer and phone number. Provide at and occupational licensing a and for renewal of all occupation	a copy of your discharge; if gencies to request statements onal licenses. Please mark the
approved by the district attorney or other public agency enforcing the order for the repayment of the an	ame and addi ppropriate (ex child Support levada Revisi egarding child ppropriate res	t Information ed Statute 4 I support for sponse and c inial of the ap	gency, name of supervising offi 1: 82.319 requires all profession mapplicants for new licenses omplete the remainder of the for polication.	cer and phone number. Provide all and occupational licensing a and for renewal of all occupation. Failure to mark one of the ti	a copy of your discharge; if gencies to request statements onal licenses. Please mark the
	ame and addi ppropriate (ex hild Support levada Revisi egarding child ppropriate res rill result in de	t Information ed Statute 4 I support for sponse and c inial of the ap	gency, name of supervising offi 1: 82.319 requires all profession mapplicants for new licenses omplete the remainder of the for polication.	cer and phone number. Provide all and occupational licensing a and for renewal of all occupation. Failure to mark one of the ti	a copy of your discharge; if gencies to request statements onal licenses. Please mark the
I am subject to a court order for the support of one or more children and am not in compliance wit order or plan approved by the district attorney or other public agency enforcing the order for the repay of the amount owed pursuant to the order.	child Support levada Revisi egarding child ppropriate res vill result in de	t Information ed Statute 4 I support fro sponse and c inial of the ap I am not su I am subje- approved b	gency, name of supervising offi 1: 82.319 requires all profession mapplicants for new licenses complete the remainder of the for polication. bject to a court order for the sup- ty the district attorney or other p	cer and phone number. Provide all and occupational licensing a and for renewal of all occupation. Failure to mark one of the ti pport of a child. port of one or more children and	a copy of your discharge; if agencies to request statements onal licenses. Please mark the hree and completion of the form

	Occupational and Business Licensing 556 Wright Wa Carson City, Nevada 8971
- DIALA	(775) 884-469 dmv.nv.go
Applicant's Name	
Personal History Question	onnaire
Have you previously held or do you presently have a business or occu Vehicles in this State or by any other State's occupational licensing aut	pational license issued by the Department of Motor thority? Yes No
If Yes license number State	
Have you ever had a business or occupational license, in this state or a was denied, suspended, revoked, or had administrative sanction again	
I hereby authorize the Department of Motor Vehicles to make any back issuance of my license. In relation, I authorize any person or entity con agents or employees to furnish any information or opinions they may he investigation. I release from liability and promise to hold harmless under Nevada, Department of Motor Vehicles, its agents or employees and a opinions to the Department of Motor Vehicles related to my background information or the omission of the requested information in this question business or occupational license. Furthermore, I understand filing false	tacted by the Department of Motor Vehicles, its ave during the course of my initial background ar any and all causes of legal action, the State of ill persons or entities furnishing information or d investigation. I understand providing false nnaire is grounds to deny, suspend, or revoke my information to obtain any license or permit is a
	nstrauve Codes in addition to being subject to the
criminal act as defined in Nevada Revised Statutes and Nevada Admin administrative sanctions as prescribed by law. Signature of Applicant Signatures must be original. Photocopies are not acceptable.	Dale
Signature of Applicant Signatures must be original. Photocopies are not acceptable.	
Signature of Applicant Signatures must be original. Photocopies are not acceptable. State of Nevada County of	
Signature of Applicant Signatures must be original. Photocopies are not acceptable. State of Nevada County of Subscribed and sworn before me this day of20	Dale 6y
Signature of Applicant Signatures must be original. Photocopies are not acceptable. State of Nevada County of Subscribed and sworn before me this day of 20 Notary Public or Authorized Nevada DMV Representative	Dale by (Notary Seal)
Signature of Applicant Signatures must be original. Photocopies are not acceptable. State of Nevada County of Subscribed and sworn before me this day of20	Dale by (Notary Seal)
Signature of Applicant Signatures must be original. Photocopies are not acceptable. State of Nevada County of Subscribed and sworn before me this day of 20 Notary Public or Authorized Nevada DMV Representative	Dale by (Notary Seal)
Signature of Applicant Signatures must be original. Photocopies are not acceptable. State of Nevada County of Subscribed and sworn before me this day of 20 Notary Public or Authorized Nevada DMV Representative For Department Use C	Dale By
Signature of Applicant Signatures must be original. Photocopies are not acceptable. State of Nevada County of Subscribed and sworn before me this day of 20 Notary Public or Authorized Nevada DMV Representative For Department Use C Case No Application completed and signed Fingerprints Background	Dale By
Signature of Applicant Signatures must be original. Photocopies are not acceptable. State of Nevada County of Subscribed and sworn before me this day of 20 Notary Public or Authorized Nevada DMV Representative For Department Use C Case No Application completed and signed Fingerprints Background	Dale By
Signature of Applicant Signatures must be original. Photocopies are not acceptable. State of Nevada County of Subscribed and sworn before me this day of 20 Notary Public or Authorized Nevada DMV Representative For Department Use C Case No Application completed and signed Fingerprints Background Recommendation: Approved Denied	Dale By
Signature of Applicant Signatures must be original. Photocopies are not acceptable. State of Nevada County of Subscribed and sworn before me this day of 20 Notary Public or Authorized Nevada DMV Representative For Department Use C Case No Application completed and signed Fingerprints Background Recommendation: Approved Denied	Dale (Notary Seal) Only Investigation □ Total Fees \$
Signature of Applicant Signatures must be original. Photocopies are not acceptable. State of Nevada County of Subscribed and sworn before me this day of 20 Notary Public or Authorized Nevada DMV Representative For Department Use C Case No Application completed and signed Fingerprints Background Recommendation: Approved Denied	Dale (Notary Seal) Only Investigation □ Total Fees S
Signature of Applicant Signatures must be original. Photocopies are not acceptable. State of Nevada County of Subscribed and sworn before me this day of 20 Notary Public or Authorized Nevada DMV Representative For Department Use C	Dale (Notary Seal) Only Investigation □ Total Fees \$
Signature of Applicant Signatures must be original. Photocopies are not acceptable. State of Nevada County of Subscribed and sworn before me this day of 20 Notary Public or Authorized Nevada DMV Representative For Department Use C Case No Application completed and signed Fingerprints Background Recommendation: Approved Denied Signature of Employee	Date (Notary Seal) Only Investigation Total Fees S Date Date
Signature of Applicant Signatures must be original. Photocopies are not acceptable. State of Nevada County of	Date (Notary Seal) Only Investigation □ Total Fees S

Fingerprint Background Waiver



As an applicant who is the subject of a national fingerprint-based criminal history record check for a noncriminal justice purpose (such as an application for employment or a license, an immigration or naturalization matter, security clearance, or adoption), you have certain rights which are discussed below. All notices must be provided to you in writing. These obligations are pursuant to the Privacy Act of 1974, Title 5, United States Code (U.S.C.) Section 552a, and Title 28 Code of Federal Regulations (CFR), 50.12, among other authorities.

- You must be notified by (name of requesting agency) that your fingerprints will be used to check the criminal history records of the FBI and the State of Nevada.
- 2. Authority: The FBI's acquisition, preservation, and exchange of fingerprints and associated information is generally authorized under 28 U.S.C. 534. Depending on the nature of your application, supplemental authorities include Federal statutes, State statutes pursuant to Pub. L. 92-544, Presidential Executive Orders, and federal regulations, Providing your fingerprints and associated information is voluntary; however, failure to do so may affect completion or approval of your application.
- 3. Principal Purpose: Certain determinations, such as employment, licensing, and security clearances, may be predicated on fingerprint-based background checks. Your fingerprints and associated information/biometrics may be provided to the employing, investigating, or otherwise responsible agency, and/or the FBI for the purpose of comparing your fingerprints to other fingerprints in the FBI's Next Generation Identification (NGI) system or its successor systems (including civil, criminal, and latent fingerprint repositories) or other available records of the employing, investigating, or otherwise responsible agency. The FBI and/or the Central Repository for Nevada Records of Criminal History may retain your fingerprints and associated information/biometrics in NGI after the completion of this application, and, while retained, your fingerprints may continue to be compared against other fingerprints submitted to or retained by NGI.
- 4. Routine Uses: During the processing of this application and for as long thereafter as your fingerprints and associated information/biometrics are retained in NGI and/or Central Repository for Nevada Records of Griminal History, your information may be disclosed pursuant to your consent, and may be disclosed without your consent as permitted by the Privacy Act of 1974 and all applicable Routine Uses as may be published at any time in the Federal Register, including the Routine Uses for the NGI system and the FBI's Blanket Routine Uses. Routine uses include, but are not limited to, disclosures to: employing, governmental or authorized non-governmental agencies responsible for employment, contracting, licensing, security clearances, and other suitability determinations; local, state, tribal, or federal law enforcement agencies; criminal justice agencies; and agencies responsible for national security or public safety.
- 5. If you have a criminal history record, you should be afforded a reasonable amount to time to correct or complete the record (or decline to do so) before the officials deny you the employment, license, or other benefit based on information in the FBI criminal history record. The procedures for obtaining a change, correction, or update of your FBI criminal history record as set forth at, 28 CFR 16,34 provides for the proper procedure to do so.

0505RCCD-003(08/2020rev) Fingerprint Background Waiver

Applicant:		
Initial	Date	-

- 6. If agency policy permits, the officials may provide you with a copy of your FBI criminal history record for review and possible challenge. If agency policy does not permit it to provide you a copy of the record, you may obtain a copy of the record by submitting fingerprints and a fee to the FBI. Information regarding this process may be obtained at https://www.fbi.gov/services/cjis/identity-history-summary-checks and https://www.edo.cjis.gov.
- 7. If you decide to challenge the accuracy or completenes of your FBI criminal history record, you should send your challenge to the agency that contributed the questioned information to the FBI. Alternatively, you may send your challenge directly to the FBI by submitting a request via https://www.edo.cjis.gov. The FBI will then forward your challenge to the agency that contributed the questioned information and request the agency to verify or correct the challenged entry. Upon receipt of an official communication from that agency, the FBI will make any necessary changes/corrections to your record in accordance with the information supplied by that agency. (See 28 CFR 16.30 through 16.34.)
- 8. You have the right to expect that officials receiving the results of the fingerprint-based criminal history record check will use it only for authorized purposes and will not retain or disseminate it in violation of federal or state statute, regulation or executive order, or rule, procedure or standard established by the National Crime Prevention and Privacy Compact Council.
- 10. I hereby release from liability and promise to hold harmless under any and all causes of legal action, the State of Nevada, its officer(s), agent(s) and/or employee(s) who conducted my criminal history records search and provided information to the submitting agency for any statement(s), omission(s), or infringement(s) upon my current legal rights. I further release and promise to hold harmless and covenant not to sue any persons, firms, institutions or agencies providing such information to the State of Nevada on the basis of their disclosures. I have signed this release voluntarily and of my own free will.

A reproduction of this authorization for release of information by photocopy, facsimile or similar process, shall for all purposes be as valid as the original,

In consideration for processing my application I, the undersigned, whose name and signature voluntarily appears below; do hereby and irrevocably agree to the above.

Applicant's Name:			
PLEASE PRINT	Last Name	First Name	Middle
Applicant's Signature:			
Date:			
Agency Account #:			
Agency Representative:			
PLEASE PRINT	Last Name	First Name	Middle
Agency Representative S	ignature:		
Date:			
0505RCCD-003(08/2020re	v)		
Fingerprint Background Wa	niver		Page 2 of 2

Dealer Franchise Certification



Occupational and Business Licensing 555 Wright Way Carson City, Nevada 89711 (775) 684-4690 dmv.nv.gov

DEALER FRANCHISE CERTIFICATION

	License	e Number	
ndividual/Corporate Name		(If new applican	t, please leave blank)
DBA Name			
Mailing Address			
Street	City	State	Zip
Physical AddressStreet			
Street	City	State	Zip
Business Phone Number ()	FEIN		
Manufacturer/Distributor Name	***************	********	**********
Mailing Address			
Street	City	State	Zip
Physical Address			
Street	City	State	Zip
Authorized Agent	Phone Numbe	er ()	
Authorized Agent Address			
Authorized Agent AddressStreet	City	State	Zip
/ehicle Make	Contract Effective Date		
	Oomidet Enecuve Bate	·	
dealers and proper written notice of intereach such existing franchised dealer as Please check the box that applies all Highway and Off A copy of the contract, including specific A blanket contract, including specific dealectify that the identified dealer and manufacturer/dis	f-Highway Vehicle Dealers: dealer delivery and preparation obligation aler delivery and preparation obligations has stributor have executed a contract effective	as been made to the dep as, is attached for filing a as been or is filed as rec e on the date specified, s	partment and to us required. usined by law. subject to the
icensing provisions of NRS 482, for the representation ocation.	n and sales of the indicated make of motor Signature of Authorized Agent	r vehicles in the listed as	Ü
NOTE: In case of franchise termination or expiration, the effective date and specific grounds for termination notice be filed with the Director of the Nevada Departr franchising Nevada vehicle dealers, are included in N	Nevada Revised Statutes require that writ or expiration, at least 60 days prior to the ment of Motor Vehicles. Manufacturer and	tten notice be given the effective date and that distributor responsibilitie	dealer, including copy of the
OBL 329 (Rev 03/2022)			Page 14 of 16

Bond Requirements for Business License

Upon application for an off-highway vehicle dealer or lessor license, the applicant must furnish a surety bond in the amount of \$50,000. NRS 490.270

The bond covers the dealer's or lessor's principal place of business and all branches operated by him if:

- All are within the same county; and
- All are operated under the same name.

Surety Bonds (Form OBL-324)

Surety bonds for business licenses require submission of original bond, executed on a form supplied by the Department and having corporate surety thereon, duly licensed to do business within the State of Nevada. Cancellation or lapse in surety coverage will result in revocation of the business license.

The bond must be completed in its entirety, signed by a principal of the business, and countersigned by an agent of the surety company affording coverage. The corporate seal of the surety must be imprinted or affixed to the bond.

The bond must show the individual name, names of all partners, or if an LLP, LLC, or corporation, the LLP, LLC, or corporate name, and the name under which the licensee will be conducting business.

Example:

- Individual's full legal name and DBA name
- Full legal Names of all partners and DBA name
- LLP name and DBA name
- LLC name and DBA name
- Corporate name and DBA name, or
- Corporate name only if both corporate name and DBA are identical.

The name(s) on the surety bond must read the same as the name(s) on the application for license and all corresponding documents.

If any of the information contained on the surety bond is inaccurate or has been changed, the applicant or licensee must submit a corrected bond or a rider from the surety company affording coverage, correcting the information. **Do not write on, erase, white out, or in any way alter the information on the bond.** Any bond, whichhas been materially altered will be considered invalid by the Department and rejected.

Deposit in Lieu of Bond

In lieu of a surety bond, the applicant may deposit with the Department an equivalent amount of money in United States currency or a time certificate of deposit from a bank or savings and loan association situated in Nevada.

If an applicant or licensee wishes to use a time certificate in lieu of surety bond, the certificate must state the "business name" the word "or" and "Department of Motor Vehicles."

Example:

Rhonda's Roadsters or Department of Motor Vehicles

A letter must accompany the certificate from the originating bank stating that the funds are unavailable for release without written authorization from the Department.

Release of Deposit in Lieu of Bond Form OBL-251

Pursuant to NRS 490.280.4(a), a deposit in lieu of a surety bond must be held by the Department for a period of three years from the date the licensee ceases to be licensed by the Department or from the date the deposit has been replaced with another type of bond.

At the expiration of three years, the business principal(s) originally depositing the funds may apply for release of the deposit by submitting a Deposit Release Application (OBL251) to the Department. Upon verification by the Department that no outstanding claims exist, the deposit will be released.



555 Wright Way
Carson City, NV 89711
Reno/Sparks/Carson City (775) 684-4DMV (4368)
Las Vegas area (702) 486-4DMV (4368)
dmv.nv.qov

VEHICLE INDUSTRY BUSINESS LICENSE BOND

	License Type:
	☐ Dealer/Rebuilder/Lessor
	Distributor
	☐ Manufacturer ☐ Off-Highway Vehicle
	_ on righter venture
KNOW ALL MEN BY THESE PRES	SENTS:
That	, as principal,
(Inc	idividual or Corporate Name and Name Doing Business as)
ocated in the County of	, State of Nevada, obligee, and
	, a corporation organized and existing under and by virtue of the
(Name of Surety) aws of the State of	and authorized to transact a surety business in the State of Nevada, as surety
	State of Nevada in the penal sum of THOUSAND DOLLARS for the paymer
of which well and truly to be made	we hereby bind ourselves, our respective heirs, administrators, executors, successor
and assigns jointly and severally, fir	irmly by these presents:
To be effective on the	day of 20
	day of . 20
To be ellecaye on the	
THE CONDITION OF THIS OBLIG	
THE CONDITION OF THIS OBLIG	SATION IS SUCH THAT:
THE CONDITION OF THIS OBLIGATION OBLIGATION OF THIS OBLIGATION O	SATION IS SUCH THAT:
THE CONDITION OF THIS OBLIG. WHEREAS, the above-nar buying, selling, transporting, manuf or semitrailers; and	SATION IS SUCH THAT:
WHEREAS, the above-nar buying, selling, transporting, manuf or semitrailers; and WHEREAS, the above-nan action or actions of the principal and	sATION IS SUCH THAT: amed principal has been licensed to carry on or conduct in this State the business of facturing, distributing, brokering or dealing in new or used vehicles, trailers, motorcycle med surety herein agrees that any consumer, as defined in NRS 482.345, injured by the dor his salesmen involved in any fraud or fraudulent representation or in violation of an
WHEREAS, the above-nar buying, selling, transporting, manufor semitrailers; and WHEREAS, the above-nan action or actions of the principal and of the provisions of Chapter 482 or 0	ATION IS SUCH THAT: amed principal has been licensed to carry on or conduct in this State the business of facturing, distributing, brokering or dealing in new or used vehicles, trailers, motorcycle med surety herein agrees that any consumer, as defined in NRS 482.345, injured by the dorn his salesmen involved in any fraud or fraudulent representation or in violation of an Chapter 490 of the Nevada Revised Statutes or Nevada Administrative Codes may brin
WHEREAS, the above-nar buying, selling, transporting, manufor semitrailers; and WHEREAS, the above-nar action or actions of the principal and of the provisions of Chapter 482 or (action in said injured person's own iability of the bond is limited to the p	SATION IS SUCH THAT: amed principal has been licensed to carry on or conduct in this State the business of facturing, distributing, brokering or dealing in new or used vehicles, trailers, motorcycle med surety herein agrees that any consumer, as defined in NRS 482.345, injured by the dolor his salesmen involved in any fraud or fraudulent representation or in violation of an Chapter 490 of the Nevada Revised Statutes or Nevada Administrative Codes may bring name against the said surety. This bond is continuous in form and the total aggregate payment of the total amount of the bond. In the event of a dispute of a claim by the surety
WHEREAS, the above-nar buying, selling, transporting, manufor semitrailers; and WHEREAS, the above-nan action or actions of the principal and of the provisions of Chapter 482 or 0 action in said injured person's own liability of the bond is limited to the prompany, application may be made	SATION IS SUCH THAT: Inned principal has been licensed to carry on or conduct in this State the business of facturing, distributing, brokering or dealing in new or used vehicles, trailers, motorcycle med surety herein agrees that any consumer, as defined in NRS 482.345, injured by the door his salesmen involved in any fraud or fraudulent representation or in violation of an Chapter 490 of the Nevada Revised Statutes or Nevada Administrative Codes may bring a name against the said surety. This bond is continuous in form and the total aggregate payment of the total amount of the bond. In the event of a dispute of a claim by the sureties to the Director, Department of Motor Vehicles for good cause shown. After notice an
WHEREAS, the above-nar surjing, selling, transporting, manufor semitrailers; and WHEREAS, the above-name action or actions of the principal and of the provisions of Chapter 482 or 0 action in said injured person's own isability of the bond is limited to the prompany, application may be made	SATION IS SUCH THAT: amed principal has been licensed to carry on or conduct in this State the business of facturing, distributing, brokering or dealing in new or used vehicles, trailers, motorcycle med surety herein agrees that any consumer, as defined in NRS 482.345, injured by the dolor his salesmen involved in any fraud or fraudulent representation or in violation of an Chapter 490 of the Nevada Revised Statutes or Nevada Administrative Codes may bring name against the said surety. This bond is continuous in form and the total aggregate payment of the total amount of the bond. In the event of a dispute of a claim by the surety
WHEREAS, the above-nar surjing, selling, transporting, manufor semitrailers; and WHEREAS, the above-name action or actions of the principal and of the provisions of Chapter 482 or 0 action in said injured person's own isability of the bond is limited to the prompany, application may be made	SATION IS SUCH THAT: Inned principal has been licensed to carry on or conduct in this State the business of facturing, distributing, brokering or dealing in new or used vehicles, trailers, motorcycle med surety herein agrees that any consumer, as defined in NRS 482.345, injured by the door his salesmen involved in any fraud or fraudulent representation or in violation of an Chapter 490 of the Nevada Revised Statutes or Nevada Administrative Codes may bring a name against the said surety. This bond is continuous in form and the total aggregate payment of the total amount of the bond. In the event of a dispute of a claim by the sureties to the Director, Department of Motor Vehicles for good cause shown. After notice an
WHEREAS, the above-nar ouying, selling, transporting, manufor semitrailers; and WHEREAS, the above-nan action or actions of the principal and of the provisions of Chapter 482 or 0 action in said injured person's own lability of the bond is limited to the property, application may be made	SATION IS SUCH THAT: Inned principal has been licensed to carry on or conduct in this State the business of facturing, distributing, brokering or dealing in new or used vehicles, trailers, motorcycle med surety herein agrees that any consumer, as defined in NRS 482.345, injured by the door his salesmen involved in any fraud or fraudulent representation or in violation of an Chapter 490 of the Nevada Revised Statutes or Nevada Administrative Codes may bring a name against the said surety. This bond is continuous in form and the total aggregate payment of the total amount of the bond. In the event of a dispute of a claim by the sureties to the Director, Department of Motor Vehicles for good cause shown. After notice an
WHEREAS, the above-nar ouying, selling, transporting, manufor semitrailers; and WHEREAS, the above-nan action or actions of the principal and of the provisions of Chapter 482 or 0 action in said injured person's own lability of the bond is limited to the property, application may be made	SATION IS SUCH THAT: Inned principal has been licensed to carry on or conduct in this State the business of facturing, distributing, brokering or dealing in new or used vehicles, trailers, motorcycle med surety herein agrees that any consumer, as defined in NRS 482.345, injured by the door his salesmen involved in any fraud or fraudulent representation or in violation of an Chapter 490 of the Nevada Revised Statutes or Nevada Administrative Codes may bring a name against the said surety. This bond is continuous in form and the total aggregate payment of the total amount of the bond. In the event of a dispute of a claim by the sureties to the Director, Department of Motor Vehicles for good cause shown. After notice an
WHEREAS, the above-nar surjing, selling, transporting, manufor semitrailers; and WHEREAS, the above-name action or actions of the principal and of the provisions of Chapter 482 or 0 action in said injured person's own isbility of the bond is limited to the prompany, application may be made	SATION IS SUCH THAT: Inned principal has been licensed to carry on or conduct in this State the business of facturing, distributing, brokering or dealing in new or used vehicles, trailers, motorcycle med surety herein agrees that any consumer, as defined in NRS 482.345, injured by the door his salesmen involved in any fraud or fraudulent representation or in violation of an Chapter 490 of the Nevada Revised Statutes or Nevada Administrative Codes may bring a name against the said surety. This bond is continuous in form and the total aggregate payment of the total amount of the bond. In the event of a dispute of a claim by the sureties to the Director, Department of Motor Vehicles for good cause shown. After notice an
WHEREAS, the above-nar surjing, selling, transporting, manufor semitrailers; and WHEREAS, the above-name action or actions of the principal and of the provisions of Chapter 482 or 0 action in said injured person's own isability of the bond is limited to the prompany, application may be made	SATION IS SUCH THAT: Inned principal has been licensed to carry on or conduct in this State the business of facturing, distributing, brokering or dealing in new or used vehicles, trailers, motorcycle med surety herein agrees that any consumer, as defined in NRS 482.345, injured by the door his salesmen involved in any fraud or fraudulent representation or in violation of an Chapter 490 of the Nevada Revised Statutes or Nevada Administrative Codes may bring a name against the said surety. This bond is continuous in form and the total aggregate payment of the total amount of the bond. In the event of a dispute of a claim by the sureties to the Director, Department of Motor Vehicles for good cause shown. After notice an
WHEREAS, the above-nar surjing, selling, transporting, manufor semitrailers; and WHEREAS, the above-name action or actions of the principal and of the provisions of Chapter 482 or 0 action in said injured person's own isability of the bond is limited to the prompany, application may be made	SATION IS SUCH THAT: Inned principal has been licensed to carry on or conduct in this State the business of facturing, distributing, brokering or dealing in new or used vehicles, trailers, motorcycle med surety herein agrees that any consumer, as defined in NRS 482.345, injured by the door his salesmen involved in any fraud or fraudulent representation or in violation of an Chapter 490 of the Nevada Revised Statutes or Nevada Administrative Codes may bring a name against the said surety. This bond is continuous in form and the total aggregate payment of the total amount of the bond. In the event of a dispute of a claim by the sureties to the Director, Department of Motor Vehicles for good cause shown. After notice an
WHEREAS, the above-nar surjing, selling, transporting, manufor semitrailers; and WHEREAS, the above-name action or actions of the principal and of the provisions of Chapter 482 or 0 action in said injured person's own isbility of the bond is limited to the prompany, application may be made	SATION IS SUCH THAT: Inned principal has been licensed to carry on or conduct in this State the business of facturing, distributing, brokering or dealing in new or used vehicles, trailers, motorcycle med surety herein agrees that any consumer, as defined in NRS 482.345, injured by the door his salesmen involved in any fraud or fraudulent representation or in violation of an Chapter 490 of the Nevada Revised Statutes or Nevada Administrative Codes may bring a name against the said surety. This bond is continuous in form and the total aggregate payment of the total amount of the bond. In the event of a dispute of a claim by the sureties to the Director, Department of Motor Vehicles for good cause shown. After notice an
WHEREAS, the above-nar surjing, selling, transporting, manufor semitrailers; and WHEREAS, the above-name action or actions of the principal and of the provisions of Chapter 482 or 0 action in said injured person's own isbility of the bond is limited to the prompany, application may be made	SATION IS SUCH THAT: Inned principal has been licensed to carry on or conduct in this State the business of facturing, distributing, brokering or dealing in new or used vehicles, trailers, motorcycle med surety herein agrees that any consumer, as defined in NRS 482.345, injured by the door his salesmen involved in any fraud or fraudulent representation or in violation of an Chapter 490 of the Nevada Revised Statutes or Nevada Administrative Codes may bring a name against the said surety. This bond is continuous in form and the total aggregate payment of the total amount of the bond. In the event of a dispute of a claim by the sureties to the Director, Department of Motor Vehicles for good cause shown. After notice an

			Bond Number	
This bond may be canceled by the intention so to do. Said cancellation shall be Department of Motor Vehicles, Occupational	effective thirty	(30) days after	the receipt of said notice by	
Signed, sealed and dated this	day of		. 20	
		Λ	(Principal's Signature	
			(Principal's Printed Nan	ne)
		4	(Surety)	
		Telephone	Number of Surety: ()	
		0	(Mailing Address of Surety Comp	any, Street)
			(City, State and Zip Coo	le)
		Ву	(Signature, Attorney-In-Fact fo	r Surety)
		(The Corpor	(Printed Name, Attorney-In ate Seal of the Surety Company m to the bond form) (Surety Seal)	-Fact) ust be imprinted or affixed
			igent of the issuing company must gned on behalf of:	countersign this form)
		-	(Surety)	_
		this	day of	, 20
			(Signature, Agent)	
		-	(Printed Name, Agent)
		-	(Business Name, Ager	t) ·
			(Business Address, Age must be original. Electronic signal epted. Any alterations will void this	ures and/or photocopies




Occupational and Business Licensing 555 Wright Way Carson City, Nevada 39711 (775) 684-4690 dmv.nv.gov

DEPOSIT RELEASE APPLICATION

Contract Contract				Very state of	
DBA Name: f applicable)			Phone	Number	
Mailing Address					
Obveign) Address	Bireet	City	State	Zip	
Physical Address	Street	City	State	Zip	
Type of Deposit: □Cash □Savi	ngs/Time Certificate No.			□ Other	
	The second second				
Amount of Deposit: \$		_			
Bank Name					
Address					
Reason for Release					
eschaent Retica Mac	e				
Principal's Printed Warn					
				Date	
Principal's Signature _ State of Nevada					
Principal's Signature State of Nevada County of				Date	
Principal's Signature _ State of Nevada					
Principal's Signature State of Nevada County of				Date	
Principal's Signature State of Nevada County of Subscribed and sworn				by	
Principal's Signature State of Nevada County of Subscribed and sworn	before me this, (day of		by	
Principal's Signature State of Nevada County of Subscribed and sworn	before me this, (day of	(Notary S	by	□ Denied
Principal's Signature State of Nevada County of Subscribed and sworn	before me this levada DMV Rapresentative FOR	day of	(Notary S	by	□ Denied
Principal's Signature State of Nevada County of Subscribed and sworn	before me this levada DMV Rapresentative FOR	day of	(Notary S	bybyby	
Principal's Signature State of Nevada County of Subscribed and sworn	before me this levada DMV Representative FOR sentative's Signature	day of	(Notary S ENT USE ON!	by	
Principal's Signature State of Nevada County of Subscribed and sworn of the second of the sworn of the second of the sworn of the second	before me this levada DMV Representative FOR sentative's Signature	DEPARTM	(Notary S ENT USE ON!	by Approved Approved	□ Denled
Principal's Signature State of Nevada County of Subscribed and sworn of the second of the sworn of the second of the sworn of the second	before me this(levada DMV Representative FOR sentative's Signature Signature	DEPARTM	(Notary S ENT USE ONI Ne	bybyby	
Principal's Signature State of Nevada County of Subscribed and sworn of the sworn o	before me this(levada DMV Representative FOR sentative's Signature Signature	DEPARTMI	(Notary S ENT USE ONI Ne	by Approved Approved	□ Denled

Sample Business License



Temporary Location License (Form OBL-261)

(NAC 490.170 - 490.190)

A licensed OHV dealer may not exhibit, display for sale, or sell off-highway vehicles at a temporary location without first obtaining a temporary license for sale or exhibit of an off-highway vehicle.

"Exhibit an off-highway vehicle" means to display three or more off-highway vehicles owned or controlled by a licensed off-highway vehicle dealer at a temporary location and at which:

- 1. The licensed dealer's name is displayed on or about each off-highway vehicle;
- 2. Any solicitation or sale is prohibited;
- 3. A salesperson or representative of the licensed dealer is not present; and
- 4. A telephone of any other device for communication with a salesperson or representative of the dealer is not provided.

A Temporary Location License to exhibit off-highway vehicles for sale is valid for a period not to exceed 21 days. The license fee to exhibit off-highway vehicles at a temporary location is \$25.00.

"Display an off-highway vehicle for sale" means to display one or more off-highway vehicles owned or controlled by a licensed off-highway vehicle dealer at a temporary location and at which:

- 1. A salesperson or representative of the licensed dealer is present; or
- 2. A telephone or any other device for communication with a salesperson or representative of the dealer is provided.

A Temporary Location License to display off-highway vehicles for sale is valid for a period not to exceed 7 days. The license fee to display off-highway vehicles for sale at a temporary location is \$75.00.

An application for temporary license to exhibit off-highway vehicles or to display off-highway vehicles for sale must be submitted on a form supplied by the Department, at least three days prior to the date of the sale or exhibit.

Requests for Temporary Location Licenses in a county other than the county of the permanent place of business, requires a rider to the surety bond or a new bond to cover the county in which the event is to take place.

The Temporary Display for Sale License must be posted at the location of the sale. The off-highway vehicle dealer must also display a sign that is at least two square feet in size stating the name of the dealership.

All applications for Temporary Location License must have the original signature of an authorized representative of the business.

The bottom portion of the application regarding business license and zoning approval must be completed by an authorized city or county official prior to submission. If the form

is not signed appropriately, the application will be rejected. If the sale is held on public property, the bottom portion of the application is not required to be completed.

This is a list of some of the frequently used public properties:

- Lawlor Events Center
- Washoe County Fairgrounds
- Thomas and Mack Center
- Reno Sparks Convention Center
- Cashman Field
- Sam Boyd's Event Center
- Elko Convention Center
- Las Vegas Convention Center

If you have any questions regarding whether a particular location is public property, please refer to the licensing department in that city or county.



Occupational and Business Licensing 555 Wright Way Carson City, Nevada 89711 (775) 884-4690 dmv.nv.gov

APPLICATION FOR TEMPORARY LOCATION LICENSE Must be submitted at least three (3) days prior to commencement of the event

Fees: \$25.00 Exhibit of Ve Number of Vehicles:	hicle(s) \$75.00 Display of Vehicle(s) New vehicles (see reverse of Used vehicles	for Sale of application for requirements)
Business Name:		_
License Number:		
Mailing Address:		
ocation of Exhibit or Sale;		
Physical Address:		
City, State and Zip:		
Beginning Date of Exhibit or Sa	lé:Ending Dale;	
Authorized Representative's Pr	inted Name Signature	
Date		
	e completed by City/County Licensing Author red and signed prior to submission to the Dep	
Must be complet The above named applicant is ordinances as they pertain to di	ted and signed prior to submission to the Dep in compliance with all city/county business licer isplay or sale of vehicles at the location and date	artment of Motor Vehicles. sing requirements and zoning regulators of the event as listed.
Must be completed. The above named applicant is ordinances as they pertain to discusse: Has Been Is	ted and signed prior to submission to the Dep in compliance with all city/county business licer isplay or sale of vehicles at the location and date ssued Will Be Issued Is Not Requ	artment of Motor Vehicles. sing requirements and zoning regulators of the event as listed.
Must be completed. The above named applicant is ordinances as they pertain to discusse: Has Been Is Authorized City/County Official	ted and signed prior to submission to the Dep in compliance with all city/county business licer isplay or sale of vehicles at the location and date ssued Will Be Issued Is Not Requ	artment of Motor Vehicles. sing requirements and zoning regulator of the event as listed.
Must be completed. The above named applicant is profinances as they pertain to discusses: Has Been Is Authorized City/County Official Zoning approval:	in compliance with all city/county business licer splay or sale of vehicles at the location and date supply Will Be Issued Is Not Requ	artment of Motor Vehicles. sing requirements and zoning regulator of the event as listed.
Must be completed. The above named applicant is ordinances as they pertain to discusse: Has Been Is Authorized City/County Official Zoning approval: Location Approved for:	ted and signed prior to submission to the Depter in compliance with all city/county business licer isplay or sale of vehicles at the location and date issued Will Be Issued Title	artment of Motor Vehicles. sing requirements and zoning regulator of the event as listed.
Must be completed the above named applicant is ordinances as they pertain to discincense: Has Been Is Authorized City/County Official Zoning approval:	ted and signed prior to submission to the Deptin compliance with all city/county business licer isplay or sale of vehicles at the location and date issued Will Be Issued Title	artment of Motor Vehicles. Insing requirements and zoning regulator of the event as listed Ired Phone Number Phone Number
Must be complete The above named applicant is ordinances as they pertain to di License: Has Been Is Authorized City/County Official Zoning approval: Location Approved for: Exh Authorized City/County Official	ted and signed prior to submission to the Depter of Compliance with all city/county business licer is play or sale of vehicles at the location and date is sued Will Be Issued Title Title To be completed by Authorized DMV Represe	artment of Motor Vehicles. Is ing requirements and zoning regulate of the event as listed Phone Number Phone Number
Must be complete. The above named applicant is ordinances as they pertain to discusses. Has Been Is Authorized City/County Official Zoning approval: Localion Approved for: Exh Authorized City/County Official	ted and signed prior to submission to the Depter of Compliance with all city/county business licer is play or sale of vehicles at the location and date is sued Will Be Issued Title Title To be completed by Authorized DMV Repressis	artment of Motor Vehicles. nsing requirements and zoning regulator of the event as listed. ired Phone Number Phone Number



Occupational and Business Licensing 555 Wright Way Carson City, Nevada 89711 1775) 884-4680 dmv.nv.gov

Temporary Location License Requirement Sheet

NAC 482.055 "Display a vehicle for sale" defined. "Display a vehicle for sale" means to display one or more vehicles owned or controlled by a licensed dealer at a temporary location and at which:

- A salesman or representative of the licensed dealer is present, or
- A telephone or any other device for communication with a salesman or representative of the licensed dealer is provided.

NAC 482.060 "Exhibit vehicles" defined. "Exhibit vehicles" means to display three or more vehicles owned or controlled by a licensed dealer at a single temporary location and at which:

- The licensed dealer's name is displayed on or about each vehicle;
- Any solicitation or sale is prohibited;
- 3. A salesman or representative of the licensed dealer is not present, and
- A lelephone or any other device for communication with a salesman or representative of the ficensed dealer is not provided.

Display for Sale or Exhibit Vehicles

Applications must be submitted to the Department at least three (3) days before the event begins:

Applications must be completed in full and signed by a business principal or authorized representative.

The lower portion of the application must be completed and signed by authorized City/County Licensing and Zoning officials.

Display of Vehicles for Sale

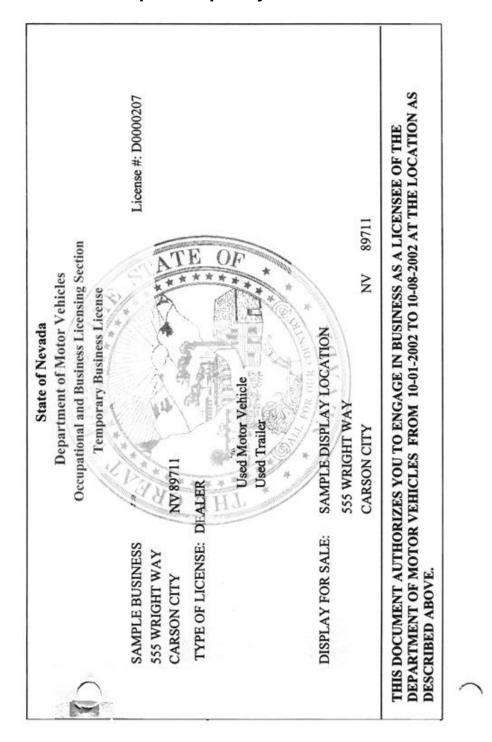
A licensee may be issued a maximum of six (6) Temporary Display for Sale Licenses within a calendar year.

If sale is taking place in a county other than the county licensed in, the licensee must submit the following with the application for Temporary Location.

- Franchise Letter authorizing the Dealer to display vehicle for sale in the additional county.
- 2. A New bond or rider to the existing bond to cover the additional county.

CSL 261 (02/2022)

Sample Temporary Location License



Licensing of an Additional Location

An additional location of an off-highway vehicle dealership is considered a separate and new business and must meet all requirements of a new business, with the following exceptions:

- If the principals on the application for an additional location have submitted fingerprint cards, it is not necessary to submit additional fingerprint cards with the application for the second location.
- The bond covering the off-highway vehicle dealer's principal place of business will
 cover the additional location if located in the same county and operated under the
 same name. A rider from the bonding company, acknowledging coverage for the
 additional location is acceptable. For any business located in a different county
 and/or operated under a different name, a separate bond is required.

Application for business license at an additional location is processed in the same manner as an original application. Upon approval, a business license number will be issued. Supplies such as Off-Highway Vehicle Dealer's Report of Sale books are issued by business license number and cannot be transferred between locations.

The business license and salesperson license are displayed at the licensee's physical location as listed on the license. Books and records must be made available for inspection by the Department during normal business hours.

Change of Business Principal Information

Documentation for change of business information may be submitted at any Occupational and Business Licensing office.

Adding a Business Principal

To add a principal to an existing business, an updated business license application must be submitted, signed by a current principal of the business, checking the change of business principal box, and listing all principal's full legal names in the ownership section.

A Personal History Questionnaire form OBL-242 completed with one set of fingerprints and a fingerprint processing fee must be submitted for the new business principal with the license application.

Updated Personal History Questionnaire form OBL-242 must be completed by existing principal(s).

If the business is either an individual or a partnership, a rider to the bond must be submitted adding the new principal's full legal name.

If the business is LLP, LLC, or corporation, new corporate documents reflecting the change of business principals or corporate officers are required.

The Department will conduct a background investigation on the applicant being added to the business and upon determination of eligibility for licensing, update the records of the Department to reflect the new information.

Removing a Business Principal

To remove a principal from the business license, an updated business license application reflecting the change of business principal information must be submitted to the Department along with a letter from the principal being removed stating that the principal is resigning from the business or relinquishing interest in the business and wishes to be removed.

An Updated Personal History Questionnaire form OBL-242 must be completed by existing principal(s).

If the business is an LLC or corporation, new corporate documents and corporate filing reflecting the change of officers must be submitted.

If the business is a partnership, a rider to the bond must be submitted reflecting the removal of the principal.

In the event of the death of a principal, documentation of the death and a request to remove the person from the license is acceptable.

If a business is individually owned and the principal dies, the Department must be notified. Business operations must cease and the Department will change the business record to "Out-of-Business" status. A surviving spouse or surviving child may not continue to operate a business if not listed on the original license.

Change of Business Address

When a licensee changes the location or name of any of the established places of business, he cannot conduct business under the new name, or at the new location, until he has been issued a license for the new name or location from the Department. NRS 490.360.4

Documentation for change of address may be submitted to any Occupational and Business Licensing office.

Change of Physical Address

When a licensee changes the physical address of the business, an updated business application form must be submitted to the Department documenting the new address information.

An Updated Personal History Questionnaire form OBL-242 must be completed by existing principal(s).

New city or county business licenses, rider to the bond and photo of the new location reflecting the new address must accompany the updated application form.

If the new location of the business is in a county different from that of the previous location, a new bond or rider to the current bond reflecting the change of county of residence must also be submitted.

Off-highway Dealers who sell new off-highway vehicle makes must also submit a Franchise Authority noting the change.

Upon approval, the Department will issue a revised business license and salespersons licenses. All licenses will be issued for the remaining portion of the calendar year.

Change of Mailing Address

When a licensee changes only the mailing address of the business, an updated business application reflecting the change of mailing address or a letter documenting the new mailing address with this information must be submitted to the Department. No other documentation is needed to change the mailing address only.

Renewal of Business License

All business licenses for off-highway vehicle dealers and salespersons licenses expire December 31st of each year. Licenses issued throughout the year expire on December 31st and pay the same fee; there is no prorating of fees. Licenses issued on or after November 1st, are valid for the following year.

Renewal applications are emailed to all licensees the first week of November of each year. The Occupational and Business Licensing Section of the Compliance Enforcement Division processes all renewals. Licensees are urged to submit the renewal form and fees early to allow processing time. Renewals may also be processed on the web at dmv.nv.gov.

A business principal listed on the renewal form must sign the renewal application. The renewal application will be returned if it is not signed by a business principal. A completed Child Support form OBL-268 must accompany the renewal application for each principal. If the form is missing for any of the principals, the renewal application and fees will be rejected and returned to the business. Businesses renewing online are required to maintain completed Child Support forms and make available when requested.

If the Department does not receive the renewal application prior to close of business on December 31st, all activity must cease until the license is renewed. Failure to cease business operations until the licensee is renewed may result in administrative fines and/or revocation of the license. Renewal applications submitted more than 30 days after the expiration of the license will not be accepted. Failure to renew prior to expiration or within 30 days of expiration will cause the license to be placed in an out of business status and a new application is required.

If the principal wishes, he may designate an office manager or resident agent, who will have authorization to sign the renewal and any other paperwork on behalf of the business. This authorization must be submitted to an Occupational and Business Licensing office in writing on the "Letter of Authorization" form OBL-276 and signed by a business principal. This person must submit a completed Personal History Questionnaire form OBL-242, one set of fingerprints and a \$40.25 fingerprint processing fee.

Any change made to the business requires the submission of documentation with the renewal. See "Change of Business Information" section or contact your local Occupational and Business Licensing office for instructions and/or forms.

Salespersons licenses may be renewed at the time of renewal of the business license. If a licensee does not wish to renew a salespersons license, follow the instructions on the renewal notice. A completed Child Support form OBL-268 must accompany the renewal application for each salesperson being renewed. If the form is missing for any of the salespersons, the renewal application and fees will be returned to the business. Businesses renewing online are required to maintain completed Child Support forms for salespersons at their established place of business and make available to the Department upon request.

Going Out of Business

When a business licensee goes out of business, the business principal or officer must notify the Department immediately. The licensee must complete an Out of Business Memorandum form OBL-266. This form is documentation that the business voluntarily went out of business and includes the date the business closed.

Unused portions of Off-Highway Vehicle Dealer's Report of Sale books issued to the licensee by the Department must be returned at the time the business ceases to operate. The dealer is responsible for maintaining copies of all reports of sale that were issued by the business for a period of three years from the date of issue.



Occupational and Business Licensing 555 Wright Way Carson City, NV 89711 (775) 684-4690 dntv.nv.gov

OUT OF BUSINESS NOTIFICATION

NRS Chapters 445B, 482, 483, 487 and 490

Business Name		DMV Business License # (Attach original business license to this form			
Business Address		(Amer	in uniginide updates	oe moerice to tree town	
V. 1. 1. 1. 1. 1. 1. 1. 1. 1. 1. 1. 1. 1.	Street Address	City	State	Zip Cade	
Reason for Closure		Date of Business Closure			
Forwarding Contact Informa	ation:				
Name	Phone Number	Email			
Address	- Walking		-		
Str	reet Address	City	State	Zip Code	
	all plates surrendered, tf a plate issu				
	a completed Lost Plate Affidavit OBI				
Plate Number(s)	Plate Number(s)	Plate Number(s)	P	late Number(s)	
		-	_		
-					
	-				
Sunnties: List all unused secur	ed documents surrendered. (Attach	additional sheet if necess	arvi		
		a to the second second	Sel.	native (A) inches et a)	
Document Name	Control Number(s)	Document Name	Co	ontrol Number(s)	
		-	_		
			-		
71.1.1.1.					
Dealers/Rebuilders Only:					
	salesperson ceases to be employe son's license to DMV within 10 days		e dealer shall	notify DMV by	
Dealer Report of Sale:	Please transmit Electronic DRS trai	nsactions prior to submitti	ng this form to	DMV.	
Once this form is proce.	ssed by DMV your login credentials	to the EDRS web portal	vill no longer	be valid.	
Principal's Printed Name		Title			
Establish de Calva		7			
Principal's Signalure		Date			
	Signatures must be originals. Photo	ocopies are not acceptable			
		e Only			
	OBL Office Us	c omi			
Date Repeived	OBL Office Us Date Processed	Tach M	imbe:		

Report of Sale Extension Form (Form OBL-275)

If an off-highway vehicle dealer is unable to submit the Off-Highway Vehicle Dealer's Report of Sale and title documents to the Department within the statutory time frame, the dealer may request an extension of time.

Extension requests must be submitted within the 30-day time frame required for submission of an ORS by NAC 490.095.

A request for an extension must be submitted to an Occupational and Business Licensing office on an Extension Request (form OBL-275). The request must explain why the dealer is unable to submit the title documents within the regulatory time frame. An authorized representative of the dealership must sign the form and a photocopy of the ORS must accompany the request.

An extension should be requested only when absolutely necessary and will be granted on an exception only basis. Dealers are required, by Nevada Administrative Code, to send title documentation to the Department within the required time frame and may be subject to an audit, administrative fine or administrative action against their business license for failure to comply.

A notice of approval or denial of the ORS extension will be mailed to the business. If the request is denied, the reason will be marked on the extension form.

Date of Transaction: <u>NAC 490.300 – 490.315</u> defines the actual date of the sale or lease of a new or used off-highway vehicle as the day the ORS is executed. This date may not be changed, extended, or altered.



Occupational and Business Licensing 555 Wright Way Carson City, NV 89711 (775) 684-4690 dmv.nv.qov

REPORT OF SALE EXTENSION REQUEST

NAC 482.565 and NAC 490.095 (For Highway and Off-Highway Vehicle Dealers)

Business Name:		
Mailing Address:		
Physical Address		
Phone Number		FAX Number
DRS/ORS Number		DRS/ORS Issuance Date:
Year:	Make;	VIN:
Reason extension i	is being requested (explain in detail	0:
Requested by	inted Name of Business Principal or Authorized	Regresentative
	s Principal or Authorized Representative	Title of Authoriced Representative
Instructions	s Liucibal of Anniotree Rebiesestative	file of Authorided Representative
	nty (20) days from the DRS issuant	
• Twe • Thirt • Thirt 2. A photocopy of the To Be	by (30) days from the DRS issuance by (30) days from the ORS issuance the DRS/ORS must accompany this completed by Occupational and of time for submitting this DRS/ORS has been submitting this DRS/ORS has been submitted by the BRS/ORS has been	e date on used highway vehicles e date on new or used off-highway vehicles. form. d Business Licensing Personnel Only:
• Twe • Thirt • Thirt 2. A photocopy of the To Be	by (30) days from the DRS issuance by (30) days from the ORS issuance the DRS/ORS must accompany this completed by Occupational and of time for submitting this DRS/ORS has been submitting this DRS/ORS has been submitted by the BRS/ORS has been	e date on used highway vehicles e date on new or used off-highway vehicles. form. d Business Licensing Personnel Only: has been granted until
• Twe • Thirt • Thirt 2. A phiotocopy of the To Be □ An extension	by (30) days from the DRS issuance by (30) days from the ORS issuance the DRS/ORS must accompany this completed by Occupational and of time for submitting this DRS/ORS in of time for submitting this DRS/ORS in	e date on used highway vehicles e date on new or used off-highway vehicles. form. d Business Licensing Personnel Only: has been granted until has been denied for the following reason(s).
Twe Thirt To Be An extension	by (30) days from the DRS issuance by (30) days from the ORS issuance the DRS/ORS must accompany this c Completed by Occupational and of time for submitting this DRS/ORS h Not submitted within the statutory to A photocopy of the DRS/ORS was	e date on used highway vehicles e date on new or used off-highway vehicles. form. d Business Licensing Personnel Only: has been granted until has been denied for the following reason(s).
Twe Third Third An extension An extension	by (30) days from the DRS issuance by (30) days from the ORS issuance the DRS/ORS must accompany this completed by Occupational and of time for submitting this DRS/ORS had fitne for submitting this DRS/ORS had been been been been been been been bee	e date on used highway vehicles a date on new or used off-highway vehicles. a form. d Business Licensing Personnel Only: has been granted until has been denied for the following reason(s). hime frame. not attached. y in submitting extension request is required. his not sufficient to have an extension granted and has
Twe Thirt To Be An extension To Be	by (30) days from the DRS issuance by (30) days from the ORS issuance the DRS/ORS must accompany this c Completed by Occupational and of time for submitting this DRS/ORS h Not submitted within the statutory to A photocopy of the DRS/ORS was A detailed explanation for the delay The reason given for the extension	e date on used highway vehicles a date on new or used off-highway vehicles. form. d Business Licensing Personnel Only: has been granted until has been denied for the following reason(s). ime frame. not attached. y in submitting extension request is required, is not sufficient to have an extension granted and has orcement Division office.
Twe Third Third An extension An extension	by (30) days from the DRS issuance by (30) days from the ORS issuance by (30) days from the ORS issuance the DRS/ORS must accompany this completed by Occupational and of time for submitting this DRS/ORS has not fitted for submitting this DRS/ORS has a photocopy of the DRS/ORS was A detailed explanation for the detay the reason given for the extension been submitted to Compliance Enforced	e date on used highway vehicles a date on new or used off-highway vehicles. a form. d Business Licensing Personnel Only: has been granted until has been denied for the following reason(s). hime frame. not attached. It is not sufficient to have an extension granted and has orcement Division office. Impleted.
• Twe • Third • Third • Third 2. A photocopy of the second	by (30) days from the DRS issuance by (30) days from the ORS issuance the DRS/ORS must accompany this be Completed by Occupational and of time for submitting this DRS/ORS h of time for submitting this DRS/ORS h Not submitted within the statutory ti A photocopy of the DRS/ORS was A detailed explanation for the delay The reason given for the extension been submitted to Compliance Enfo	e date on used highway vehicles a date on new or used off-highway vehicles. If form. If Business Licensing Personnel Only: In as been granted until

Authorizing an Employee to Conduct Business with the Department (Form OBL-276)

To protect your business and prevent unauthorized persons from fraudulently obtaining titles, controlled forms, licensing supplies or transacting business in your name, written authorization on a Letter of Authorization form OBL-276, must be filed with the Department identifying any person, other than the licensed principals, acting on behalf of the business and the type of transactions authorized.

A licensed principal must sign the Letter of Authorization and authorized persons must be employees of the business.

A person wishing to conduct title transactions, obtain titles or request forms on behalf of a licensed dealer must possess sufficient identification to establish their identity and relationship to the licensed business. If identification cannot be confirmed, the person will not be allowed to complete transactions on behalf of the business.

Preferred forms of identification are a Nevada Driver's License or Nevada Identification Card. Another state's driver license or identification card, which contains a picture and signature of the applicant, is acceptable.

The business must be actively licensed with current bond and insurance in order to receive licensing supplies or transact business.



Occupational and Business Licensing 555 Wright Way Carson City, Nevada 89711 (775) 684-4690 dmv.nv.gov

LETTER OF AUTHORIZATION

Business Name:		Business License Number		
Address:				
City State Zip Code:				
elephone Number ()				
Please check appropriate authori;	zation boxes:			
All Activities Pick Up Supplies Sign Renewal Form	☐ Pick Up Licenses☐ Pick Up Titles☐ Sign Titles	☐ Pick Up Plates/Decals ☐ Sign Forms		
Printed Name of Authorized Agen	ut.	Signature		
Printed Name of Authorized Agen	de la companya de la	Signature		
Printed Name of Authorized Agent		Signature		
and the second second				
Printed Name of Authorized Agen	nt rauthorized to represent my business;	Signature		
Printed Name of Authorized Agen		2.7.		
Printed Name of Authorized Agen The listed Agent(s) is no longer	authorized to represent my business:			
Printed Name of Authorized Agen The listed Agent(s) is no longer Printed Name of Agent Printed Name of Agent	rauthorized to represent my business: Printed Name of Agent	Printed Name of Agent Printed Name of Agent		
Printed Name of Authorized Agen The listed Agent(s) is no longer Printed Name of Agent Printed Name of Agent	Printed Name of Agent Printed Name of Agent	Printed Name of Agent Printed Name of Agent		
Printed Name of Authorized Agen The listed Agent(s) is no longer Printed Name of Agent Printed Name of Agent hereby authorize the changes as	Printed Name of Agent Printed Name of Agent	Printed Name of Agent Printed Name of Agent		
Printed Name of Authorized Agen The listed Agent(s) is no longer Printed Name of Agent Printed Name of Agent hereby authorize the changes as Printed Name of Principal Signature of Principal	Printed Name of Agent Printed Name of Agent	Printed Name of Agent Printed Name of Agent Nevada Department of Motor Vehicles Dafe		

Occupational Salesperson Licensing

"Off-Highway Vehicle Salesperson" (NRS 490.062) means: A person employed by an off-highway vehicle dealer, under any form of contract or arrangement to sell, exchange, buy, or offer for sale, or exchange an interest in an off-highway vehicle to any person, who receives or expects to receive a commission, fee or any other consideration from the seller or purchaser of the off-highway vehicle; or a person who exercises managerial control within the business of an off-highway vehicle dealer or a long-term or short-term lessor, or who supervises salespersons employed by an off-highway vehicle dealer or a long-term or short-term lessor, whether compensated by salary or by commission, or who negotiates with or induces a customer to enter into a security agreement on behalf of an off-highway vehicle dealer or a long-term or short-term lessor.

Requirements for Licensing

- 1. Certificate of Employment (OBL-236) completed and signed by a licensed Nevada Off-Highway Vehicle Dealer.
- 2. Personal History Questionnaire (OBL-242) completed by applicant.
- 3. One set of fingerprints for each principal and/or corporate officer. Applicants must be fingerprinted by an authorized DMV representative or a law enforcement agency. Some agencies may charge for fingerprinting. Check with your local agency.
- 4. Occupational License (Salesman) Disclaimer (OBL-264). Disclaimer must be notarized or signature witnessed by an authorized DMV representative.
- 5. Non-refundable license application fee.

NOTE: All forms must be completed in full. See each form for specific information required.

<u>Fees</u>	
Fingerprint Fee	\$40.25
Original License	\$75.00
Annual Renewal	\$40.00
Transfer	\$20.00

Occupational salesmen licenses expire on December 31st of each year. The cost for licensees issued throughout the year is the same, there is not prorating of fees. If the license has been expired for 6 months or more, the applicant must submit a new application, a set of fingerprints, and pay the original license fee.

A person may not engage in the activities of an off-highway vehicle salesperson without first applying for and being issued an off-highway vehicle salesperson's license by the Department.

Photo identification is required at the time of submittal of an application. Applicants must be at least eighteen years of age.

Upon receipt of the completed application and fees, the Department will issue a 60-day temporary permit, which will allow the salesperson to engage in sales activities for the employer until the background investigation is completed and a permanent license is issued.

The temporary permit, as well as the permanent license, must be displayed at the employer's business, in a place where it is visible by the general public.

If a person ceases to be employed, the employer must notify the Department within ten days of the date of termination and return the license to or temporary permit to the Department.


If the individual is not re-employed within 30 days, the license will be denied and the applicant may reapply not less than six months from the date of denial.

An off-highway vehicle salesperson may not re-engage in the activities of a salesperson until a Certificate of Employment (form OBL-236) from the new employer is submitted a license transfer fee is paid.

An off-highway vehicle salesperson may only be licensed to work at one licensed Nevada dealership.

If a licensed salesperson changes their residential address, the salesperson must submit a written notice of the change to the Department within 10 days after the change occurs.

DMV Occupational License Sample





Occupational and Business Licensing 555 Wright Way Carson City, Nevada 89711 (775) 684-4690 dny ny poy

	CERTIFICA	ATE OF I	EMPLOYMEN	IT		
SALESPERSON	INSPECTOR					FEES
		Diesel Registration Renewal		wal	■ New	\$
					Renewal	
DRIVE SCHOOL I	ISTRUCTOR:	☐ Belt	nind the Wheel		□ Transfer	
CDL Non C	DL	☐ Ger	neral Classroom			
DUI SCHOOL INST	TRUCTOR	Ger	neral Classroom	Under	18	
TRAFFIC SAFETY	SCHOOL INSTRUCTOR	Tra	inee			
EMPLOYEE:						
Full Legal Name			_ DMV Occupat	ional L	icense#	
NV Driver's License #	or Date of Birth		Telep	hone N	lumber (-2
Mailing Address	Street					
				City	State	Zip
Physical Address	Street			Dity	State	Zip
			ernina.	Olly	State	- 49
NRS/NAC Chapters	ute and Nevada Administrati NRS/NAC Chapters 4		RS/NAC Chapt	er T	NRS/NAC Chap	ters 487 & 597
445B & 482 Station and Inspector	490	4	83		(Body Shop & (Garage only)
licensing.	Broker, Dealer, Distribution Term Lessor, Manufacturer, Rebuilde Salesman, Short Term Lessor and Transporter licensing, including Off-Highway Vehicle Industricessing.	der. m ler ff-			Body Shop, Gar Pool and Wreck registration.	
Code Chapters with re stated therein I declar	esponsibility to review the afore spect to the license or registral e under penalty of perjury that	tion I am ap the informa	oplying for and a ation contained i	gree to n this fi	comply with the orm is true and c	requirements
EMPLOYER:						
Business Name			DMV	Busine	ss License #	
Address					()	
Street		(C)P	State	Zip	Talech	ane Number
Authorized Representa	ative's Name and Title (Print)					
Authorized Representa	References.					



Occupational and Business Licensing 555 Wright Way Carson City, Nevada 89711 (775) 684-4690 dmv.nv.gov

OCCUPATIONAL LICENSE (SALESPERSON) DISCLAIMER

482.362.1			
402.302.1	Payment of a non-refundable licens 31 of each calendar year and may fee of \$40. A non-refundable fee of	be renewed annually upo	on the payment of a
482.362.4	An application for a salesperson's lice be suspended or revoked upon the f	ense may be denied and a sa ollowing grounds:	ilesperson's license may
(t)	Failure of an applicant to establish employed by a licensed and bonder lessor or rebuilder.		
2.	Conviction of a class A or B felony.		
3.	Conviction of a class C, D, or E felor	y within the immediately pro-	eceding 10 years
4.	Conviction of a gross misdemeanor	within the immediately preci	eding 10 years.
5.	Conviction of a misdemeanor within ofany of the provisions of this chapte		20 years for violation
6.	Falsification of the application	14	
7.	Evidence of unfitness as described i	n NRS 482.3255	
8.	Failure of the applicant to provide an	y information deemed nece	essary by the
9.	Departmentto process the application Any reason determined by the direct	N.	of the public
9,	Any reason determined by the timed	or to be in the best interest	or the public.
I am a resident of t	he State of	Driver's License No.	- But
		Driver's License No.	State
483.245.1	When a person becomes a resid 483 of the NRS he must, within prerequisite to driving any motor	30 days, obtain a Nevada	a driver's license as a
4	Signatures must be original. Pho	tocopies are not accept	able.
Signature of Applic	cant	Date	B
State of Nevada, C	County of		
Subscribed and sw	orn before me this day of		
orning a gran			- 77
Notary Public or A	uthorized Nevada DMV Representa	itive	(Notary Seal)
and the second of			
OBL264 (09/2021)			

SECTION 7 - GLOSSARY/INDEX

Glossary

Beneficiary: the person for whose benefit the trustee holds the trust property.

Dealer or Off-highway vehicle dealer (NRS 490.061): any person who:

- For compensation, money or other thing of value sells, exchanges, buys, offers or displays for sale, negotiates or attempts to negotiate a sale or exchange of an interest in an off-highway vehicle;
- Represents that he or she has the ability to sell, exchange, buy or negotiate the sale or exchange of an interest in an off-highway vehicle under this chapter or in any other state or territory of the United States;
- Receives or expects to receive a commission, money, brokerage fee, profit or any other thing of value from the seller or purchaser of an off-highway vehicle; or
- Is engaged wholly or in part in the business of selling off-highway vehicles or buying or taking in trade off-highway vehicles for the purpose of resale, selling or offering for sale or consignment to be sold or otherwise dealing in off-highway vehicles, whether or not he or she owns the off-highway vehicles.

Department (NAC 490.040): the Nevada Department of Motor Vehicles.

Distributor (NAC 490.042): a person, other than a manufacturer, who is engaged in the business of selling new off-highway vehicles to off-highway vehicle dealers.

Electronic Lien Title (ELT): a title that is processed and an electronic file is sent to the lienholder as notification in place of a printed title.

Lease (NRS 490.064): a contract by which the lienholder or owner of an off-highway vehicle transfers to another person, for compensation, the right to use such off-highway vehicle.

Lienholder (NAC 490.047): a person who holds a security interest in an off-highway vehicle and whose name appears on the certificate of title.

Long-term lessor (NRS 490.064): a person who has leased an off-highway vehicle to another person for a fixed period of more than 31 days.

Manufacturer (NRS 490.045): every person engaged in the business of manufacturing off-highway vehicles.

Off-highway vehicle (NRS 490.060): a motor vehicle that is designed primarily for off-highway and all-terrain use. The term includes, but is not limited to:

- An all-terrain vehicle;
- An all-terrain motorcycle;
- A dune buggy;
- A snowmobile; and
- Any motor vehicle used on public lands for the purpose of recreation.

Owner (NAC 490.051): a person who holds the legal title of an off-highway vehicle and whose name appears on the certificate of title, and any lienholder whose name appears on the certificate of title. If an off-highway vehicle is the subject of an agreement for the conditional sale or lease thereof with or without the right of purchase upon performance of the conditions stated in the agreement and with an immediate right of possession vested in the conditional vendee or lessee, or if a mortgagor of an off-highway vehicle is entitled to possession, then the conditional vendee or lessee or mortgagor shall be deemed the owner for the purposes of this chapter.

Settlor (NRS 132.310): the person who creates a trust, however described in the trust instrument.

Short-term lessee (NRS 490.064): a person who has leased an off-highway vehicle from another person for a period of 31 days or less, or by the day, or by the trip.

Short-term lessor (NRS 490.064): a person who has leased an off-highway vehicle to another person for a period of 31 days or less, or by the day, or by the trip.

Terms of the Trust: the duties and powers of the trustee and the rights of the beneficiary or beneficiaries intended by the settlor at the time the trust was created.

Trust Property: the property being held in trust.

Trustee (NRS 132.355): includes an original, additional or successor trustee, whether or not appointed or confirmed by a court.

Index

Α

Affidavit for Transfer for Estates Under \$25,000, 77

Application for Business License, 112

Application for Duplicate Certificate of Title, 30

Application for Duplicate Registration Decal, 64

Application for OHV Registration Decal, 48

Application for Registration (Homemade OHV), 61

Application for Registration (Purchased from Nevada Dealer After July 1, 2012), 52

Application for Registration (Purchased Out of State Dealer After July 1, 2012), 58

Application for Registration (Purchased Prior to July 1, 2012), 49

Application for Registration (Purchased Private Party After July 1, 2012), 55

Application for Registration Renewal, 67

Authorizing an Employee to Conduct Business, 143

В

Bill of Sale, 72

Bond Requirements, 125

Business Being Contacted by the Department, 109

Business Information, 109

Business Licensing Requirements, 113

Business Registration Information, 106

Business Structure, 111

Business Name Information, 109

C

Certificate of Employment, 148

Certificate of Title, 11

Change of Address Notification, 97

Change of Business Address, 137

Change of Business Principal Information, 13

D

Dealer Franchise Certification, 124

Dealer's Report of Sale, 41

Deposit in Lieu of Bond, 126

Duplicate Certificate of Title, 30

Duplicate Vehicle Registration Decal, 64

Ε

Erasure Affidavit, 28

F

Fees for Business, 146

Fingerprint Background Waiver, 122

G

General Guidelines, 1

Going Out of Business, 139

ı

Importance of Accuracy, 2

L

Lease Assumptions, 70

Lease Terminations, 70

Licensing of an Additional Business Location, 136

Lien Release/Satisfaction of Lien, 75

Lost Title Affidavit, 34

M

Manufacturer's Certificate of Origin, 6

Movement Permits and Dealer Placards, 100

N

Nevada Certificate of Title, 11

Notaries Public, 3

0

Occupational and Business Licensing, 107

Occupational License (Salesman) Disclaimer, 149

Occupational License Sample, 147

Occupational Salesperson Licensing, 145

Off-Highway Vehicle History, 106

One and the Same Affidavit, 80

Ρ

Personal History Questionnaire, 119

Place of Business, 110

Power of Attorney, 87

R

Recording a Lien, 102

Registration Decal Fees, 100

Release of Deposit in Lieu of Bond, 126

Renewal of Business License, 138

Report of Sale Extension, 141

Repossession Affidavit, 82

Requirements for Existing Salesperson, 114

Requirements for New Salesperson, 114

S

Sample Business License, 130

Salesperson Licensing, 145

Selling Governmental Agency Vehicles, 71

Sign Containing Legible Name of Business, 110

Surety Bonds, 125

Т

Temporary Business Location License, 131

Temporary Business Location Sample, 135

Title Fees, 39

Title Information, 106

Transfer on Death, 90

Transmittals to the Department, 3

Trusts, 85

V

Vehicle History, 106

Vehicle Identification Number/Product Identification Number Information, 2

Vehicle Inspection Certificate, 3